



our vision our mission

We believe healthcare is first and foremost about quality of life. Medical treatments are more than just procedures, they restore health, comfort, confidence and happiness and improves life of millions of patients every year. Our vision is to pave the way of a more human-centered healthcare industry based on proactive lifetime care.

To remain at the top of their game and focus on what matters most, healthcare professionals trust integrated solutions that empower them and improve their practices on a daily basis. We provide comprehensive, intuitive workflow solutions that put technology at the service of people and help healthcare professionals restore patients'health effectively, efficiently, and economically.





About Prophylaxis workflow

This combination of solutions helps dentists easily prevent and diagnose potential dental problems such as periodontal disease and tooth decay. It also allows to perform safe and minimally invasive procedures, providing best care and comfort for patients.





Diagnosis

To ensure a reliable diagnosis, I need to get a quick and clear view of initial signs of caries, periodontal disease, and other conditions.



C50 intraoral camera is the perfect companion for non-invasive and reliable caries detection, thanks to its fluorescent technology.



Treatment

I wish to carry out fast and accurate treatment, while reducing hand fatigue.





Newtron® P5XS B.LED and Bliss™ is the perfect combo to preserve tissues with efficacy and precision.

Less force is needed for more comfort.



Air polishing

It is important for me to control the progression of the disease, without neglecting the comfort of my patient.





With Air-N-Go® easy, provide a gentle and effective treatment that limits bleeding.

Stains and bacterial plaque are removed even in hard-to-reach areas.



Follow-up

In order to educate my patients for better treatment acceptance, I need to highlight the results of my dental care.



C50 provides a reliable and immediate check of the clinical condition.

The images can be shown to the patient and saved to his file.



Protection

I need to ensure optimal clinical protection for my patients and limit the risk of cross-contamination.



riskontrol

Riskontrol® disposable tips are your must-have solution to perform dental care in a safe and clean place.

It assures protection, comfort and safety in every daily clinical procedures.



About Implantology workflow

ACTEON®'s implantology workflow leverages its expertise in different areas of the dental care pathway to help parctitioners address some of the challenges associated with implantology to facilitate treatment, reduce treatment costs, increase surgical success, reduce chair time and improve the patient experience.





Image Acquisition

I need to have access the high quality images to ensure my diagnonsis is accurate

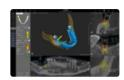


X-MIND® prime makes your image acquisition and diagnosis as easy as possible. High definition imaging combined with exceptional ease of use and ergonomics make it a powerful asset to any dental practice.



Diagnosis

To succeed in my implant procedures, I need tools to properly assess my patient's morphology and perform effective surgical treatment planning





AIS 5 is a versatile software that includes many options to facilitate your procedures, such as bone density assessment, virtual planning tools and surgical guided design.



Treatment

I need to make my treatment as efficient and minimally invasive and as possible for my patients





With Piezotome® Cube, you perform extractions at the same speed as rotary instruments with more safety and less trauma. You can ensure better socket preservation and minimize the need of bone grafting*.



Follow-up

I need to be able to properly monitor my procesures while minimizing radiation exposure to my patients

x-mind unity

sopix plug-in

I can provide the most complete follow-up at the lowest dose to my patients thanks to my X-MIND® unity with Sopix® Plug-in and the ACE technology.

Digital Prosthesis Workflow 8 Digital Prosthesis Workflow



About Prosthesis workflow

ACTEON® digital prosthesis workflow allows practitioners to create effectively both functional and aesthetic smile, and to ensure patients' satisfaction. When it comes to complete prosthetic procedures, our top-of-the-range and innovative products help dentists to perform precise and predictable procedures while delivering the best patients' treatment experience.





Diagnosis

I need to have access to the high quality images to ensure a reliable diagnosis.



X-MIND® prime makes your diagnosis as easy as possible. High definition imaging combined with exceptional ease of use and ergonomics make it a powerful asset to any dental practice.



Preparation

I need to preserve theeth for a maximal efficiency and an optimal comfort for my patient.





Benefit from Newtron® device ultrasonics technology to achieve precise and effective treatments. Our Perfect Margin™ tips are designed to vibrate efficiently, ensuring maximum and continous performance for patients' satisfaction.

I need to make my preparation as efficient and minimally invasive as possible for my patients



expasyl exact

Achieve painless and effective preparation and facilitate access to the preparation limits with Expasyl™ Exact to guarantee the most natural looking and performing prosthesis.



Follow-up

I need to highlight the results of my dental care.



The C50 with AIS give patients a clear view of their condition, enabling them to understand the diagnosis and treatment proposals of their dental professional.



Protection

I need to ensure optimal clinical protection for my patients and limit the risk of cross-contamination.



riskontrol

Riskontrol® disposable tips are your must-have solution to perform dental care in a safe and clean place.

It assures protection, comfort and safety in every daily clinical

It assures protection, comfort and safety in every daily clinical procedures.



CONTENTS

ACTEON® Imaging	12
ACTEON® Equipment	72
ACTEON® Manual instrumentation	154
ACTEON® Pharma & Specialty consumables	254
ACTEON® OEM	312
ACTEON® Info	346



ACTEON® IMAGING

EXTRAORAL RADIOLOGY	14
INTRAORAL RADIOLOGY	32
INTRAORAL CAMERAS	55

EXTRAORAL RADIOLOGY

X-MIND® Prime 2	1
X-MIND® Trium True Low Dose	2
AIS	3



X-MIND® prime X-MIND® prime Extraoral radiology Extraoral radiology 16 17

Easy is the new smart!

- **P** Easy 2D diagnosis
- Fasy patient positioning
- **F** Easy user interface
- **P** Easy installation
- **P** Easy to use





RELY ON A COMPLETE SET OF PANORAMIC EXAMS

X-MIND® prime offers a full set of panoramic exams for both adult and child, tailored to meet all your clinical applications:

- Panoramic
- Examination of the temporomandibular joints
- Examination of the maxillary sinuses
- Half-panoramic

- Improved orthogonal panoramic
- Detailed frontal dentition
- Low-dose panoramic
- Bite-wing





POSITION EASILY AND EFFICIENTLY YOUR PATIENT

Natural face-to-face positioning supported by alignment lasers for correct patient positioning.

X-MIND® prime is based on a fix & lift principle. Whether sitting or standing, the elescopic columns can be directly adjusted using the control panel.

Its open space configuration suite almost all types of patients and is easily accessible for wheelchair users, thanks to its zero footprint design.



SIMPLE CONTROL PANEL

The simplified control panel, smartly located below the chin support, provides a streamlined and precise patient positioning

Benefit from an error-free patient positioning thanks to the automated chin rest support recognition



THE BRAND VERSION WITH **CEPHALOMETRIC ARM**

Easy, reliable and safe mobile sensor handling

CEPHALOMETRIC RADIOGRAPHY

With the ACTEON® X-MIND® prime CEPH, you can extend the fields of application of the device to orthodontic analysis, improving diangnosis and treatment planning.

2 AVAILABLE CONFIGURATIONS:

- X-MIND® prime PAN CEPH
- X-MIND® prime PAN 3D CEPH

X-MIND® prime Extraoral radiology 18

X-MIND® prime Pan 2D



Class IIb medical devices (IMQ) - CE0051 Manufacturer: de Götzen ACTEON® Group - Italy

Orthopantomograph (OPG), 110V–240V, with one CMOS Pan 2D sensor for panoramic imaging.

- 24 adult and child panoramic programs
- Innovative wall-mounted system
- Face-to-face positioning
- · Lightest unit on the market
- Installation under an hour by one single technician

ACTEON® Imaging Suite (AIS) streamlines any clinical workflow from patient data management to images acquisition. AIS 2DApp with its clean Imaging interface simplifies the diagnostic phase and allows a better communication with the patient with its portable viewer and dedicated image filters. All Acteon imaging devices can be integrated in the same AIS environment. Installation and user e-manuals, 2 years standard warranty. Not included: light.





2D Wall-mounted version 110–240V W1200001

X-MIND® prime Extraoral radiology 19

X-MIND® prime Pan 2D CEPH



Class IIb medical devices (IMQ) - CE0051 Manufacturer: de Götzen ACTEON® Group - Italy Orthopantomograph (OPG), 110-240V with single mobile CMOS sensor for panoramic and cephalometric imaging.

Lightweight and compact installation 39 adult and child acquisition programs Accurate and reliable patient positioning Fast and easy installation

ACTEON® Imaging Suite (AIS) streamlines any clinical workflow from patient data management to images acquisition. AIS 2DApp with its clean interface simplifies the diagnostic phase and allows a better communication with the patient with its portable viewer and dedicated image filters. All Acteon imaging devices can be integrated in the same AIS environment. Installation and user e-manuals, 2 years standard warranty. Not included: light.



2D version 110-240V W1200009

2D version Double sensor 110-240V W120009.DS

X-MIND® prime Extraoral radiology 20 X-MIND® prime Extraoral radiology 21

X-MIND® prime Pan 3D



Class IIb medical devices (IMQ) - CE0051 Manufacturer: de Götzen ACTEON® Group - Italy

Orthopantomograph (OPG), 110V–240V, with one CMOS PAN/3D flat panel detector.

- 54 adult and child 2D and 3D programs
- Delivered with AIS 3D app and powerful treatment planning tools
- 4 FOV: 50x50, 85x50, 85x93 and 120x100* mm
- Innovative wall-mounted system
- Face-to-face positioning
- · Lightest unit on the market
- Installation under an hour by one single technician

ACTEON® Imaging Suite (AIS) Software, for visualization and analysis of 2D and 3D acquisitions and treatment planning. AIS 3DAPP PRO included. Compatible with all 2D and 3D imaging products of the group.Installation and user e-manuals, 2 years standard warranty.Not included: Light.





3D Wall-mounted version 110-240V + WS + Monitor

W1200005

X-MIND® prime Pan 3D CEPH



Class IIb medical devices (IMQ) - CE0051 Manufacturer: de Götzen ACTEON® Group - Italy

Orthopantomograph (OPG), 110-240V equipped with a CMOS PAN/3D flat panel detector and a CMOS 2D CEPH sensor.

69 adult and child 2D PAN/CEPH and 3D programs Delivered with AIS 3D app and powerful treatment planning tools

4 FOV: 50x50, 85x50, 85x93 and 120x100* mm Accurate and reliable patient positioning Fast and easy installation Software preinstalled.

ACTEON® Imaging Suite (AIS) Software, for visualization and analysis of 2D and 3D acquisitions and treatment planning. AIS 3DAPP PRO included. Compatible with all 2D and 3D imaging products of the group. Installation and user e-manuals, 2 years standard warranty. Not included: Light.





3D version 110-240V + WS + Monitor

W1200010

* Optional * Optional

Spare parts



Self-standing base kit (including column) W1200100

Column (not compatible with self-standing base) W1200101

XMP CEPH FLOOR INSTALLATION KIT	W1200121
XMP 2D PC Windows 10, 64 bits. Nvidia Graphic card. no included: network card, monitor, AIS 3D App	4695489200
XMP 3D WORKSTATION Windows 10, 64 bits. Nvidia Graphic card, 1 Gbit Ethernet Network card. AIS 3D APP. not included: monitor	6604900100
22" MONITOR DELL P2219H 22" monitor	4695454900
Ethernet board dual port	4695488300
Chin rests maxillary sinus	6604011605
Full 2D and 3D panoramic chin rest	6604012000
Chin rest for edentulous	5407098100
TMJ support	6604011800
Temple bar left 2D, 3D & CEPH	6101010212
Temple bar right 2D, 3D & CEPH	6101010112
Pan centering bites x50	6607090100
Disposable bite protective sleeves x100	6107110700
Double ceph sensor upgrade kit	W1205009.DS
XMP Extended view 12x10	W1200107



X-MIND® trium Extraoral radiology X-MIND® trium Extraoral radiology 25

x-mind trium

true low dose



- **7** 3D Mapping of bone density
- **9** 4 FOV: From 4x4 to 11x9
- **V** Up to 50% Dose reduction*
- 75 µm High-resolution image

FOCUS ON THE REGION OF INTEREST

X-MIND® trium offers you a broad selection of field of view letting you focus on the region of interest for the target diagnosis and reducing the patient's exposure to X-rays:





x-mind trium

DOSE REDUCTION WITHOUT COMPROMISES IN IMAGE QUALITY

Up to 50 %* dose reduction with TRUE LOW DOSE CBCT

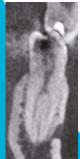
rue low dose helps to reduce the X-ray dose while preserving a high image quality. The unique True Low Dose solution is possible thanks to:

IMAGE ENHANCING ALGORITHM

With the new powerful algorithm, you can now decrease the X-ray settings (up to 50%) with peace of mind. Our Low Dose functionality on the 3D radiographic scan will reveal the same anatomical structures of the X-MIND® trium exam performed with the



STANDARD



CLASSIC

DOSE



TRUE LOW

SMART SLIDE MOVEMENT

X-MIND® trium sensor cassette is sliding closer to the child's head during the exam. This allows to reduce the X-ray dose settings while keeping the exact same image quality as before.

BEFORE SLIDE MOVEMENT



AFTER SLIDE MOVEMENT



AN OUTSTANDING IMAGE QUALITY

The quality of the diagnosis and endodontic treatments improves significantly with the 75 µm resolution of X-MIND® trium.

X-MIND® trium Extraoral radiology 26 X-MIND® trium Extraoral radiology 27

X-MIND® trium TLD Pan 3D



Class IIb medical devices (IMQ) - CE0051
Manufacturer: de Götzen ACTEON® Group - Italy

OrthoPanTomograph (OPG), 115-220V, with Flat Panel Detector for CBCT and panoramic imaging.

- Child-dedicated Panoramic and CBCT programs
- Low dose CBCT programs
- Improved Orthogonality
- TMJ section
- · Maxillary Sinus exam
- CBCT FOV Ø40x40, Ø60x60, Ø80x90, Ø110x90

Software preinstalled on the provided workstation and monitor.

ACTEON® Imaging Suite (AIS) Software, for visualisation and analysis of 2D and 3D acquisitions and treatment planning. Includes five licenses for 3D app PRO, the 3D viewer and implant planning application.

Compatible with all 2D and 3D imaging products of the group. Installation and user e-manuals, 2 years standard warranty. Not included: Light.

* The control panel can be placed on the right during installation according to the practitioner's needs





Control panel on the left* W0920010

X-MIND® trium TLD Pan 3D CEPH



Class IIb medical devices (IMQ) - CE0051 Manufacturer: de Götzen ACTEON® Group - Italy OrthoPanTomograph (OPG), 115-220V, with one CMOS 2D sensor for cephalometry and a flat Panel Detector for CBCT and panoramic imaging.

- Child-dedicated Panoramic and CBCT programs
- Low dose CBCT programs
- Improved Orthogonality
- TMJ section
- Maxillary Sinus exam
- · Cephalometric exams
- CBCT FOV Ø40x40, Ø60x60, Ø80x90, Ø110x90

Software preinstalled on the provided workstation and monitor.

ACTEON® Imaging Suite (AIS) Software, for visualisation and analysis of 2D and 3D acquisitions and treatment planning. Includes five licenses for 3D app PRO, the 3D viewer and implant planning application.

Compatible with all 2D and 3D imaging products of the group.

Installation and user e-manuals, 2 years standard warranty.

Not included: Light.

* The control panel can be placed on the right during installation according to the practitioner's needs





CEPH right, control panel on the left*	W0920012
CEPH left, control panel on the left*	W0920233

Warranty extensions

Warranty extension for 1 additional year	W0900028
Warranty extension for 2 additional years	W0900029
Warranty extension for 3 additional years	W0900030

Warranty extensions

Warranty extension for 1 additional year	W0900031
Warranty extension for 2 additional years	W0900032
Warranty extension for 3 additional years	W0900033

Accessories & spare parts

Pan 2D sensor for OrthoPanTomograph (OPG) (to add a second 2D sensor or for replacement)	W0900036
Ceph 2D sensor for OrthoPanTomograph (OPG) and cephalometry (for replacement)	W0900037
CBCT PLAN sensor for 3D imaging (for replacement)	W0900038
PC Client (no monitor) not included: network card, Monitor, AIS 3D App	W0900040
PC workstation 3D (no monitor) Windows 10, Nvidia graphic card, 1 Gbit Ethernet Network card. not included: monitor	W0900042
PC Workstation 2D Windows 10, monitor network card	W0900246
Upgrade kit for dell 3620 WORKSTATION 1Tb SSD Hard drive - 16Gb RAM - P620 Nividia GPU (display card)	W0900277
27" Monitor Lenovo P27H-10 27" monitor	W0900141
Remote trigger & 15m cable	W0900091
Ears protections X-MIND® trium (280 pcs) only for arms Ceph	W0900110
Chin rests, bite block,TMJ X-MIND® trium	W0900080
Temple bars left/right X-MIND® trium	W0900071
Sliding bite blocks X-MIND® trium (10 pcs)	W0900142
Bite protections X-MIND® trium (500 pcs)	W0900113



X-MIND® TRIUM Self Standing Base

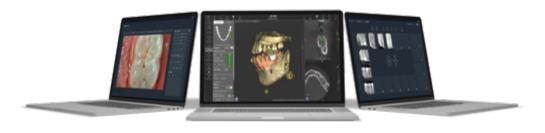
W0900236



AIS 3D APPS Extraoral radiology 3







ACTEON® Imaging Suite

ACTEON® Imaging Suite W0900046

AIS 3D App 5.0

AIS 3D APP 5.0 Pro	W1000024
AIS 3D APP 5.0 Design 1 year license, for the first year	W1000025
AIS 3D APP 5.0 Design 1 year license, starting the second year	W1000026


ACTEON® Imaging Suite - DICOM Licence

Licence AIS DICOM package W0900153



INTRAORAL RADIOLOGY

X-MIND® Unity	34
X-MIND® DC	38
PSPIX®2	44
SOPIX® Plug-in / SOPIX®2 Plug-in	50
SOPIX® / SOPIX®2	54
U-SENSE HD / U-SENSE	56











- **0.4** mm focal spot
- Configurable radiological settings (time, mA, kV)
- Ace Reducing patient dose
- Dosage display
- Top and bottom mounting

X-MIND® unity is pre-wired for the integration of the SOPIX® Plug-in / SOPIX®2 Plug-in digital sensor.

X-MIND® unity is Delivered with a long cone in standard version.

X-MIND® unity - Mobile



Package including mobile support and X-MIND® unity for mobile support

X-MIND® unity	W0800127
obile support:	
ong cone	W0800085
nort cone	W0800091
ong square cone	W0800128
nort square cone	W0800129
	obile support: ong cone nort cone ong square cone hort square cone

X-MIND[®] unity - Top mounting

X-MIND® unity

Short cone - extensor 0.40m	W0800000
Short cone - extensor 0.80m	W0800001
Short cone - extensor 1.10m	W0800002
Long cone - extensor 0.40m	W0800003
Long cone - extensor 0.80m	W0800004
Long cone - extensor 1.10m	W0800005
Short square cone - extensor 0.40m	W0800102
Short square cone - extensor 0.80m	W0800103
Short square cone - extensor 1.10m	W0800104
Long square cone - extensor 0.40m	W0800006
Long square cone - extensor 0.80m	W0800007
Long square cone - extensor 1.10m	W0800008

Intraoral radiology

35

X-MIND® unity - Bottom mounting

Short cone - extensor 0.40m	W0800009
Short cone - extensor 0.80m	W0800010
Short cone - extensor 1.10m	W0800011
Long cone - extensor 0.40m	W0800012
Long cone - extensor 0.80m	W0800013
Long cone - extensor 1.10m	W0800014
Short square cone - extensor 0.40m	W0800105
Short square cone - extensor 0.80m	W0800106
Short square cone - extensor 1.10m	W0800107
Long square cone - extensor 0.40m	W0800015
Long square cone - extensor 0.80m	W0800016
Long square cone - extensor 1.10m	W0800017

X-MIND® unity Intraoral radiology 36 X-MIN

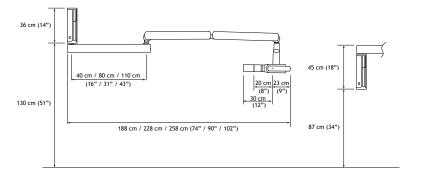
Accessories & spare parts

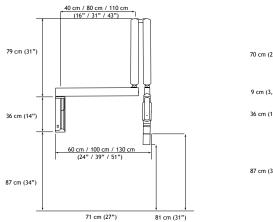
	X-MIND® unity short cone	W0800018
	X-MIND® unity long cone	W0800019
	X-MIND® unity short square cone	W0800137
	X-MIND® unity long square cone	W0800020
ASC.	X-MIND [®] unity tubehead	W0800022
	X-MIND® unity timer	W0800023
	IRIX 70 wall plate for X-MIND® unity installation	W0800100

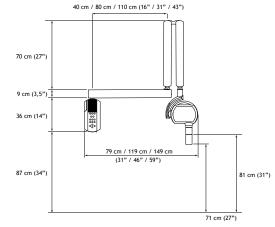
X-MIND® unity Intraoral radiology 37

Spare parts

Extensor 0.40m X-MIND® unity top mounting	W0800009
Extensor 0.80m X-MIND® unity top mounting	W0800010
Extensor 1.10m X-MIND® unity top mounting	W0800011
Extensor 0.40m X-MIND® unity bottom mounting	W0800012
Extensor 0.80m X-MIND® unity bottom mounting	W0800013
Extensor 1.10m X-MIND® unity bottom mounting	W0800014
Extensor pantograph X-MIND® unity	W0800105







39



- Long lasting high performance
- Fasy-to-use
- Flexible installation alternatives for more practice
- Different cones to improve your experience in all your clinical needs

Delivered with a generator 70KV, a pantograph, an extensor and a timer.





X-MIND® DC - Mobile



Mobile support - Long cone	5.92.23133
Mobile support - Square cone	5.92.23163

X-MIND® DC - Top mounting

Long cone - extensor 0.40m (max. distance 143cm)	5.92.23137
Long cone - extensor 0.80m (max. distance 184cm)	5.92.23138
Long cone - extensor 1.10m (max. distance 212cm)	5.92.23139
Square cone - extensor 0.40m (max. distance 143cm)	5.92.23167
Square cone - extensor 0.80m (max. distance 184cm)	5.92.23168
Square cone - extensor 1.10m (max. distance 212cm)	5.92.23169

X-MIND® DC - Bottom mounting

Long cone - extensor 0.40m (max. distance 143cm)	5.92.23130
Long cone - extensor 0.80m (max. distance 184cm)	5.92.23131
Long cone - extensor 1.10m (max. distance 212cm)	5.92.23132
Square cone - extensor 0.40m (max. distance 143cm)	5.92.23160
Square cone - extensor 0.80m (max. distance 184cm)	5.92.23161
Square cone - extensor 1.10m (max. distance 212cm)	5.92.23162

X-MIND® DC - Unit

Long cone - mounting extensor 0.40m	5.92.23135
-------------------------------------	------------

X-MIND® DC - Ceiling

Long cone - ceiling mounting extensor 0.40m	5.92.23136
---	------------

(standard Faro column Ø60cm) Ceiling fasteners not included

X-MIND® DC Intraoral radiology 40

Spare parts

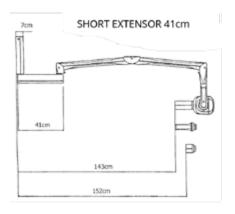


X-MIND® DC Intraoral radiology 41

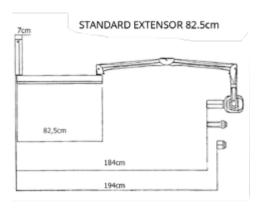
Spare parts

	X-MIND® AC pantograph	29700813.C
	X-MIND [®] DC pantograph	29701006.C
	X-MIND® AC/DC 0.40m extensor bottom mounting	29700380.C
	X-MIND® AC/DC 0.80m extensor bottom mounting	29700378.C
	X-MIND® AC/DC 1.10m extensor bottom mounting	29700379.C
	X-MIND® AC/DC 0.80m extensor with pantograph and wall plate	5.30.00131
	X-MIND® AC/DC 1.10m extensor with pantograph and wall plate	5.30.00132
1	X-MIND® AC/DC 0.40m extensor top mounting	29700620.C
	X-MIND® AC/DC 0.80m extensor top mounting	29700621.C
	X-MIND® AC/DC 1.10m extensor top mounting	29700622.C
X-MIND® AC/DC 0.40m external column unit	ensor	29700381.C
X-MIND® AC/DC 0.40m extended ceiling mounting	ensor	29700382.C
- Commercial Commercia	X-MIND® AC/DC wall plate bottom mounting	29700384.C
Ances	X-MIND® AC/DC wall plate top mounting	29700385.C

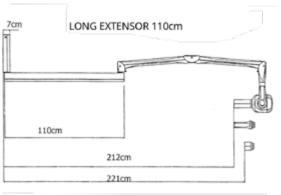
Mounting



BRACKET 0.41m



BRACKET 0.825m



BRACKET 1.10m





By your side, to care for everyone

- A striking contrast for an accurate diagnosis
- The most compact PSP scanner on the market
- Touchscreen for intuitive indications
- Elegant design fits within your dental office
- Various sizes for more adaptability







PSPIX®2 - Digital imaging plate system

S_702_0013

with 4 imaging plates (2x size 1, 2x size 2), 200 bags & covers for imaging plate (100x size 1, 100x size 2), an imaging plate storage box, 1 stylus for touchscreen, 10 samples of Soprowipes, 1 power supply 100-240 VAC, 1 Ethernet cable, SOPRO Imaging software and its licence.

Class I medical device - CE - Manufacturer: Sopro ACTEON® Group - France

WINDOWS®	MINIMUM CONFIGURATION REQUIRED
Operating system	Windows® 10 PRO 64bits
Processor	Quadcore 2.6GHz
RAM	8GB
Hard disk	300GB (SSD)
USB port	2 USB2.0 Hi-Speed ports
Graphic card	OPEN GL 2.1 or better alternatively DirectX 9 or 11 Graphics device
USB Chipset	Intel® or NEC® / RENESAS®
Screen resolution	1600x1024
Ethernet board	100Mbps - 1Gbps
MAC®	MINIMUM CONFIGURATION REQUIRED
Computer	MacBook® Pro 13" or iMac® 21.5"
Operating system	macOS Ventura
Processor	Intel® Core i5 or from Apple M1
RAM	8GB
Ethernet board	1Gbps

Accessories

Standard imaging plate

	PSPIX ^{®2}	PSPIX [®] 1 st generation	
	Set of 2	Set of 6	
Size 0 (22 x 35mm)	990215	S_700178	
Size 1 (24 x 40mm)	990216	S_700179	
Size 2 (31 x 41mm)	990217	S_700180	
Size 3 (27 x 54mm)	990218	S_700181	

PSPIX® imaging plate - Class IIa Medical devices (GMED) - CE0459 - Manufacturer: Sopro ACTEON® Group - France PSPIX® imaging plate - Class IIa Medical devices (Eurofins) - CE0537 - Manufacturer: Soredex - Distributor: Sopro ACTEON® Group

IDOT[™] imaging plate

Numbered plate for better identification. Only for PSPIX® 1st generation

	PSPIX® 1st generation	
	Set of 6	
Size 0 (22 x 35mm)	S_700182	
Size 1 (24 x 40mm)	S_700183	
Size 2 (31 x 41mm)	S_700184	
Size 3 (27 x 54mm)	S_700185	

Accessories

Protective bag for imaging plate

	PSPIX ^{©2} & PSPIX [®] 1 st generation	
	Set of 250	
Size 0		700342L
Size 1		700343L
Size 2		700344L
Size 3		700345L

Bag & cover for imaging plate

with integrated cardboard envelop

	PSPIX ^{©2}	PSPIX [®] 1st generation
	Set of 300	Set of 250
Size 0	700546	700338L
Size 1	700547	700339L
Size 2	700548	700340L
Size 3	700549	700341L

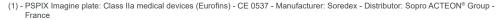
Accessories

C C C C C C C C C C C C C C C C C C C	Bag & cover for imaging plate start up kit (set of 100 pieces of size 1 and 100 pieces of size 2)	700550
	Imaging plate storage box (without imaging plates)	990219
	Stylus for PSPIX ^{®2} touchscreen	005132
A. OCCOGO?	Cleaning plate for PSPIX ^{®2}	990243
	Unit Cover for PSPIX ^{®2}	990247
Andrew Paping Av	Autoclavable removable parts for PSPIX ^{®2} with 1 removable autoclavable receptacle and 1 autoclavable insertion guide for imaging plates	990241
	Size 4 kit for PSPIX ^{®2} with 1 positoning holder (size 4), 3 imaging plates (size 3) and 100 Hygiene Bag (size 4)	990252
Aacteon 35	Plastic holder size 4	990251
	Imaging plates size 3 (Set of 3)	990248
	Protective bag size 4 (Set of 100)	700644

PSPIX^{®2} Intraoral radiology 4

Accessories





- (2) Class I medical devices CE Manufacturer: Sopro ACTEON® Group France
- (3) Class I medical device CE Manufacturer: KerrHawe SA Distributor: Sopro ACTEON® Group France
- (4) Class IIb Medical device (IMQ) CE0051 Manufacturer: de Gotzen ACTEON® Group Italy





sopix sopix 2 plug-in plug-in



Smart sensor, for effortless performance



50

SMART DOSE

The ACE® technology protects both the image and your patient from unnecessary exposure.



SMART TECHNOLOGY

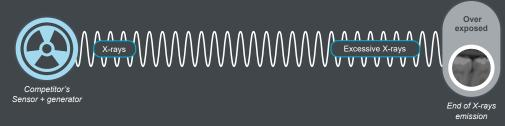
Our latest generation of digital sensors provide a sharp X-ray image for an easy reading of the different dental tissues.

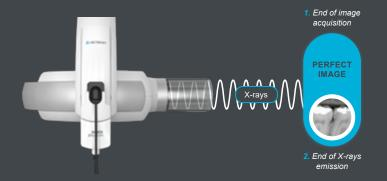


SMART FLOW

Our mobile sensors adapt to all clinical cases, all morphologies and all software, to provide you and your patients greater comfort.









Our exclusive ACE® technology protects both your patients and your images from overexposure.

52









SOPIX® PLUG-IN size 1 with SOPIX® Plug-in dock

S_K60_1000

SOPIX® PLUG-IN size 2 with SOPIX® Plug-in dock

S K60 1001

CMOS sensor with optic fiber of 1.5 million of pixels (size 1) or 2.21 millions of pixels (size 2), theorical resolution of 25pl/mm, actual resolution > 18pl/mm, 0.70m cable. Includes ACE technology (Automatic Control Exposure).

Intraoral radiology

Size 1

25x39mm

Size 2

31x42mm

with a sensor holder, 10 sensor sheaths, the ACTEON® Imaging Suite (AIS) software.

The sensor can be used with Sopix® Plug-in dock.

Class IIa Medical devices (GMED) - CE0459 - Manufacturer: Sopro ACTEON® Group- France

SOPIX®2 PLUG-IN size 1 with SOPIX® Plug-in dock

S_K60_1002

SOPIX®2 PLUG-IN size 2 with SOPIX® Plug-in dock

S K60 1003

CMOS sensor with optic fiber of 1.5 million of pixels (size 1) or 2.21 millions of pixels (size 2), theorical resolution of 25pl/mm, actual resolution > 12pl/mm, 0.70m cable. Includes ACE technology (Automatic Control Exposure).

with a sensor holder, 10 sensor sheaths, the ACTEON® Imaging Suite (AIS) software.

The sensor can be used with Sopix® Plug-in dock.

Class IIa Medical devices (GMED) - CE0459 - Manufacturer: Sopro ACTEON® Group- France

TECHNICAL SPECIFICATIONS - WINDOWS®

WINDOWS®	MINIMUM CONFIGURATION REQUIRED
Operating	Windows® 10 PRO 64bits
Processor	Intel® core i5 - 2 Cores 4 thread
RAM	8GB
Hard disk	250GB (SSD)
USB port	2 USB2.0 Hi-Speed ports
Graphic card	OPEN GL 2.1 or DirectX 9 or 11 Graphics device
USB Chipset	Intel® or NEC® / RENESAS®
Screen resolution	1600x1024

TECHNICAL SPECIFICATIONS - MAC®

MAC®	MINIMUM CONFIGURATION REQUIRED
Computer	MacBook [®] Pro 13" or iMac [®] 21.5"
Operating system	macOS Ventura
Processor	Intel® Core i5 or from Apple M1
RAM	8GB

SOPIX® - SOP

sopix sopix 2

Smart sensor, for effortless performance

- Stricking contrast thanks to FIBER2PIXEL® technology
- High Quality images
- No more overexposed images with ACE technology
- Rounded edges and corners for better comfort







SOPIX^{®2}



CMOS sensor with optic fiber of 1.5 million of pixels (size 1) or 2.21 millions of pixels (size 2), theorical resolution of 25pl/mm, actual resolution > 18pl/mm, 3.70m cable. Includes ACE technology (Automatic Control Exposure).

with a sensor holder, 10 sensor sheaths, the ACTEON® Imaging Suite (AIS) software.

SOPIX®



CMOS sensor with optic fiber of 1.5 million of pixels (size 1) or 2.21 millions of pixels (size 2), theorical resolution of 25pl/mm, actual resolution > 12pl/mm, 3.70m cable. Includes ACE technology (Automatic Control Exposure).

with a sensor holder, 10 sensor sheaths, the ACTEON® Imaging Suite (AIS) software.

Accessories



ACTEON® Imaging Suite(1) (AIS)

990263



USB stick

WINDOWS®	MINIMUM CONFIGURATION REQUIRED
Operating	Windows® 10 PRO 64bits
Processor	Intel® core i5 - 2 Cores 4 thread
RAM	8GB
Hard disk	250GB (SSD)
USB port	2 USB2.0 Hi-Speed ports
Graphic card	OPEN GL 2.1 or DirectX 9 or 11 Graphics device
USB Chipset	Intel® or NEC® / RENESAS®
Screen resolution	1600x1024
MAC [®]	MINIMUM CONFIGURATION REQUIRED
Computer	MacBook® Pro 13" or iMac® 21.5"
Operating system	macOS Ventura
Processor	Intel® Core i5 or from Apple M1
RAM	8GB

U-SENSE - U-SENSE HD Intraoral radiology U-SENSE - U-SENSE HD Intraoral radiology 57

u.sense HD u.sense



- Stricking contrast for better tissue differentiations
- 3 seconds acquisition time
- Direct connection to the computer
- 2 sizes to meet any application needs

• High resolution images 25 lp/mm

U-SENSE HD



CMOS sensor with optic fiber of 1.5 million of pixels (size 1) or 2.21 millions of pixels (size 2), theorical resolution of 25pl/mm, actual resolution > 18pl/mm, 3.0 m USB cable. with a sensor holder, 20 sensor sheaths, the ACTEON® Imaging Suite (AIS) software.

U-SENSE



CMOS sensor with optic fiber of 1.5 million of pixels (size 1) or 2.21 millions of pixels (size 2), theorical resolution of 25pl/mm, actual resolution > 14pl/mm, 3.0 m USB cable. with a sensor holder, 20 sensor sheaths, the ACTEON® Imaging Suite (AIS) software.

*please address to your ACTEON® contact the to check the availability of this product in your country

Accessories

ACTEON® Imaging Suite (AIS) software





ACTEON® Imaging Suite (AIS) USB stick

990263

Class IIb Medical device (IMQ) - CE0051 - Manufacturer: de Gotzen ACTEON® Group - Italy






WINDOWS®	MINIMUM CONFIGURATION REQUIRED
Operating	Windows® 10 PRO 64bits
Processor	Intel® core i5 - 2 Cores 4 thread
RAM	8GB
Hard disk	250GB (SSD)
USB port	2 USB2.0 Hi-Speed ports
Graphic card	OPEN GL 2.1 or DirectX 9 or 11 Graphics device
USB Chipset	Intel® or NEC® / RENESAS®
Screen resolution	1600x1024

INTRAORAL CAMERAS

C50	60
SOPROCARE®	62
SOPRO 617	64
Docking stations	66
Cameras connections	70



C50 Intraoral cameras 60

C50 Daylight

The C50 camera is a powerfull tool for pathology monitoring, post-treatment and follow up.

It is a powerful communication tool, helping patients to understand their condition through clear, striking images.

It has become a must for before and after treatment comparisons, helping to boost productivity by increasing treatment acceptance rates.

Remarkable clinical vision

Full HD resolution

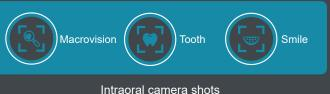
high resolution for superior image quality

Autofocus

a clear, setting-free image for smooth navigation

4 camera shots available

macrovision, single tooth, smile and portrait





Extraoral camera shots

Remarkable operational freedom

Plug & Play: ready to use with pre-installed driver

Customize settings: a wide range of settings to suit your needs

100% compatible: Twain & Dicom

Supplied with Acteon Imaging Suite: all its features are packed into a clean and neat user interface that seamlessly integrates all your imaging devices & your PMS





C50 with Diagnostic-Aid option

The **C50 camera with diagnostic-aid option** is the only camera on the market to cover so many pathologies, featuring 4 integrated vision modes for seamless navigation.

Remarkable clinical vision

Full HD resolution

high resolution for superior image quality

Autofocus

a clear, setting-free image for smooth

4 camera shots

4 cameras in 1

macrovision, single tooth, smile and portra

Remarkable clinical versatility



۵

-

DAYLIGHT MODE

Record of **natural colors** for a better interpretation of tooth shade, pathology identification and patient follow-up



PERIO MODE

Enhancement of dental plaque and gingival inflammation thanks to chromatic amplification



DAYLIGHT+ MODE

High contrasts emphasizing anatomic fissures and details of the dentin structure/depth



CARIO MODE

Caries detection by fluorescence technique by LFDs

C50 with diag aid S_C50_0001

C50 without diag aid S_C50_0002

Class I medical device - CE - Manufacturer: Sopro ACTEON® Group - France

Computer requirements	Specs
CPU	Intel Core i5 4 core 2GHz Gen 8 or greater and Apple M1 or greater
RAM	8GB
USB version	3.0 or greater
USB chipset	Intel or Renesas
Operating system	from Windows [®] 10 PRO 64 bits or macOS Ventura

soprocare

Go beyond the visible

With the push of a button, SOPROCARE® instantly and easily highlights

- Caries
- Plaque
- Calculus
- Gingival inflammation



SELECTIVE CHROMATIC AMPLIFICATION

3 needs, 3 modes





CARIO Mode

- PERIO mode: highlight plaque, calculus, and gingival inflammation.
- CARIO mode: caries are detected as red, surrounding tissue is displayed in black and white.
- DAYLIGHT mode: communicate more effectively with your patient and see details that are not visible with the naked eye.



 $\label{eq:soprocare} \mbox{SOPROCARE}^{\circledcirc} \mbox{ is an unparalleled communication tool in the dental practice!}$





sopro care

Aacteon



SOPROCARE® handpiece

S_950_0008

with four SOPROTIPS, a handpiece holder, ACTEON® Imaging Suite (AIS) software and its licence. Needs to be used with a docking station.

Class I medical device - CE - Manufacturer: Sopro ACTEON® Group - France

Accessories



(1) Mini Dock U USB2 : Built-in docking station with USB2 output.

Class I medical devices - CE - Manufacturer: Sopro ACTEON® Group - France

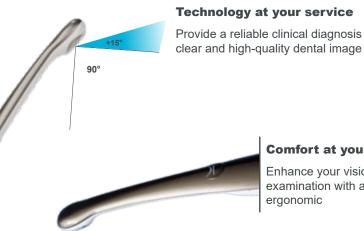
WINDOWS®	MINIMUM CONFIGURATION REQUIRED
Operating	Windows® 10 PRO 64bits
Processor	Intel® core i5 - 2 Cores 4 thread
RAM	8GB
Hard disk	250GB (SSD)
USB port	2 USB2.0 Hi-Speed ports
Graphic card	OPEN GL 2.1 or DirectX 9 or 11 Graphics device
USB Chipset	Intel® or NEC® / RENESAS®
Screen resolution	1600x1024

MAC®	MINIMUM CONFIGURATION REQUIRED
Computer	MacBook® Pro 13" or iMac® 21.5"
Operating system	macOS Ventura
Processor	Intel® Core i5 or from Apple M1
RAM	8GB

SOPRO® 617 Intraoral cameras SOPRO® 617 Intraoral cameras 65 64

Sopro617

Look further, easily



Provide a reliable clinical diagnosis thanks to a

Comfort at your fingertips

Enhance your vision during examination with an optimized

Clinical performance at a glance

Improve patient experience and increase treatment acceptance with visual support







soproe



SOPRO® 617 handpiece

S_617_0031

with a SOPRO® 617 handpiece holder, ACTEON® Imaging Suite (AIS) software and its licence. Needs to be used with a docking station

Class I medical device - CE - Manufacturer: Sopro ACTEON® Group - France

Accessories





SOPRO® 617 Mini Dock U USB2(1)

S 617 0031 **MINI DOCK** U_USB2

(1) Mini Dock U USB2: Built-in docking station with USB2 output. Class I medical devices - CE - Manufacturer: Sopro ACTEON® Group - France

WINDOWS®	MINIMUM CONFIGURATION REQUIRED
Operating	Windows® 10 PRO 64bits
Processor	Intel® core i5 - 2 Cores 4 thread
RAM	8GB
Hard disk	250GB (SSD)
USB port	2 USB2.0 Hi-Speed ports
Graphic card	OPEN GL 2.1 or DirectX 9 or 11 Graphics device
USB Chipset	Intel® or NEC® / RENESAS®
Screen resolution	1600x1024

MAC®	MINIMUM CONFIGURATION REQUIRED
Computer	MacBook® Pro 13" or iMac® 21.5"
Operating system	macOS Ventura
Processor	Intel® Core i5 or from Apple M1
RAM	8GB

Docking stations Intraoral cameras 66

Docking stations



Mini Dock USB2

docking station USB2.0 Including one 2.5 meters linking cable and one 0.8 meter repeter cable

S_717_1602

Docking stations




Mini Dock U USB2

built-in docking station with USB2 output Please select the accessories for this module on next page MINI DOCK U_USB2

Class I medical devices - CE - Manufacturer: Sopro ACTEON® Group - France







Intraoral cameras

67

Camera accessories Intraoral cameras 68

Accessories

ACTEON® Imaging Suite (AIS) software



ACTEON® Imaging Suite(2) (AIS) USB stick

990263

Class IIb Medical device (IMQ) - CE0051 - Manufacturer: de Gotzen ACTEON® Group - Italy

0	Footswitch for image memory	009002
01	USB2 footswitch for image memory	009009
1990	Sheaths for SOPROLIFE®, SOPROCARE® or SOPRO® 717 First 500 pieces in a single pasteboard	403017
	Sheaths for SOPRO® 617 500 pieces in a single pasteboard	403023
Haran	Sheaths for SOPRO® 595 500 pieces in a single pasteboard	403001
	Handpiece holder for SOPROLIFE®, SOPROCARE®, Sopro® 717 First, SOPRO® 617 and SOPRO® 595 only for unsheathed linking cables	926063
ľ	SOPROTIPS for SOPROLIFE® and SOPROCARE® protection tip against light sterilization by autoclave (set of 4 pieces)	990135

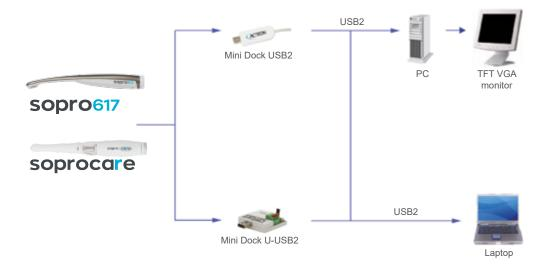
Camera accessories Intraoral cameras 69

Cables

	Linking cable 2.5m with connector on both sides SOPROLIFE®/Sopro® 717/Sopro® 617	922050
	Linking cable 5m with connector on both sides SOPROLIFE®/Sopro® 717/Sopro® 617	922051
	Linking cable 7m with connector on both sides SOPROLIFE®/Sopro® 717/Sopro® 617	922120
	Video cable with RCA/RCA connector length: 1.5m	002003
	Video cable with YC/YC connector length: 1.5m	002004
	S-video cable with YC/YC connector length: 5m	700012
	USB2.0 cable A/B type. length: 2m	002081
	USB2.0 cable A/B type. length: 5m	002091
	Mini USB2.0 cable only for Dock U-USB2 length: 5m	002148
	USB2.0 active repeter cable (Booster) length: 5m	700381

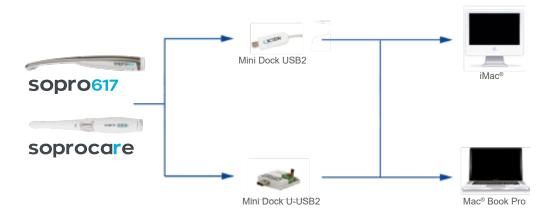
Windows connection





Mac connection








SURGERY

Compatibility references	76
PIEZOTOME® Cube	78
IMPLANT CENTER 2	80
Surgery tips	84
Implant motors	92
SERVOTOME®	94













Compatible references Surgery

Warning

Some accessories adapted to PIEZOTOME® 2, PIEZOTOME® Solo, PIEZOTOME® Cube and IMPLANTCENTER™ 2 are not compatible with the first generation PIEZOTOME® and IMPLANTCENTER™, and vice-versa

- References compatible with 1st generation devices are indicated by a blue square :
- References compatible with 2nd and 3rd generation devices are indicated by a grey square :

3RD GENERATION

piezotome cube





2ND GENERATION









piezotome 2


PIEZOTOM SOLO implant center 2

1ST GENERATION









piezotome cube

Powerfully responsive, minimally invasive



- Socket preservation⁽¹⁾
- Safe for soft tissues
- Recommendaded for immediate implant placement
- No force needed
- 50% less pain & swelling⁽²⁾
- 98% less analgesics intake⁽³⁾

Piezotome® Cube(1) with Essential II kit

F50100

with a multifunction footswitch, a CUBE LED handpiece, 1 handpiece holder, an Essential II kit (BS1S II, BS4 II, SL1 II, SL2 II, SL3 II and LC2 II), a Piezotome® autoclave dynamometric wrench, 1 bracket, 2 sterilizable irrigation lines(2), 5 clips and 15 perforators.

(1) Kleiber J. Immediate extraction placement and loading in the aesthetic zone. Implant Dentistry Today. 2013 Jan;7-13

(2) Shanghai Kou QiangYi Xue. Comparative study of complications among routine method, high speed turbine handpiece and piezosurgery device after extraction of impacted wisdom teeth. Shanghai Journal of Stomatology. 2012 Apr;21(2):208-10.

(3) Troedhan A, Kurrek A, Wainwright M. Ultrasonic Piezotome surgery: it is a benefit for our patients and does it extend surgery time? A retrospective comparative study on the removal of 100 impacted mandibular 3rdmolars. Open Journal of Stomatology. 2011;1:179-184

Accessories

de de	CUBE LED handpiece Compatible with 2 nd generation piezo tips	F12816
	Multifunction footswitch	F50109
SE	Handpiece holder	F50133
	Piezotome [®] autoclavable dynamometric wrench	F50150
(P)	Irrigation line clips x10	F50116
5	Bracket for Piezotome® Cube	F50129
	Light ring CUBE LED handpiece	F12828



Piezotome® Cube & Tips catalog



Around Piezotome® Cube video

Class IIa medical devices (GMED) - CE 0459 - Manufacturer: SATELEC® ACTEON® Group - France
(2) Irrigation set - Class Is medical device (GMED) - CE 0459 - Manufacturer: SATELEC® ACTEON® Group - France

⁽¹⁾ Intraoral surgery ultrasonic control console

implant center 2



Functions

- I-Surge™: Rotative Surgery Motor
- Piezotome®: Piezo electric surgery
- Newtron®: Conventional ultrasound treatment (Scaling, perio, endo, apical surgery,...)

ImplantCenter[™] 2⁽¹⁾ F27200

with a LED motor, a LED motor cord, a progressive footswitch, 2 brackets, 2 handpiece holders, 2 autoclavable irrigation lines⁽²⁾ and 30 perforators.

This reference does not include the Piezotome® 2 handpiece and tips.

(1) Ultrasonic control console for conventional dentistry and intraoral dentistry and motor control console for dental implantology Class IIa medical devices (GMED) - CE 0459 - Manufacturer: SATELEC® ACTEON® Group - France

Accessories

ImplantCenter™ & ImplantCenter™ 2

	ImplantCenter [™] progressive footswitch	F27120
1 :	ImplantCenter [™] 2 progressive footswitch	F27170
	Support for motor or handpiece	F02463
~	Bracket	E27113
I-paryle =:	I-Surge™ LED light micro-motor ⁽¹⁾	F27210
	Disconnectable I-Surge [™] LED micro-motor cord	F27211
No.	20:1 Bien-Air* LED contra-angle ⁽²⁾ green ring	F36132
Towner.	I-Surge [™] micro-motor ⁽¹⁾	F27123
	Disconnectable I-Surge [™] micro-motor cord	F27124
A STATE OF THE PARTY OF THE PAR	Disconnectable I-Surge [™] micro-motor cord + micro-motor	F34450
Sielle	Mont Blanc 20:1 Anthogyr* contra-angle ⁽³⁾ green ring (non LED)	F36140
	Atomizer dropper for Mont Blanc 20:1 Anthogyr* contra-angle	F36141
* Bien-Air and Anthogyr are registred trademarks		

⁽²⁾ Irrigation set - Class Is medical device (GMED) - CE 0459 - Manufacturer: SATELEC® ACTEON® Group - France

⁽²⁾ Class IIa medical device - CE 0120 - Manufacturer: Bien Air - Distributor: SATELEC® ACTEON® Group - France

⁽³⁾ Class IIa medical device (GMED) - CE 0459 - Manufacturer: Anthogyr - Distributor: SATELEC® ACTEON® Group - France

The handpieces are equipped with keyway systems to prevent a Piezotome® tip (Bone Surgery, Sinus Lift, Extraction, etc.) from being screwed onto a Newtron® handpiece or a classic tip (scaling, periodontics, endodontics, etc.) from being screwed onto a Piezotome® handpiece.

	Piezotome® handpiece ⁽¹⁾ + cord	F57321
contain	Piezotome® LED handpiece ⁽¹⁾ + cord	F12815
newtron (m)	Newtron® handpiece ⁽²⁾	F12281
	Newtron [®] LED handpiece ⁽²⁾	F12609
_	Newtron® cord Piezotome	F57305
	Newtron® cord Piezotome 2	F12850
	Newtron® LED cord Piezotome 2	F12830
	Light ring	F12821
	Piezotome® autoclavable dynamometric wrench	F50150
	Bracket	E27113



⁽¹⁾ Irrigation set - Irrigation line - Class Is medical device (GMED) - CE 0459 - Manufacturer: SATELEC® ACTEON® Group - France

⁽²⁾ Class I medical device - CE - Manufacturer: SATELEC® ACTEON® Group - France

⁽³⁾ Class Is medical devices (GMED) - CE 0459 - Manufacturer: PROMEPLA - Distributor: SATELEC® ACTEON® Group - France

⁽⁴⁾ Class IIa medical device (GMED) - CE 0459 - Manufacturer: SATELEC® ACTEON® Group - France

⁽²⁾ Dental ultrasonic handpieces - Class IIa medical device (GMED) - CE 0459 - Manufacturer: SATELEC® ACTEON® Group - France

Osteotomy - Osteoplasty Surgery 84 Sinus lift Surgery 85

Bone surgery



Sinus lift












Intralift Surgery 86 Extraction Surgery

Intralift



Extraction

	Extraction pack with a sterilization box, an autoclavable Piezotome® handpiece with cord, an Extraction II kit and a Piezotome® autoclavable dynamometric wrench	F87540
	Extraction II kit with LC1 II, LC2 II (x2), LC2L II, LC2R II, Ninja® II tips, an autoclavable metal support, an autoclavable universal wrench	F87546
	Extraction II kit support	X88459
	LC1 II	F87507
	LC2 II	F87542
	LC2L II	F87543
I Walter	LC2R II	F87544
	Ninja® II	F87545









87

Crest splitting 89 Crown extension Surgery Surgery

Crown extension

Crown Extension pack with a sterilization box, an autoclavable Piezotome® handpiece with cord, a F87550 Crown Extension II kit and a Piezotome® autoclavable dynamometric wrench Crown Extension II kit with BS6 II, CE1 II, CE2 II, CE3 II tips, F87554 an autoclavable metal support, an autoclavable universal wrench CE1 - Diamond-coated spherical tip F87551 Ø1.75mm CE2 - Diamond-coated spherical tip F87552 Ø1.20mm CE3 - Diamond-coated straight tip on 5mm F87553 (laser mark placed at 3mm: biologic width) BS6 II F87506

Crest splitting



Crest Splitting pack

with a sterilization box, an autoclavable Piezotome® LED handpiece with cord, a Crest Splitting II kit and a Piezotome® autoclavable dynamometric wrench

F87560



Crest Splitting II kit

CS1 II

CS2 II

with CS1 II, CS2 II, CS3 II, CS4 II, CS5 II, CS6 II tips, an autoclavable metal support, an autoclavable universal wrench

F87567

F87561

F87562



Crest Splitting II kit support X88464

CS3 II F87563

CS4 II F87564

CS5 II F87565

CS6 II F87566











Piezocision[™]

Piezocision[™] pack

with a sterilization box, an autoclavable Piezotome® LED handpiece with cord, a Piezocision™ II kit and an autoclavable universal wrench

F87570

90

Piezocision™ II kit support	X88472
PZ1 II - Anterior corticotomies	F87571
PZ3 II - Anterior corticotomies for root proximity concerns	F87574



Learn more

Other packs & kits



Essential pack

with a sterilization box, an autoclavable Piezotome® 2 handpiece with cord and an Essential II Kit and a Piezotome® autoclavable dynamometric wrench

F87529



Essential II kit

with BS1S II, BS4 II, SL1 II, SL2 II, SL3 II, LC2 II tips, an autoclavable metal support, an autoclavable universal wrench

F87528



Universal II kit

with BS6 II, LC1 II, LC2 II, CE1 II, CE3 II, PZ1 II tips, an autoclavable metal support, an autoclavable universal wrench

F87539



Newtron® perio pack

with a sterilization box, an autoclavable Newtron® handpiece, an autoclavable Newtron® cord, a Newtron® Perio kit and a Piezotome® autoclavable dynamometric wrench

F87520

Newtron® pack (without tip)

with a sterilization box, an autoclavable Newtron® LED handpiece, an autoclavable LED cord and a Piezotome® autoclavable dynamometric wrench

F87524



Newtron® Implant Protect Kit

with IP1, IP2L, IP2R, IP3L and IP3R tips, an autoclavable metal support, an autoclavable universal wrench

F02120



Newtron® kit support




Important

Newtron® kits are compatible with the Newtron® and Newtron® LED handpieces

Implant motors Surgery

Accessories


I-Surge[™]



^{*} Anthogyr is registred trademarks

I-Surge[™]+ & HT-Implant





⁽¹⁾ Irrigation set - Irrigation line - Class Is medical device (GMED) - CE 0459 - Manufacturer: SATELEC® ACTEON® Group - France

⁽²⁾ Class I medical device - CE - Manufacturer: SATELEC® ACTÉON® Group - France
(3) Class Is medical devices (GMED) - CE 0459 - Manufacturer: PROMEPLA - Distributor: SATELEC® ACTEON® Group - France

⁽⁴⁾ Class IIa medical device (GMED) - CE 0459 - Manufacturer: Anthogyr - Distributor: SATELEC® ACTEON® Group - France

95



High frequency electrosurge or orthodontics, periodontics and other oral surgery

Servotome® II F57210

with a single footswitch, a box with 10 electrodes, a conductive bracelet.

Intraoral electrosurgery control console - Class IIb medical device (GMED) - CE 0459 - Manufacturer: SATELEC® ACTEON® Group - France

Accessories

	Conductive bracelet	F57226
	Electrode holder ⁽¹⁾	F00476
	Electrode holder cord (2m)	F00475
A occusion	Servotome® II footswitch	F00059

Electrodes

Servotome®

	10 electrodes kit	F10440
	10 electrodes + 1 electrode holder kit	F10472
	I 22 S	F10421
<u></u>	I 22 CA	F10422
	TR 22L	F10424
	TR 22 R	F10425
	TR 22 T	F10427
/	FC 25 B	F10428
/	FC 32 B	F10429
	FC 10 N	F10430
- 10 - 10 - 10 - 10 - 10 - 10 - 10 - 10	I 40 S	F10431
<u> </u>	I 40 CA	F10432

ULTRASONICS

NEWTRON® Range	98
Tips	104
Tip kits	112
Wrenches	115
NEWTRON® Range IV	116
NEWTRON® Range III	118
NEWTRON® Range II	120
NEWTRON® Range I	122
Overview of Irrigation lines	124













Newtron® range Newtron® range 99 Ultrasonics Ultrasonics

Everyday, for every clinical situation

PRECISION

Precise treatments thanks to the controlled linear vibrations





PRESERVATION

Tissue preservation with the automatic and continuous frequency adjustment

COMFORT

Comfort for the patient and practitioner thanks to the real time power adjustment



Newtron range video

A large range of tips meeting all the clinical needs

The widest range on the market with **80 different tips**; with exclusive designs, alloys and coatings for clinical versatility. **Exclusive tips in Pure Titanium for implant cleaning.**

PERIODONTICS



IMPLANT CARE





ENDODONTICS

SURGICAL ENDODONTICS



PROPHYLAXIS



CONSERVATIVE AND RESTORATIVE DENTISTRY





Newtron® range & Tips catalog



Scaling TipCard Tip wear guide for scaling tips



Perio TipCard Tip wear guide for periodontal tips









Newtron® P5XS B.LED F62100

with a non-disconnectable footswitch, a power supply, a Newtron® SLIM B.LED handpiece cord, a Newtron® SLIM B.LED handpiece with a blue ring, a Newtron® SLIM B.LED white LED ring, a F.L.A.G™ for B.LED (5x 1.5ml) dental plaque discloser, an autoclavable universal wrench, 3 tips

(N°1, N°1S, N°H3) and a 300ml tank Dental ultrasonic control console - Class IIa medical device (GMED) - CE 0459 - Manufacturer: SATELEC® ACTEON® Group - France



Handpieces compatible with all ACTEON® Equipment Dental Tips (with color coded ring: Color Coding System[™])

Newtron® P5 B.LED F61101

with a non-disconnectable footswitch, a power supply, a Newtron® SLIM B.LED handpiece cord, a Newtron® SLIM B.LED handpiece with a blue ring, a Newtron® SLIM B.LED white LED ring, a F.L.A.G™ for B.LED (5x 1.5ml) dental plaque discloser, a N°1 tip and an autoclavable universal wrench

Dental ultrasonic control console - Class IIa medical device (GMED) - CE 0459 - Manufacturer: SATELEC® ACTEON® Group - France





Newtron® Booster F60203

with a Newtron® non-disconnectable footswitch, a power supply, a Newtron® handpiece cord, a Newtron® handpiece, a N°1 tip and an autoclavable universal wrench

Dental ultrasonic control console - Class IIa medical device (GMED) - CE 0459 - Manufacturer: SATELEC® ACTEON® Group - France





Tips



Learn more

scaling



N°1 - Universal	F00246
N°2 - High power	F00247
№3 - Removing stains	F00248
10P - Supra and sub-gingival < 3mm	F00253
10X - Interproximal	F00359
10Z - Subgingival	F00254
№1S - Supra and sub-gingival	F00245

periofine



PFU - Universal	F02170
PFL - Left-angled	F02171
PFR - Right-angled	F02172

Tips

Tips

periodontics	Curettes & debridement	VV
	H1 - Anterior teeth, diamond-coated	F00366
	H2L - Premolars & molars, left-angled	F00367
	H2R - Premolars & molars, right-angled	F00368
	H3 - Anterior teeth, curette	F00369
	H4L - Premolars & molars, left-angled	F00114
	H4R - Premolars & molars, right-angled	F00115

implantprotect puretitanium	Peri-implantitis treatment	
	IP1 - Implant abutments and wide threads	F02121
	IP2L - Medium implant threads, left-angled	F02122
	IP2R - Medium implant threads, right-angled	F02123
	IP3L - Narrow implant threads, left-angled	F02124
	IP3R - Narrow implant threads, right- angled	F02125

107

F43730

F43732

Tips



סר	Pariodo





DR	Periodontal maintenance	VV
	TK1-1S - Short probe	F01001
	TK1-1L - Long probe	F01004
	TK2-1L - Premolars & molars, left-angled	F02162
	TK2-1R - Premolars & molars, right-angled	F02161

	iosc	
racar	1000	1 T
$\mathcal{P} \mathcal{P}$	1030	/ L

implant maintenance





PH1 - Anterior teetn (x4)	F00702
PH2L - Premolars & molars, left-angled (x4)	F00705
PH2L - Premolars & molars, right-angled (x4)	F00706

n o ri o	
perio	
precision	



P2L -
P2R

P2L - Narrow pockets debrideme	ent,
left-angled	

F00090



F00091

Tips

endodontics

Tips

endodontics	Endodontics - Irrigation	VV
1	K10-21 - Ø 0.1/length 21mm (x4)	F43710
I.	K10-25 - Ø 0.1/length 25mm (x4)	F43712
	K15-21 - Ø 0.15/length 21mm (x4)	F43715
	K15-25 - Ø 0.15/length 25mm (x4)	F43717
	K25-21 - Ø 0.25/length 21mm (x4)	F43725
	K25-25 - Ø 0.25/length 25mm (x4)	F43727

K30-21 - Ø 0.30/length 21mm (x4)

K30-25 - Ø 0.30/length 25mm (x4)



irrisafe	Passive Ultrasonic Irrigation	
1	IRR 20-21 - Ø 0.2/length 21mm (x4)	F43807
	IRR 20-25 - Ø 0.2/length 25mm (x4)	F43808
1	IRR 25-21 - Ø 0.25/length 21mm (x4)	F43805
	IRR 25-25 - Ø 0.25/length 25mm (x4)	F43806

Tips

Tips





108

endosurgery	Apical surgery	
	P14D - Universal	F00106
P 1	S12-70D - 70° Universal	F00118
	P15LD - Left-angled	F00107
	P15RD - Right-angled	F00108

endodontics	Retreatment	
	ET40 - Length 40mm	F88012
	ET40D - Length 40mm, diamond-coated	F88014
	ET20D - Length 20mm, diamond-coated	F88013
TA TA	SO4 - Gutta Percha condenser	F88009

Tipsendosuccess apical surgery



F00065

$\gamma \gamma \gamma$	AS6D - Length 6mm	F00079
	AS9D - Length 9mm	F00067
	ASLD - Length 3mm, left-angled (premolars)	F00080
j	ASRD - Length 3mm, right-angled (premolars)	F00081

AS3D - Universal, Length 3mm

endosuccess	
retreatment	

Retreatment

ET25S - Short Ti-Nb tip

ET18D - Cavity access finishing



F88017

F88021



ETBD - Exploration		F88020



ET25 - Ti-Nb tip **F88018**

ET25L - Long Ti-Nb tip *F88022*



ET20 - Universal **F88011**

ETPR - Loosening F88019

Tips



Learn more

endosuccess canal access prep



F88181

, · ·	
CAP2 - Canal localization	F88182
CAP3 - Canal opening	F88183

perfect margin



F02250

F02251

F02252

F02253

	rounaea	Prosthetic finishing (rounded)
		PM1 - Preparation of the dentin
1	1	PM2 - Preparation/finishing
		PM3 - Finishing
1	1	PM4 - Corono-radicular preparation, conical, diamond-coated 46µm

CAP1 - Cavity preparation

Tips

Tips



Prosthesis



Class IIa medical devices (GMED) - CE 0459 - Manufacturer: SATELEC® ACTEON® Group - France



Tip kits



Scaling kit

with an autoclavable plastic box, N°1, N°1S, N°10X, H3 tips, four autoclavable dynamometric Newtron® wrenches

F00934



scaling



Hygiene kit

with an autoclavable plastic box, N°1, N°1S, 10Z, TK1-1S tips, four autoclavable dynamometric Newtron® wrenches

F00935



hygiene



Perio kit

with an autoclavable plastic box, N°1S, H3, H4L, H4R tips, four autoclavable dynamometric Newtron® wrenches

F00936



periodontics



PerioPrecision kit

with an autoclavable plastic box, P2L, P2R, TK1-1S tips and three autoclavable dynamometric Newtron® wrenches

F00939



perio precision



Perio Maintenance kit (BDR)

with an autoclavable plastic box, TK1-1S, TK1-1L, TK2-1L, TK2-1R tips, four autoclavable dynamometric Newtron® wrenches

F00937



perio maintenance BDR

Tip kits



Implant Protect kit

with IP1, IP2L, IP2R, IP3L and IP3R tips, an autoclavable metal support and an autoclavable universal wrench

F02120



implantprotect puretitanium



Endo One kit

with CAP1, CAP2, CAP3, ET25, ETPR tips, 1 blister of 4 IrriSafe™ 25-21mm tips, an autoclavable metal support and an autoclavable universal wrench

F00732



endo



Endo Success™ Retreatment kit

with ET18D, ET20, ET25, ET25S, ETBD, ETPR tips, an autoclavable metal support and an autoclavable uuniversal wrench

F00737

F00738



endosuccess retreatment



Perfect Margin® Rounded kit with PM1, PM2, PM3, PM4 tips, on autoclayable metal support or

an autoclavable metal support and an autoclavable universal wrench



perfect margin rounded



Tip kits





Endo Success™ Canal Access Prep kit with CAP1, CAP2, CAP3 tips, an autoclavable metal support and an autoclavable universal wrench

F88180

114





Endo Success™ Apical Surgery kit with AS3D, AS6D, AS9D, ASLD, ASRD tips, an autoclavable metal support and an autoclavable universal wrench

F00069



Boxes & Supports



Autoclavable plastic box with 4 autoclavable dynamometric Newtron® wrenches

F12352



Autoclavable plastic box for autoclavable dynamometric wrenches

F12351

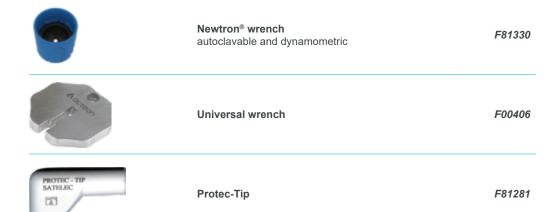


Newtron® kit support F88452

Endo Success™ kit support X88447

Perfect Margin™ kit support X88448

Wrenches



Ultrasonics

Important

The Newtron® wrench is used with all blue, green and orange tips and with surgical endodontics tips (yellow): AS3D, AS6D, AS9D, ASLD, ASRD, S12-70D, P14D, P15LD and P15RD. For other tips with yellow ring, the universal wrench (Ref. F00406) is recommended.

Newtron® range IV Ultrasonics 116 Newtron® range IV Ultrasonics 117

Accessories

newtron est	Newtron® handpiece ⁽¹⁾ without LED, autoclavable, light grey/dark grey for Newtron® Booster	F12281
and the second	Newtron® SLIM handpiece ⁽¹⁾ without LED for Newtron® P5	F12901
	Newtron® SLIM B.LED handpiece ⁽¹⁾ for Newtron® P5 B.LED and Newtron® P5 XS B.LED (Bluetooth) with blue LED ring with white LED ring	F12900 F12905
	Grey nose for Newtron® handpiece	F12284
	Nose for Newtron® SLIM and Newtron® SLIM B.LED handpieces	E12904
0	Newtron® SLIM B.LED blue LED ring	F62201
0	Newtron® SLIM B.LED white LED ring	F12915
4	Handpiece holder silicone	E60108



Handpieces compatible with all ACTEON® Equipment Dental Tips (with color coded ring: Color Coding System™)



0	Newtron® handpiece cord non-disconnectable for Newtron® Booster 4x6	X00244
	Newtron® SLIM handpiece cord non-disconnectable for Newtron® Booster	X00227
(2) 4	Newtron® SLIM handpiece cord non-disconnectable for Newtron® P5	X00228
	Newtron® SLIM B.LED handpiece cord non-disconnectable for Newtron® P5 B.LED and Newtron® P5XS B.LED (Bluetooth)	X00226
	Non-disconnectable footswitch for Newtron® BOOSTER, Newtron® P5, Newtron® P5 B.LED and Newtron® P5XS B.LED (Bluetooth)	F00061
WAS	Dental plaque discloser F.L.A.G.™ for B.LED 5 x 1.5ml	F62200
	Dental plaque discloser F.L.A.G.™ for B.LED 100ml	F62203
	300ml tank for Newtron® P5XS B.LED and Newtron® P5XS B.LED (Bluetooth)	F62004
	500ml tank for Newtron® P5XS B.LED and Newtron® P5XS B.LED (Bluetooth)	F62005

⁽¹⁾ Dental ultrasonic handpiece - Class IIa medical devices (GMED) - CE 0459 - Manufacturer: SATELEC® ACTEON® Group - France

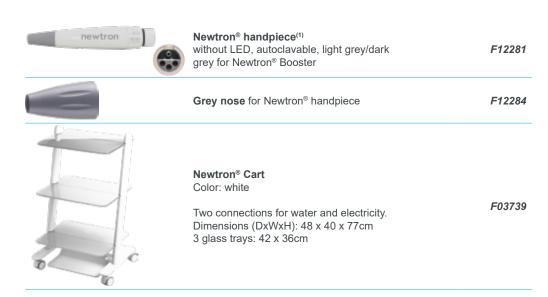








0	White handpiece cord 4x6 for P5 Newtron® XS	F00223
0	White handpiece cord for P5 Newtron® XS	F00222
8	LED handpiece cord 5x7 for P5 Newtron [®] LED and P5 Newtron [®] XS LED	F00637
0	Disconnectable LED handpiece cord for P-Max Newtron® XS	F00628
•	Newtron® handpiece cord 5x7 white, with spray adjustment for Prophy-Max [™]	F01176
	Tank with white cover	F58525
TV"	Sterikit for P5 Newtron® XS with a support, a bracket, a pump cover, 5 clips, a Sterijoint and 3 sterile universal irrigation lines ⁽¹⁾	F58136
	Sterikit LED for P5 Newtron® XS LED with a support, a bracket, a pump cover, 5 clips, a LED Sterijoint and 3 sterile universal irrigation lines ⁽¹⁾	F58225
	Sterijoint adapter for Newtron [®] handpiece for Sterikit	F58703
(Sterijoint LED adapter for Newtron® LED handpiece for Sterikit LED	F12640







000	Kit of 3 hoops for Newtron® cord	F59761
	Newtron® Tank - 450ml For P-Max Newtron® (Lux) and Prophy Max™ (Lux)	E59774
	Newtron® Tank cap For P-Max Newtron® (Lux) and Prophy Max™ (Lux)	E 59775
MIRKE	Newtron® single footswitch	F00054
ÖE	Newtron® double footswitch	F00055

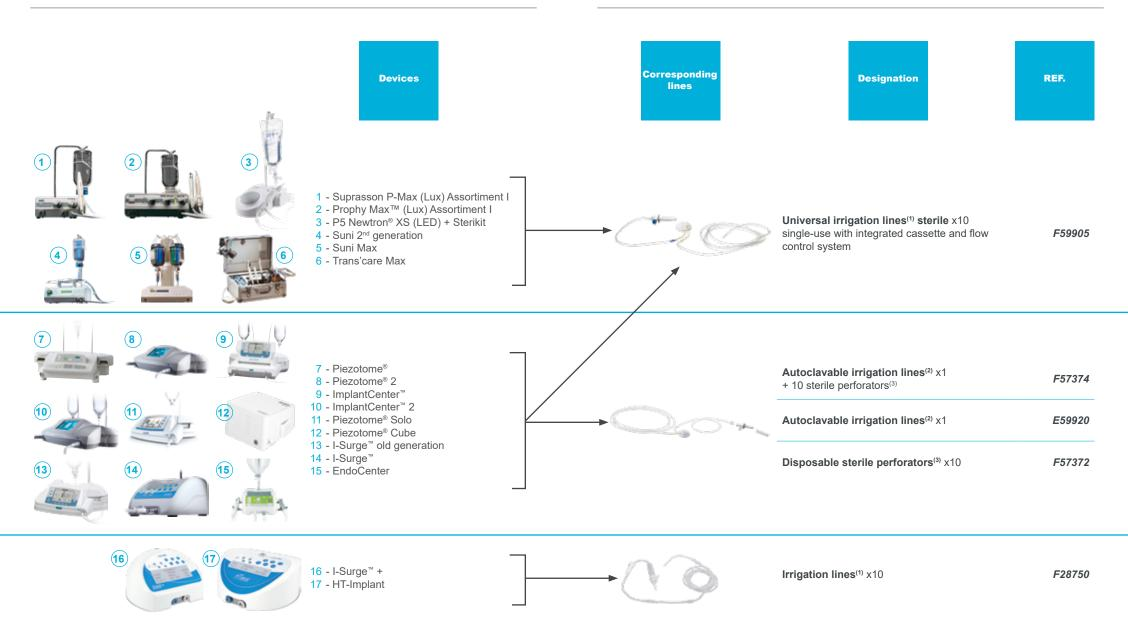




Suprasson P5 Booster, P-Max, P-Max Lux, Prophy Max[™], Prophy Max[™] Lux, Prophy Max[™] S

	Sterijoint adapter for Newtron® handpiece for Sterikit	F58703
	Universal irrigation lines ⁽¹⁾ Sterile x10 single-use with integrated cassette and flow control system. For Sterikit and Sterikit LED	F59905
00	5 plastic caps kit for universal irrigation line	F57375
	Bracket	X34510
	Stoppers kit x10 for irrigation bottle	F58790
	Autoclavable irrigation bottle (glass)	E58795
	Autoclavable irrigation bottle (glass) with grey cap	F58792
0	Grey cap	F58794
0-0	Hanger for irrigation bottle	E58791
	Sterilstatic irrigation kit with a pump motor, a holder, 3 universal irrigation lines ⁽¹⁾ , 5 clips, 3 hanger for bottle, 3 stoppers, a bracket and a bottle with grey cap	F58704
	Steel water filter 60µ complete	F10386
	Water filter 60µ cartridge + o'ring	F10389


Overview of irrigation lines Ultrasonics 124 Overview of irrigation lines Ultrasonics 125



- (1) Irrigation set Irrigation line Class Is medical device (GMED) CE 0459 Manufacturer: SATELEC® ACTEON® Group France
- (2) Class I medical device CE Manufacturer: SATELEC® ACTEON® Group France
- (3) Class Is medical devices (GMED) CE 0459 Manufacturer: PROMEPLA Distributor: SATELEC® ACTEON® Group France

POLISHERS

AIR-N-GO® easy	128
PROPHY MAX	132
AIR MAX	133
Powders	138













All-in-one for easy procedures





- Supra and sub-gingival use
- Optimal space
- Ready to use

AIR-N-GO® easy with KaVo* adapter	F10100
AIR-N-GO® easy with Sirona* adapter	F10101
AIR-N-GO® easy with W&H* adapter	F10102
AIR-N-GO® easy with Bien-Air* adapter	F10103
AIR-N-GO® easy with Midwest* adapter	F10105

with a convertible AIR-N-GO® easy handpiece, a Supra nozzle, 1 AIR-N-GO® easy maintenance kit (replacement o'rings, syringe of silicone grease with brushes, cannula, cleaning drill)

Dental air-polishing handpiece - Class IIa medical device (GMED) - CE 0459 - Manufacturer: SATELEC® ACTEON® Group - France

Accessories



AIR-N-GO® easy Perio kit(1) turns your handpiece into a Perio system to treat periodontal disease (tooth & implants) on pockets from 3 to 8mm. with a AIR-N-GO® easy nozzle and a bottle of AIR-N-GO® PERIO glycine

F10120



AIR-N-GO® Supra nozzle for all prophylaxis supra-gingival treatments

powder

F10125



AIR-N-GO® Perio easy nozzle turns your handpiece into a Perio system to treat non surgical periodontal disease (tooth & implants) in pockets from 3 to 8mm

F10126



AIR-N-GO® Perio nozzle turns your handpiece into a Perio system to treat non surgical periodontal disease (tooth & implants) in pockets from 3 to 8mm

F10127



AIR-N-GO® Perio Maintenance nozzle turns your handpiece into a system adapted for periodontal maintenance in pockets until 4mm

F10128



AIR-N-GO® easy maintenance kit

F10121

Adapters



Accessories

	AIR-N-GO® Supra nozzle	F10125
	AIR-N-GO® Perio nozzle	F10127
	AIR-N-GO® Perio tank	F10216
$\overline{}$	AIR-N-GO® Supra probe Ø0.5mm	F10207
	AIR-N-GO® Supra probe Ø1mm	F10208
	AIR-N-GO® Perio probe	F10206
	AIR-N-GO® o'rings kit	F10205

ProphyMax[™] Polishers 132 Air Max Polishers 133



Combinated device with ultrasonics and airpolisher

ProphyMax[™] F11610

with a ProphyPen handpiece with 135° titanium nozzle, an autoclavable universal wrench, a bottle of mint powder (250g) and a bottle of lemon powder (250g), an autoclavable Newtron® handpiece, a double footswitch

Dental polishing and ultrasonic control console

Class Ila medical device (GMED) - CE 0459 - Manufacturer: SATELEC® ACTEON® Group - France

Important

You will find all the information about ultrasonics accessories (tips, handpieces, etc) on pages 106 to 113.



Air Max F11400

with a ProphyPen handpiece with 135° titanium nozzle, an autoclavable universal wrench, a bottle of mint powder (250g) and a bottle of lemon powder (250g)

Dental polishing control console - Class IIa medical device (GMED) - CE 0459 - Manufacturer: SATELEC® ACTEON® Group - France



Powders

Powders

AIR-N-GO® "CLASSIC" powder(1)

4 bottles (250g)



	Peppermint	F10250
	Lemon	F10251
	Raspberry	F10252
	Cola	F10253
	Neutral	F10254

AIR-N-GO® "CLASSIC" powder(1)	
4 flavors (peppermint, Lemon, Raspberry	F10255
and cola)	F10233
4 bottles (250g)	




AIR-N-GO® "PERIO" powder(2)	F10270
3 bottles (160g)	F10270

⁽¹⁾ Class IIa medical device - (GMED) - CE 0459 - Manufacturer: SATELEC® ACTEON® Group - France

⁽²⁾ Powder for subgingival treatment of periodontitis and peri-implantitis - Class IIa medical device - (GMED) - CE 0459 -Manufacturer: SATELEC® ACTEON® Group - France

CURING LIGHT

MiniLED™ Range	138
MiniLED [™] Active	139
MiniLED [™] Supercharged	140
MiniLED™ Ortho 2	141
MiniLED™ Standard	142













MiniLED™ Active MiniLED™ range Curing light 138 Curing light 139

Fast curing, long terme results



A fast curing for aesthetics result

- Fast and powerful treatment
- Adapted to the act
- Long battery life









miniled ortho 2

Adaptable



miniled standard

Classic

miniled active

Wavelength: 420 - 480nm

Power: 1492mW/cm²

Li-Ion battery

Handpieces: anodized aluminium



MiniLED™ Active F05100

with a MiniLED™ handpiece, an universal power supply cord, a Ø7.5mm opalescent guide and an oval light

Dental curing light - Class I medical devices - CE - Manufacturer: SATELEC® ACTEON® Group - France

MiniLED™ Supercharged Curing light 140 MiniLED™ Ortho 2 Curing light 141

miniled supercharged

Wavelength: 420 - 480nm

Power: 2000mW/cm²

Li-lon battery

Handpieces: anodized aluminium





Wavelength: 420 - 480nm

Power: 3000mW/cm²

Li-Ion battery

Handpieces: anodized aluminium



F05220

MiniLED™ Supercharged

F05214

MiniLED™ Ortho 2

with a MiniLED[™] handpiece, a battery, a battery charger, a power supply + 4 plugs, a Ø7.5mm opalescent light guide and light shield

Dental curing light - Class I medical devices - CE - Manufacturer: SATELEC® ACTEON® Group - France

with a MiniLED™ handpiece, a Ø5.5mm opalescent guide, a power supply + 4 plugs, a battery, a battery charger and an oval light shield

Dental curing light - Class I medical devices - CE - Manufacturer: SATELEC® ACTEON® Group - France



Li-lon battery

Power: 1250mW/cm²

Handpieces: anodized aluminium



MiniLED™ Standard F02507

with a MiniLED™ handpiece, a battery, a battery charger, a power supply cord with european plug, a Ø7.5mm opalescent guide and an oval light shield

Dental curing light - Class I medical devices - CE - Manufacturer: SATELEC® ACTEON® Group - France

Accessories


MiniLED™ Supercharged handpiece ⁽¹⁾ MiniLED™ Ortho 2 handpiece ⁽¹⁾ MiniLED™ Standard handpiece ⁽¹⁾		F05217 F05219 F02530			
			7	Charger for MiniLED™ Supercharged, MiniLED™ Ortho2 and MiniLED™ Autofocus2	F02917
			Charger for MiniLED ^{™ Mini}	Charger for MiniLED™ MiniLED™ Standard	
0	Titanium battery for MiniLED™ Supercharged, MiniLED™ Ortho2 and MiniLED™ Autofocus2	F05211			
Titanium battery for MiniLED [™] Standard		F02520			
•	Oval light shield for MiniLED™ Active, MiniLED Ortho2, MiniLED™ Supercharged and MiniLED™ Autofocus2	F05407			
0	Oval light shield for MiniLED [™] Standard	F02555			

143

MiniLED™ range Curing light 144


Accessories





MISCELLANEOUS

SOFTLY	148
Cocoon Hygienist LED	149
Trans'care	149
Quaz	150
Endocenter & EndoDual	152
Vela 170	152















Amalgamator

Pre-measured capsules amalgamator

External dimensions:

210 x 205 x 120mm (D x W x P)

Weight: 3.1kg

Softly 6.01.00112



Cocoon Hygienist LED



Light motor(1)

F28600



Medium grey cord for light and IS motors

F33711



Trans'care



Light motor(1)

F28600




Light motor black coiled cord

F33713



Quaz

Quaz



	Quaz [®] Print barcode printer (on labels)	F03927
THE ST.	2 stickers rolls + 2 ribbons for Quaz® print	F03928
	Printer "Quaz® printer" 230V' Discontinued, available until stock runs out	F03909
	Sterilization box	F03912
	Tube for automatic filling	F03910
	Tube for automatic emptying	F03911
	Bacteriological filter	F03904

Various accessories Miscellaneous 152



Endocenter & EndoDual

	Universal irrigation lines ⁽¹⁾ Sterile x10 single-use with integrated cassette and flow control system	F59905
0,0-	Autoclavable irrigation line ⁽²⁾ x1 + 10 sterile perforators ⁽³⁾	F57374
	Disposable sterile perforators ⁽³⁾ x10	F57372
1	ENDOCENTER power supply	F28955
4	Handpiece holder silicone	E60108





|--|


Carrier for sterilization bags

E03558



Tube for filling vacuum + male connector

E03648



⁽¹⁾ Irrigation set - Irrigation line - Class Is medical device (GMED) - CE 0459 - Manufacturer: SATELEC® ACTEON® Group - France
(2) Class I medical device - CE - Manufacturer: SATELEC® ACTEON® Group - France
(3) Class Is medical devices (GMED) - CE 0459 - Manufacturer: PROMEPLA - Distributor: SATELEC® ACTEON® Group - France



ACTEON® INSTRUMENTS

BLISS Range	15
Mirror Range	16
Diagnostic instruments	18
Restoration instruments	18
Prosthesis instruments	19
Periodontic instruments	19
Endosurgery instruments	20
Extraction instruments	20
Surgery instruments	22
Implantology instruments	23
Orthodontic instruments	24
Accessories	24

BLISS® RANGE

Bliss® Range	158
Bliss® kits	160
Bliss® Gracey curettes	162
Bliss® Sickles instruments	162
Bliss® Universal curettes	163
Bliss® Dual Ends instruments	163
Bliss® Diagnostic instruments	164
Bliss® Periodontics instruments	164
Bliss® Restoration instruments	165
Bliss® Endodontic instruments	166
Bliss® Mirror handle	167











Superior comfort at your fingertips



The next generation of manual instrumentation

- Lightweight: 15g
- Unique "Soft Touch" grip
- Long lasting sharpness⁽¹⁾
- 100% approved by practitioners(2)

UNCONVENTIONALLY DURABLE AND SOLID

- High wear-resistance due to the stainless steel properties
- The metal is treated in accordance with the latest heating techniques

ENHANCED COMFORT THE FINAL GOAL

- High sharpness means less force
- Less force means less muscle fatigue
- Less force means comfortable scaling

Manual instrumentation video





TRUE ERGONOMICS

- 10mm: optimal handle diameter to reduce pinch force(3)
- 15g: ultra light to limit hand fatigue⁽³⁾

UNIQUE COMFORT

- Flat areas for the fingers, to avoid localized pressure
- Intrinsinc tactile sensation

GENTLE AND CONFIDENT GRIP

- Effective «soft touch» non-slip surface
- Firm silicone with no spring effect for an accurate and controlled clinical gesture

REVOLUTIONARY COMFORT AT YOUR FINGERTIPS

42 instruments

- Diagnostic
- Restoration
- Periodontics
- Endodontics
- Prophylaxis



⁽¹⁾ The effects of periodontal instrument handle on hand muscle load and pinch force, D. Rempel; D. Lee; K. Dawson; P. Loomer; JADA 143 (10) - October 2012

⁽²⁾ Internal field evaluation on 20 practitioners from 8 different countries. 100% answered that Bliss handle was confortable.
(3) Rempel D, Lee D.L., Dawson K, Loomer P. The effects of periodontal curette handle weight and diameter on arm pain. JADA. 2012 Oct;143(10)

Kits

Every consultation starts with these 3 instruments One end of the handle is flat to facilitate percussive diagnostics, allowing to evaluate the sensitivity and the mobility of the tooth and the sensitivity of the gum.



Diagnostic kit Bliss® with an Easy Clip cassette, 1 EXP17-23, 1 College tweezers 15cm satin finishing mirror handle SS + 1 PureReflect® mirror

mirror handle CSS + 1 PureReflect® mirror

402SS.SI 402CSS.SI



Care kit Bliss®

with an Easy Clip cassette, 1 EXP17-23, 1 CMS2, 1 College tweezers 15cm satin finishing

mirror handle SS + 1 PureReflect® mirror 403SS.SI mirror handle CSS + 1 PureReflect® mirror 403CSS.SI

The design is accurate and thin, ideal to draw furrows and cuspids. The ergonomic and unique design of Bliss® handle offer comfort and precision of the clinical gesture.

This is essential for restoration work when modelling and sculpting the composite.



Restoration kit Bliss®

with an Easy Clip cassette, 1 EXP17-23, 1 CMS4, 1 CMS2, 1 BUR125, 1 EXC38-37, 1 EXC91, 1 College tweezers 15cm satin finishing

mirror handle SS + 1 PureReflect® mirror 404SS.SI mirror handle CSS + 1 PureReflect® mirror 404CSS.SI

The high wear resistance combined with the optimal hardness of the metallic blade make the sharp instruments efficient and long-lasting.



Prophylaxis kit Bliss®

with an Easy Clip cassette, 1 UNC12,
1 M23, Gracey curettes 11-12 and 13-14,
1 H6-H7, 1 Columbia curette 13-14
mirror handle SS + 1 PureReflect® mirror
mirror handle CSS + 1 PureReflect® mirror

400SS.SI 400CSS.SI

161

It includes 11 manual instruments covering most of orthograde endodontic procedures and conservative dentistry: cleaning the cavity, obturation of the access cavity, reprocessing and restoration.



Endodontic kit Bliss®

with a cassette, 1 Self-Blocking tweezers, 1 CP15, 1 EX37-38, 1 EX91, 1 SP25, 1 CMS6, 1 Machtou 1-1, 1 Machtou 1-2, 1 Machtou 2-3, 1 Machtou 2-4, 1 endo files holder
mirror handle SS + 1 PureReflect® mirror

mirror handle CSS + 1 PureReflect® mirror

401SS.SI 401CSS.SI

Gracey curettes



Sickles



Universal curettes



Dual ends



Diagnostics



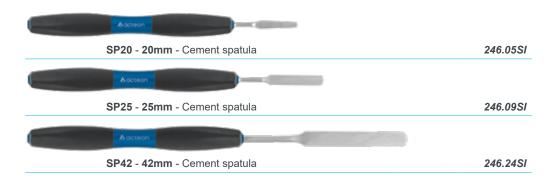
Periodontics



Restoration

	Accrecin	
	EXC36-35 - Excavator	165.01SI
	Activon	
	EXC38-37 - Excavator	165.02SI
_	Aportegn	
	EXC91 - Excavator	165.03SI
	Accreon	
	BUR125 - Burnisher	108.14SI
	Ø 1.1mm	
w 1.8mm	CM1 - Modeling spatula	194.12SI
Ø 2mm	Aoxieon w 2mm	
	CM2 - Modeling spatula	194.13SI
L 5.4mm	A gctean L 4mm	
	CM3 - L4/5.4mm - Modeling spatula	194.14SI
L 4mm	L 5.6mm	
	CM4 - L4/5.6mm - Modeling spatula	194.15SI
L 1.6mm	Accteon	
	CM5 - L1.6/1.6mm - Modeling spatula	194.16SI
L 1.6mm	Accteon	
∟ 1.0IIIII	CM6 - L1.6/1.6mm for molars - Modeling spatula	192.05SI

Restoration



Endodontics



Mirror handle



167

* mirror sold separately - Pure Reflect size 5: MP4624PH (CSS) - MP3624PH (EU Stem)



MIRROR RANGE

Mirror Range	170
Mouth mirrors SS	172
Top range mirrors	174
Micromirrors SS	175
Photographic mirrors & Contrastors	176
Mouth mirrors CSS	178
Micromirrors CSS	178
Handles	179











Perfect clarity, crystal-clear vision

MOUTH MIRRORS - FROM DIAGNOSTIC TO TREATMENT, THE BENEFIT TO ALL DENTAL CLINICAL ACTS



- Visual examination is the first step to diagnostics
- 10 different sizes
- → From 0 to 6 to work in the mouth
- → From 7 to 10 to clinical studies, photography

MICROMIRRORS THE MICROSCOPIC PERFECTLY VISIBLE



- Make the access to the apex easier and appreciate the accurate vision of the pulp chamber.
- 4 different sizes

PHOTOGRAPHIC MIRRORS – EFFECTIVE COMMUNICATION WITH PATIENTS



- Highlight the dental treatment and restoration to promote the practice. Allow to take pictures of clinical cases for books, publications and patient records.
- 8 different sizes for occlusal, vestibular and lingual areas.



Front surface

Cross-sectional view

Mirrors

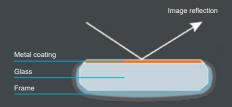
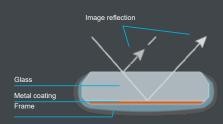


Image reflected directly on the surface of the glass, distortion-free NO DOUBLE IMAGE

Back surface

Cross-sectional view of an aluminium mirror

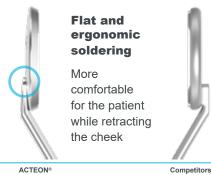


Reflecting surface under the glass DOUBLE IMAGE



The finition of the frame also matters

Mirror range

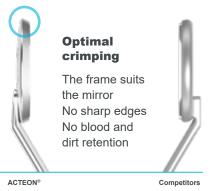


Satined finition

Prevent light reflection in the eyes Avoid eye fatigue



171



Mouth mirrors simple stem

Ø14mm	n.0 Plan mirror	Pure Reflect® mirror - x12	MP3614PH
Ø16mm	n.1 Plan mirror	Pure Reflect® mirror - x12	MP3616PH
Ø18mm	n.2 Plan mirror	RH mirror - x12 Pure Reflect® mirror - x12	MP3318PH MP3618PH
Ø20mm	n.3 Plan mirror	Alu mirror - x12 RH mirror - x12 Pure Reflect® mirror - x12	MP3120PH MP3320PH MP3620PH
Ø22mm	n.4 Plan mirror	Alu mirror - x12 Alu mirror - x20 RH mirror - x12 Pure Reflect® mirror - x12	MP3122PH MPV3122PH MP3322PH MP3622PH
Ø24mm	n.5 Plan mirror	Alu mirror - x12 Alu mirror - x20 RH mirror - x12 Pure Reflect® mirror - x12	MP3124PH MPV3124PH MP3324PH MP3624PH
Ø26mm	n.6 Plan mirror	Alu mirror - x12 RH mirror - x12 Pure Reflect® mirror - x12	МР3126РН МР3326РН МР3626РН
Ø28mm	n.7 Plan mirror	Alu mirror - x1 Pure Reflect [®] mirror - x1	MP3128PH MP3628PH

Ø30mm	n.8 Plan mirror	Alu mirror - x1 RH mirror - x1 Pure Reflect® mirror - x1	MP3130PH MP3330PH MP3630PH
Ø40mm	n.9 Plan mirror	Alu mirror - x1 RH mirror - x1 Pure Reflect® mirror - x1	MP3140PH MP3340PH MP3640PH
Ø55mm	n.10 Plan mirror	Alu mirror - x1 Pure Reflect [®] mirror - x1	MP3155PH MP3655PH
\bigcirc	n.4 Double sided mirror	RH mirror - x12 RH mirror - x6 Pure Reflect® mirror - x12 Pure Reflect® mirror - x6	MP7322PH MP7422PH MP7822PH MP7722PH
ų h	n.5 Double sided mirror	RH mirror - x12 RH mirror - x6 Pure Reflect® mirror - x12 Pure Reflect® mirror - x6	MP7324PH MP7424PH MP7824PH MP7724PH
Ø22mm	n.4 Magnifying mouth mirror x3.5	Alu mirror - x12	MP3222PH
Ø24mm	n.5 Magnifying mouth mirror x3.5	Alu mirror - x12	MP3224PH

Top range mirrors



Holy plan mirror n.4 - Alu mirror x12

MP105122PH

Holy Clar plan mirror n.4 - Alu mirror x12

MP105222PH



DMS plan mirror n.4 - RH mirror x12

MP103322DMS

DMS plan mirror n.5 - RH mirror x12


MP103324DMS



Colored plastic mirrors - Alu mirror x36 Ø22mm - Plastic mounting - Autoclavable - 7 colors

MP8122MPH

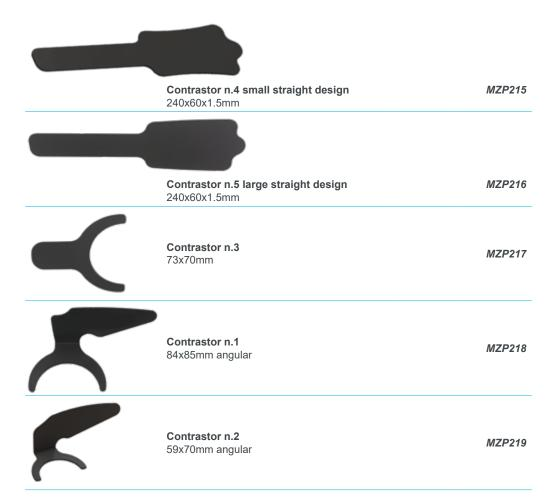
Micromirrors



Double sided photographic mirrors

10gm 5,5cm	TI coating	MZP511.
	Chromium coating	MZP512.
	Pure Reflect® coating	MZP516.
Occlusal surface adult		
8,3cm		
4,6cm 5,8cm	TI coating Chromium coating	MZP521.
	Pure Reflect® coating	MZP522.
Occlusal surface child	· ·	MZP526.
15,5cm	TI coating	M7D524
4cm 3,8cm	Chromium coating	MZP531. MZP532.
	Pure Reflect® coating	MZP536.
Vestibular surface		
15om		
5,6cm 3,2cm	TI coating Chromium coating	MZP541.
	Pure Reflect® coating	MZP542.
Thin lingual surface	. are noncer essaing	MZP546.
4cm 5.8cm	TI coating	
15.5cm	Chromium coating	MZP551. MZP552.
	Pure Reflect® coating	MZP556.
Large lingual surface		
15,5cm	TI coating Chromium coating	MZP561.
4cm 5cm	Pure Reflect® coating	MZP562.
Lateral shape	i and itempore documing	MZP566.
14,2cm	TI coating	
7,5cm 7cm	Chromium coating	MZP571. MZP572.
	Pure Reflect® coating	MZP572. MZP576.
Large occlusal surface		
14.20m		
8,5cm 7,5cm	TI coating	MZP581.
	Chromium coating Pure Reflect® coating	MZP582.
Extra large occlusal surface	rule Reliect Coating	MZP586.
Extra rarge occiusar surrace		


Contrastors



Mouth mirrors cone socket stem*



Micromirrors cone socket stem*



Accessories

	Accteon	
	XLStyle mirror handle EU stem XLStyle mirror handle CSS*	210.00XL 212.00XL
	Accteon	
	Design mirror handle EU stem Design mirror handle CSS* Design	210.00D 212.00D
=	New Control of the Co	
	Inox mirror handle EU stem	210.00
	A to the second	
	Inox hexagonal mirror handle	13313
	25 25 10 10 mm	
	Inox millimeter mirror handle	210.01
** (0	Accused	
\$\$ (0	Rotating holder for photographic mirrors	MZP214.
	Rotating holder for photographic mirrors Sterilization tray for photographic mirrors for 3 photographic mirrors or 2 photographic mirrors + 1 handle (sold empty)	MZP214. 233.19

^{*} USA, Canada, Spain, South Korea

^{*} USA, Canada, Spain, South Korea

DIAGNOSTIC INSTRUMENTS

instruments examination sets	182
Tweezers	183
Probes	184











Instrument examination sets



Examination set XLStyle handle

1x XL Style handle + 1x n.4 mirror, 1x probe, 1x COLLEGE tweezers

500.00XL.



Examination set Design handle

1x Design handle + 1x n.4 mirror, 1x probe, 1x COLLEGE tweezers

500.00D.



Care set XLStyle handle

1x XL Style handle + 1x n.4 mirror, 1x H.E.I. n°1 spatula, 1x probe, 1x COLLEGE tweezers

501.00XL.



Care set Design handle

1x Design handle + 1x n.4 mirror, 1x H.E.I. n°1 spatula, 1x probe, 1 COLLEGE tweezers


501.00D.

Tweezers

The state of the s	
COLLEGE tweezers - 15cm angulated	219.01
1 Asser	
COLLEGE tweezers - 15cm contra-angulated	219.02
Acres	
COLLEGE tweezers - 15 cm smooth	220.02.
Acres:	
COLLEGE tweezers - 15 cm satiny	220.02S.
A ACRES	
PERRY tweezers n.2 - 13cm serrated	222.02
Acres 1	
PERRY tweezers n.3 - 13cm serrated	222.03
Ann	
MERIAM tweezers - 16cm	227.00
B. Annual Conference of the Co	
FLAGG tweezers - 16cm	223.00
Access to the second se	
Self-locking tweezers - 15cm smooth	227.02
1200	
Self-locking tweezers - 15cm smooth with notching	227.04

184

Probes



The instruments presented above correspond to the XL Style handle version





RESTORATION INSTRUMENTS

Sealing spatulas & modelling	188
Amalgam & composite instruments	189
GingiProtect [®]	190
Gingival retraction & burnisher instruments	191
Cement spatulas	191











Sealing spatulas & modelling

/	The state of the s	
	WHITE (W.H.E) n.4 - Design handle	204.04D
/~~**		
	WILLIAM DIRIGO (W.D) n.4 - Design handle	205.04D
~	Access	
	Special (L.S.P.) n.5 ZRN* - XLStyle handle (picture) Special (L.S.P.) n.5 ZRN* - Design handle	208.05TXL 208.05TD
/~G	Access	
	Special (L.S.P.) n.6 - XLStyle handle (picture) Special (L.S.P.) n.6 - Design handle	208.06XL 208.06D
	9	
<u> </u>	Proximal surface composite - Design handle	199.00D
~ C	Access	
	HEIDEMANN (H.E.I.) n.1 - XLStyle handle (picture) HEIDEMANN (H.E.I.) n.1 - Design handle	193.01XL 193.01D
~	Access.	
	HEIDEMANN (H.E.I.) n.2 - XLStyle handle (picture) HEIDEMANN (H.E.I.) n.2 - Design handle	193.02XL 193.02D
~ C	Alloways	
	HEIDEMANN (H.E.I.) n.1 ZRN* - XLStyle handle (picture) HEIDEMANN (H.E.I.) n.1 ZRN* - Design handle	193.01TXL 193.01TD
	Access	
	HEIDEMANN (H.E.I.) n.2 ZRN* - XLStyle handle (picture) HEIDEMANN (H.E.I.) n.2 ZRN* - Design handle	193.02TXL 193.02TD

Amalgam & composite instruments

Amalgam & composite instruments

_		
	Amalgam double instrument BOYD WALLIS (B.W.) n.4 Design handle	206.04D
_		
	Amalgam double instrument WESCOTT n.22 Design handle	201.22D
/		
	Amalgam double instrument JLM 6 ED - Design handle	259.06D
/		
	Amalgam double instrument F.O.C. serrated double plugger - Design handle	173.01D
/		
	Amalgam double instrument F.O.C. smooth double plugger - Design handle	173.04D
	Access D	
Ø	Composite instrument ROMEROWSKI double plugger - XLStyle handle	404.04XL
/		
Ø	Composite instrument HOLLEMBACK 1/2-3 double plugger - Design handle	191.04D
	Composite instrument UWD / DISCOÏD CLEOÏD double plugger - Design handle	186.05D



GingiProtect® video

GINGIVAL RETRACTION INSTRUMENTS

- Effective protection and retraction of the marginal gum
- Direct and precise access to the margins





GingiProtect® double instrument - *L 3.2mm	261GPR2
GingiProtect® double instrument - *L 3.7mm	261GPR3
GingiProtect® double instrument - *L 4.3mm	261GPR4

Gingival retraction & burnisher instruments

	Double instrument for gingival retraction with saw edge Design handle	154.02D
~		
	Temporary cavity bottom instrument - Design handle	170.01D
	Temporary Cavity Bottom institument - Design Handle	110.015
	Double burnisher n.15 - XLStyle handle (picture) Double burnisher n.15 - Design handle	108.15XL 108.15D
^-	The state of the s	
	DARBY-PERRY double excavator - Design handle	162.00D
_		
	ASH double excavator - Design handle	164.16D

Cement spatulas

Assen	
Double cement spatula n.1 - XL handle (picture) Double cement spatula n.1 - Design handle	252.01XL 252.01D
Access	
Simple cement spatula n.18 ultra flexible	
XLStyle handle (picture)	246.18XL
Design handle	246.18D
\$ \$50000	
Simple cement spatula n.24 - XLStyle handle	248.24XL
Annual Control of the	
Simple cement spatula n.36 - Design handle	250.36D

PROSTHESIS INSTRUMENTS

impression trays n.1	194
Impression trays n.2	194
Half-impression trays	198
Other prosthesis instruments	198











Impression trays Prosthesis 194 Impression trays Prosthesis 195

Impression trays n.1 - Thin straight edges

UPPER





LOWER



STANDARD SIZE 1 61x47mm	3040.U1	STANDARD SIZE 1 55x47mm	3040.L1
STANDARD SIZE 2 64x51mm	3040.U2	STANDARD SIZE 2 60x49mm	3040.L2
STANDARD SIZE 3 66x53mm	3040.U3	STANDARD SIZE 3 72x54mm	3040.L3
STANDARD SIZE 4 69x57mm	3040.U4	STANDARD SIZE 4 75x57mm	3040.L4
STANDARD SIZE 5 71x60mm	3040.U5	STANDARD SIZE 5 76x59mm	3040.L5
STANDARD SIZE 6 73x62mm	3040.U6	STANDARD SIZE 6 78x61mm	3040.L6

Impression trays n.2 - Retentive edges

UPPER





LOWER





STANDARD SIZE 1 61x47mm	3041.U1	STANDARD SIZE 1 55x47mm	3041.L1
STANDARD SIZE 2 64x51mm	3041.U2	STANDARD SIZE 2 60x49mm	3041.L2
STANDARD SIZE 3 66x53mm	3041.U3	STANDARD SIZE 3 72x54mm	3041.L3
STANDARD SIZE 4 69x57mm	3041.U4	STANDARD SIZE 4 75x57mm	3041.L4
STANDARD SIZE 5 71x60mm	3041.U5	STANDARD SIZE 5 76x59mm	3041.L5
STANDARD SIZE 6 73x62mm	3041.U6	STANDARD SIZE 6 78x61mm	3041.L6

Half impression trays

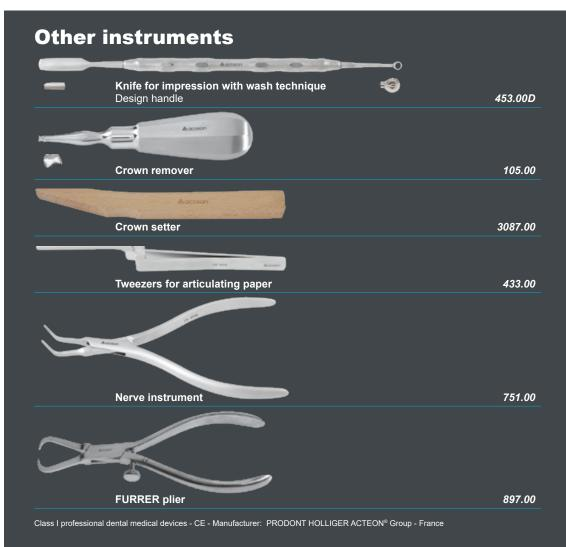






3040.L6S Half impression tray

Lower left pierced - 39x61m



PERIODONTIC INSTRUMENTS

Scalers	198
Graduated probes	199
Dr Roos periosteal elevator	199











Scalers



Graduated probes



Dr Roos periosteal elevator

3 IN 1 - ALL THE ADVANTAGES OF AN ELEVATOR, A RETRACTOR AND THE VISION OF AN EXCELLENT MIRROR!

- Retract soft tissues with osseous support
- The integrated mirror allows precise visual control of the surgical act during its realization



ENDOSURGERY INSTRUMENTS

Endosurgery Range	20
Endosurgery kits	204
Endosurgery instruments	20:











endosurgery



In today's world of minimally invasive solutions, the goal of dental treatment is to save the tooth before considering the extraction.

Manual instruments have a key role to play in endodontic micro-surgery; they need to fit the anatomical constraints of surgical sites in order to increase the chances of success of root canal retrofilling.

The Endosurgery Kit meets these requirements thanks to the well-adjusted instruments and micromirrors, providing clear and true image reflection and offering the benefits of the best optical chain from the microscope to the micro-mirror.

- 100% designed for apical micro-surgery
- Saving the tooth or the prosthetic reconstruction work
- Developed with 2 exclusive endodontists
- The best optical chain pre- & post-operative X-ray, Pure Reflect®

endosurgery essential



CHOOSING WHAT IS ESSENTIAL

- For practitioners who already have a standard surgery kit, we have gathered in one kit the 11 new instruments that are essential for apical endodontic microsurgery
- Finely adjusted instruments with adapted angulations to work in small cavities





CHOOSE A COMPLETE KIT DEPENDING ON YOUR LEVEL OF EQUIPEMENT

- The Integral Endosurgery Kit includes all the instruments of the Essential Endosurgery Kit, plus the standard surgery instruments
- Complete, ready-to-use kit compliant with the endodontic surgical protocol

230XL

231XL

Endosurgery kits



EndoSurgery Essential kit - 11 instruments

- · Mini-blade holder
- · Flap retractor
- Dual probe (periodontal probe and n.17 explorer)
- · Lucas curette
- Inflammatory tissue curette n.1 and n.2
- Pure Reflect® micromirror Ø3mm
- Pure Reflect® micromirror 7x2mm rectangular
- · Micro mirror dual handle
- Filling material spatula
- · Dual endo-plugger
- Dual plugger / burnisher instrument and mini-excavator

EndoSurgery Integral kit - 17 instruments



- · Mini-blade holder
- Flap retractor
- Dual probe (periodontal probe and n.17 explorer)
- · Lucas curette
- Inflammatory tissue curette n.1 and n.2
- Pure Reflect® micromirror Ø3mm
- Pure Reflect® micromirror 7x2mm rectangular
- · Micro mirror dual handle
- Filling material spatula
- · Dual endo-plugger
- Dual plugger / burnisher instrument and mini-excavator
- Blade holder
- XL handle + Mirror Pure Reflect® n.4
- Castroviejo needle holder with tungsten carbide jaws
- Lagrange scissors with tungsten carbide iaws
- 3-blade retractor kit
- · Perry tweezers

Endosurgery instruments



Surgical cassette (without instrument) 285x192x37 mm + 2 clips for scissors and needle-holder

233.20



Mini-blade holder - XLStyle handle 610.01XL



Flap retractor - XLStyle handle 407.16XL

Dual probe (periodontal probe + N°17 explorer) XLStyle handle

263.18XL



Lucas curette - XLStyle handle 135.87XL




Inflammatory tissue curette n.1 - XLStyle handle 412.07XL



Inflammatory tissue curette n.2 - XLStyle handle 412.13XL

Endosurgery instruments





EXTRACTION INSTRUMENTS

210
21
212
212
213
214
21
210
220
22
222











264.12

Dr Bernard syndesmotomes

STANDARD BLADE FINE BLADE





Dr. Bernard h	andle for removable blades	236.00
	Standard non removable blade n.0	237.00
	Standard removable blade n.0	235.00
	Standard non removable blade n.1	237.01
	Standard removable blade n.1	235.01
	Fine removable blade n.1	235.21
0	Standard removable blade n.2	235.02
	Fine removable blade n.2	235.22
\sim	Standard removable blade n.3	235.03
	Fine removable blade n.3	235.23
	Standard removable blade n.4	235.04
	Fine removable blade n.4	235.24
	Standard non removable blade n.5	237.05
	Standard removable blade n.5	235.05
	Fine removable blade n.5	235.25
	Standard removable blade n.6	235.06
	Fine removable blade n.6	235.26
	Standard removable blade n.7	235.07
6	Fine removable blade n.7	235.27
	Standard removable blade n.8	235.08
	Fine removable blade n.8	235.28
1	Standard removable blade n.9	235.09
	Fine removable blade n.9	235.29
	Standard non removable blade n.11	237.11
		235.11

Syndesmotomes



Syndesmotomes

	Dr Bernard syndesmotomes kit with 2 handles, 9 removable fine blades, 11 standard removable blades	241.02
	Aluminium box (empty)	242.00
	∆ аствол	
CHOMPRET plain handle	syndesmotome straight blade n.1	264.01
	&acteon .	
CHOMPRET plain handle	syndesmotome straight blade n.2	264.02
	Аостеол	
CHOMPRET plain handle	syndesmotome sickle blade n.3	264.03
	Accesson	
CHOMPRET plain handle	syndesmotome for wisdom teeth n.4	264.04
	Accreon	
	yndesmotome straight, fine olade (wide 1mm) - plain handle	264.10
Se Proph	Accreon	
	yndesmotome straight, fine olade (wide 2mm) - plain handle	264.11

Periotome syndesmotome curved, fine and flexible blade (wide 1mm) - plain handle

Removal blades elevator



Elevators luxators



Elevators

Elevators



2.5mm	156.63 White Apical 3mm
2.5mm	156.65 White Apical 3mm
156.52 3mm	156.66 Bein 3mm
156.53 Bein 5mm	156.67 Bein 4mm
156.55 4mm	156.69 Roy 3mm
156.57 5mm	156.76 Heidbrink apex 2mm
3mm	156.77 Heidbrink apex 2mm
156.61 3.5mm	156.78 Heidbrink apex 2mm

Elevators Extraction 214

Kopp elevators



The Kopp elevators have a sharp edged helical groove that follows the root tip down and around cutting the ligament. there is a natural cutting action as the elevator moves apically.

Perfect for rotating around the root.



Kopp elevator left oriented

156.40



Kopp elevator right oriented

156.41

Other elevators



Elevator ergonomic handle

159.79



COUPLAND elevator

156.84



156.86



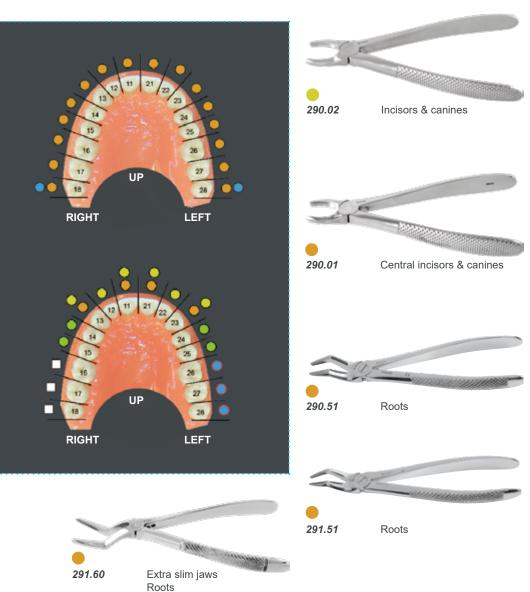
VIGNAL bayonet elevator

149.01

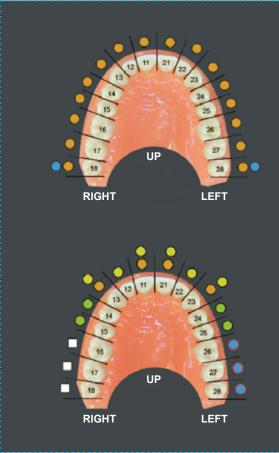


Forceps super-grip beak (adult)

Upper









Forceps super-grip beak (adult)

LEFT

Lower



RIGHT







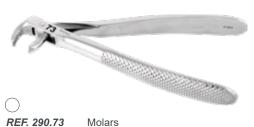










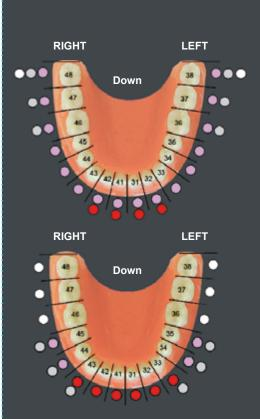


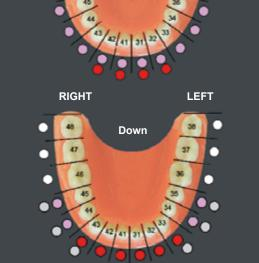
Manufacturer: PRODONT HOLLIGER ACTEON $^\circ$ Group - France



Wisdoms

REF. 290.79





Syndesmotome forceps (adult)



Lower roots 290.23



Upper 290.24



Lower 290.25

Standard forceps (child)



Lower - Premolars 291.13



Lower - Molars 291.22



Lower - Roots 291.33



Lower - Incisors & Canines 291.38



Upper - Roots 291.29

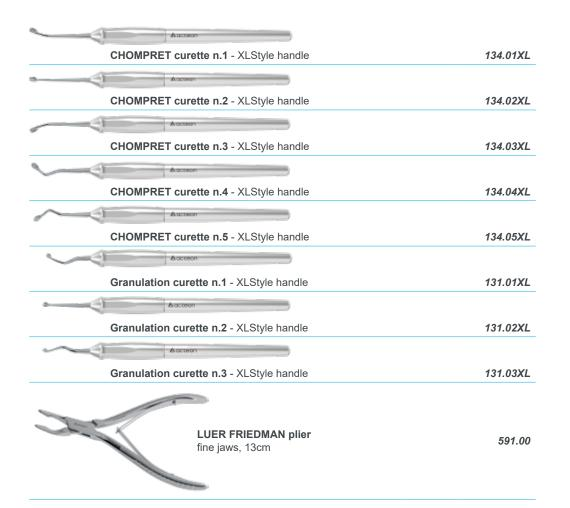


Upper - Incisors 291.37



Upper - Molars 291.39

Curettes



L 3.8mm	L 3.2mm	
	HEMINGWAY curette n.0 - XLStyle handle HEMINGWAY curette n.0 - Design handle	135.00XL 135.00D
	L 2.8mm	
L 2.8mm	HEMINGWAY curette n.1 - XLStyle handle HEMINGWAY curette n.1 - Design handle	135.01XL 135.01D
_	L 3.2mm	
Ĺ 3.2mm	HEMINGWAY curette n.2 - XLStyle handle HEMINGWAY curette n.2 - Design handle	135.02XL 135.02D
_	≜ocrass L 3.3mm	
L 3.3mm	HEMINGWAY curette n.3 - XLStyle handle HEMINGWAY curette n.3 - Design handle	135.03XL 135.03D
^	Access Access	
	LUCAS curette n.85 - XLStyle handle LUCAS curette n.85 - Design handle	135.85XL 135.85D
^	Accum	
	LUCAS curette n.86 - XLStyle handle LUCAS curette n.86 - Design handle	135.86XL 135.86D

The instruments presented above correspond to the XL Style handle version

SURGERY INSTRUMENTS

Goldman Fox scissors	226
Metzenbaum scissors	227
Scissors	227
Tweezers	228
Forceps	229
Needle-holders	230
Scalpels	231











Goldman Fox scissors

8	Gum scissors curved - 11cm	620.01
8	GOLDMAN FOX scissors curved, fine and sharp - 10.5cm	622.00
8	GOLDMAN FOX scissors TC* curved, fine and sharp - 10.5cm	622.00TC.
8	GOLDMAN FOX scissors straight, fine and sharp - 10.5cm	621.00
8	GOLDMAN FOX scissors TC* straight, fine and sharp - 10.5cm	621.00TC.
8	GOLDMAN FOX scissors straight, micro - 9cm	623.00
8	GOLDMAN FOX scissors straight, sharp - 11cm	625.00
78	GOLDMAN FOX scissors curved, sharp - 9cm	624.00

Class I professional dental medical devices - CE - Manufacturer: PRODONT HOLLIGER ACTEON® Group - France

8	METZENBAUM scissors TC* straight - 14cm	651.00TC
8	METZENBAUM scissors curved - 14cm	652.00
8	METZENBAUM scissors TC* curved - 14cm	652.00TC

Scissors

8	Scissors straight, sharp - 13cm	654.00.
8	Scissors curved, sharp - 13cm	655.00
8	LAGRANGE scissors TC* - 11.5cm	636.00TC

CASTROVIEJO scissors TC*

647.02TC

Curved - 12cm


Metzenbaum scissors

^{*} Tungsten carbide

^{*} Tungsten carbide

Tweezers

Tweezers




Forceps

	Backhaus field forceps - 9cm	707.00
200	Backhaus field forceps - 11cm	708.00
	LUER FRIEDMAN plier fine jaws, 13cm	591.00
8	MOSQUITO haemostatic forceps curved - 12cm	724.01
8	HALSTEAD-MOSQUITO Haemostatic forceps, straight - 12cm	723.00
2	HALSTEAD-MOSQUITO Haemostatic forceps, curved - 12cm	724.00
8	HALSTEAD-MOSQUITO Haemostatic forceps, curved - 12cm	726.00


231

615.15

Forceps



Needle-holders



^{*} Tungsten carbide

Scalpels

Scalpels

Superintendent of the second o	
n.4 BARD PARKER scalpel handle for disposable sterile blade with plastic shield safety lock	600.04
Sterile blade n.23 x1 for n.4 Bard Parker handle	615.23
Accreer	
XLStyle blade holder for easy grip and roll	610.00XL
Addreson cc-wire	
Economic standard handle	601.03
Sterile blade n.11 x100	615.11

Class I professional dental medical devices - CE - Manufacturer: PRODONT HOLLIGER ACTEON® Group - France

Sterile blade n.15 x100



IMPLANTOLOGY INSTRUMENTS

Angulated convex osteotomes	234
Angulated concave osteotomes	23
Stop & assembly tool	236
Implantology cassette	236
Retractors	237
Scissors	238
Needle-holders	238
Mallet	239
Bone curette	239
Pilars instrument	239
Dr Roos periosteal elevator	240
Elevators	240
Surgical tweezers	241
Implant Remover kit	242





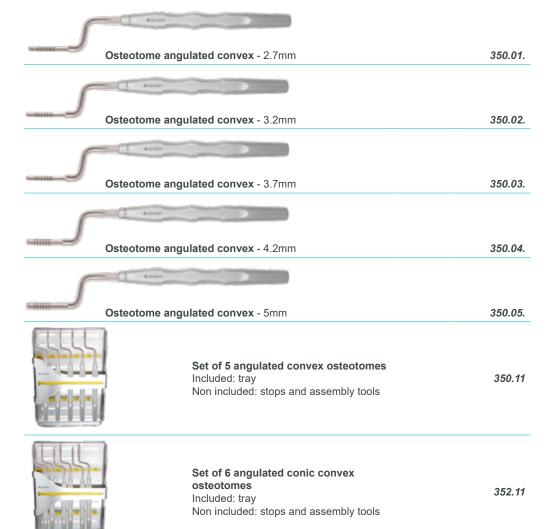




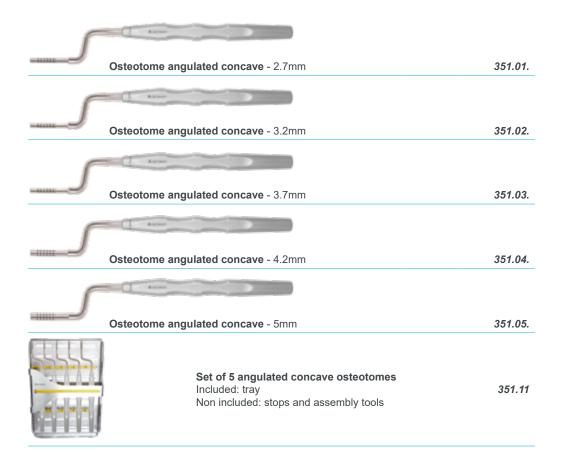


Osteotomes

Angulated convex osteotomes



Angulated concave osteotomes




360XL

Stop & assembly tool

	Stop for osteotome - 2.3mm	200.00
	Stop for osteotome - 2.7mm	200.11
•	Stop for osteotome - 3.2mm	200.12
•	Stop for osteotome - 3.7mm	200.13
•	Stop for osteotome - 4.2mm	200.14
	Stop for osteotome - 5mm	200.15
	Assembly tool	200.20

Implantology cassette



Implantology cassette

- Mirror handle
- College satin tweezers
- Adson tweezers
- n°6 Probe
- CK6 scaler
- Hemingway bone curette
- Scalpel handle
- H.E.İ. N°1 spatula
- Bone spoon
- Castroviejo needle-holder straight jaws
- Joseph scissors
- Contraangulated retractors
- Luxator elevator
- Sterilization tray

Retractors



FARABOEUF retractors - 12cm - x2

151.00

237



Contra-anguled retractor

151.03



DAUTREY retractor - 13cm

151.02



DAUTREY retractor - 14cm

151.01

Scissors



LAGRANGE scissors TC* - 11.5cm

636.00TC



CASTROVIEJO scissors TC* Curved - 12cm

647.02TC



METZENBAUM scissors TC* straight - 14cm

651.00TC



METZENBAUM scissors TC* curved - 14cm

652.00TC

Needle-holders



CASTROVIEJO needle-holder TC* straight - 15cm

747.01TC



CASTROVIEJO needle-holder TC* curved - 15cm

747.02TC

Mallet



POLITZER teflon mallet - 18cm - 150g

213.02

Bone curette



Drs Aubazac bone curette - XL Style handle

407.10XL

Pilars instrument



Pilars instrument - Design handle

206.10D

^{*} Tungsten carbide

Dr Roos periosteal elevator

3 IN 1 - ALL THE ADVANTAGES OF AN ELEVATOR, A RETRACTOR AND THE VISION OF AN EXCELLENT MIRROR!

- Retract soft tissues with osseous support
- The integrated mirror allows precise visual control of the surgical act during its realization



Elevators



Surgical tweezers



Class I professional dental medical devices - CE - Manufacturer: PRODONT HOLLIGER ACTEON® Group - France



implant remover



Screw and implant extraction kit

 Less traumatizing in implant surgery, they minimize the osseous losses by avoiding bone drilling and surgery during the extraction of an implant.

 Both left and right extractors are screwed and unscrewed alternatively into the implant to gradually separate it from the bone.





SCREW EXTRACTION


Broken screw removal may be caused by: Excessive tightening force Wear



IMPLANT EXTRACTION

Complications that may require an implant removal:

- No osteointegration / loss of osteointegration
- Positional anomalie of the implant
- Periimplantitis generating a bone loss



ACTEON® INSTRUMENTS 244 ACTEON® INSTRUMENTS 245

ORTHODONTIC INSTRUMENTS

Alginate mixer 246

Pliers & orthodontic instruments 247













Mixes all your alginates in 5 seconds without bubbles

- Ecological
- Simple
- Fast
- Hypoallergenic

WARRANTY: 18 MONTHS

Weight: 18kg

Dimensions: 20x24x30cm

Alginate mixe	r	
with 4 bowls, 1	dosing bottle, 1 spatula, 1 mixer	

3055.00



Bowl for alginate mixer 3055.01



Spatula for alginate mixer 3055.02



Dosing bottle for alginate mixer 3055.03

....

Pliers Orthodontics 247

Pliers & orthodontic instruments

	MALLOTHY plier - 12.5cm Wire and clasp bending pliers	877.00
	ANGLE plier - 12cm	876.00
I saw	ADAMS plier - 12cm	875.00
	ADERER plier - 12cm jaw: 0.9mm	881.00
	Sharp-cutting plier - Side snippers	832.00
8	Crown scissors curved jaws, smooth - 9cm	811.00
9	Crown scissors straight jaws, smooth - 9cm	810.00
Satin orthodo with flat streak	ntic tweezers ed jaws for brackets	224.01.
	ntic tweezers e jaws for tubes	224.02.

ACCESSORIES

Sterilization cassettes	250
Endodontic supports	251
Trays	251
Ultrasonic cleaners	252
Burners	253











Sterilization cassette Accessories 250 Endodontic supports & Trays Accessories 251

Sterilization cassettes



Easy clip tray (empty) 180x136x30mm 8 instruments - Material: PSU 90g

233.30



Surgical cassette (empty) 285x192x37mm + 2 clips for scissors and needle-holder

233.20

233.19



ImplantRemover sterilization tray (empty) 300.02



Sterilization tray for 3 photographic mirrors or 2 photographic mirrors + 1 handle (sold empty)



Stainless steel tray with silicone 8 locations - 180x130x25mm



Stainless steel tray with silicone
10 locations - 180x130x25mm
233.14

Endodontic supports



Green endodontic support 8 locations

3121.10



Blue endodontic support 8 locations

3121.11

Trays



Tray - 20x10cm Customize your trays with laser etching starting from 20 pcs.

233.10



Tray - 20x15cm Customize your trays with laser etching starting from 20 pcs.

233.15

- Hygienic Aluminum control panel
- Silent PEHD cover
- Stainless steel Structure / 2 years guarantee
- Waterproof switch



Ultrasonics cleaner 5L 280x180x260mm - Usable volume 3.2L	PH500N
Ultrasonics cleaner 5L - beaker 280x180x260mm - Usable volume 3.2L	PH500NB
Ultrasonics cleaner 5L - 20-60°C 280x180x260mm - Usable volume 3.2L	PH500CN
Ultrasonics cleaner 5L - 20-60°C - beaker 280x180x260mm - Usable volume 3.2L	PH500CNB

protorch 4

Mini rechargeable gas torch

PRECISE AND ADJUSTABLE FLAME

- 25ml
- Butane
- 1h20 autonomy
- 1300°C / 2372°F





PROTORCH 4 burner 20mB - 16.5th

FU31/0404



MINIFLAM gas cartridge - 400ml - x10

FU47-1603



AIRHOLY® warm air burner

FU37/2000R



HYGIENE & DISINFECTION

RISKONTROL® Disposable tips	258
SEPTOL® Aspiration	264
SEPTOL® Rotative	265
SEPTOL® Instruments enzymatic	266
SEPTOL® Empreinte	267
SEPTOL® Savon doux	268
SEPTOL® Spray	269







METALLIC TIPS

DID YOU KNOW?

It is impossible to clean correctly the inside of reusable tips due to the presence of biofilm.⁽¹⁾



- Not effective cleaning of reusable tips in the long-term.
- Hygiene maintenance takes time between two patients.

With regard to cleaning and sterilization, disposable tips were found to be more acceptable in clinical use than metal tips.(1)

(1) M.Inger, V.Bennani, M.Farella, F.Bennani, RD.Cannon. Efficacy of air/water syringe tip sterilization. Australian Dental Journal 2014;59:87-92 - R. Puttaiah et al. Rationale for using single-use disposable air/water syringe tips. Compendium. 1999;20(11):1056-1069

riskontrol

Disposable tips

YOUR DAILY ROUTINE







- Save time & money
- Ensure your clinical protection
- Protect your patient
- Meet your expectations for your different procedures
- Easily reach difficult-to-access areas
- Avoid risk of ingestion

(2) ML Silva, M. Zumpe, J. Lespinasse, M. Aulois-Griot. Cost comparison of reusable and disposable air/water syringe tips in a large French teaching hospital. Swiss Dental Journal 2017

universal solution

Match with your air/water syringe

RISKONTROL® adapters are available for more than 150 types of dental chairs.









RISKONINOL	Non-sterile orange/mandarine tips x 250	201 701
RISKONTROL	Non-sterile grey/liquorice tips x 250	201 702
RISKONTROL	Non-sterile green/anise tips x 250	201 703
RISKONTROL	Non-sterile purple/black currant tips x 250	201 704
NOXONINOL	Non-sterile white/mint tips x 250	201 700



Protect entirely your air/water syringe thanks to the plastic sheath



Non-sterile white tips x 100 - with plastic sheath	201 751
Non-sterile blue tips x 100 - with plastic sheath	201 750





RISKONTROL	Non-sterile white tips x 250	201 664
RISKONI NOL	Non-sterile blue tips x 250	201 665
RISKONTROL	Non-sterile yellow tips x 250	201 666
RISKONTROL	Non-sterile green tips x 250	201 667
RISKONTROL	Non-sterile pink tips x 250	201 668

Class I medical devices - CE - Manufacturer: PRODUITS DENTAIRES PIERRE ROLLAND - ACTEON® Group - France





Choose a totally sterile workflow



Sterile disposable tips x 96 - sterilized with ethylene oxide

201 770

Class Is medical device (GMED) - CE 0459 - Manufacturer: PRODUITS DENTAIRES PIERRE ROLLAND - ACTEON® Group - France

Adapters for air/water syringe

The Riskontrol® range includes different adapters able to equip about a large number of dental chairs.

The adapters are delivered with 1 protective cap and, depending on the types, with a replacement O-ring to ensure optimal functioning of your syringe.

Contact your area dealer to determine the correct adapter for your dental chair.

ADEC INOX (NV)	200 195	ADEC NEW (NV)	200 205
BELMONT NEW (NV)	200 158	CAS INOX (NV)	200 198
CASTELLINI LOGO NEW (NV)	200 184	CASTELLINI V (NV)	200 163
CEFLA INOX (NV)	200 197	D.C.I. (NV)	200 152
DENTALEZ (NV)	200 164	ENGLE (NV)	200 194
FA E (NV)	200 165	FA E2 (NV)	200 166
FA C (NV)	200 167	FA C2 (NV)	200 168
FA S1 (NV)	200 182	FLEX (NV)	200 169
GNATUS INOX (NV)	200 149	KAVO C (NV)	200 171
KAVO DB (NV)	200 157	KAVO E (NV)	200 172



Find the adapter that matches perfectly with your equipment in our adapters guide



Adapters guide

Cleaning / Disinfection Hygiene & Disinfection 264 Cleaning / Disinfection Hygiene & Disinfection 265

septol aspiration

Cleaning and disinfection of suction systems in a dental environment.

Microbiological properties

- Bactericidal* according to EN 13727/EN 14561 in 15min, 1%.
- Yeasticidal* according to EN 13624/EN 14562 in 15min, 1%.
- Tuberculocidal* according to EN 14348/EN 14563 in 60min,1,6%.
- Active on enveloped viruses* according to EN 14476/EN 17111 in 15min, 2%.

Instructions for use

Concentrated solution. Prime the associated pump before first use. Dilute at 2% (40ml for 2 litres of water). Rinse the suction system with the diluted solution and aspirate the diluted solution. To achieve efficacy, 15 minutes minimum are required. The solution can be left in the system overnight. To complete the treatment, fill the suction system with at least 1 litre of tap water and aspirate to rinse the suction system. Change the diluted solution at least once per day. Any prolonged exposure to a high temperature (> 35°C) may lead to a change in the colour without altering the antimicrobial performance. Scientific dossier (efficacy, compatibility, etc.) available on request.

Septol[™] Aspiration

5 liter-bottle with a 20cc dosing pump

268 297

Class IIa Medical device (GMED) - CE0459 - Manufacturer: DMD - France Distributed by: PRODUITS DENTAIRES PIERRE ROLLAND - ACTEON® Group - France

Available for sale until stock clearence



septol rotative

Ready-to-use, detergent disinfectant solution for the treatment of burs, rotary and canal instruments prior to sterilisation.

Microbiological properties

- Bactericidal* according to EN 13727/EN 14561 in 5min.
- Yeasticidal* according to EN 13624/EN 14562 in 5min.
- Tuberculocidal* according to EN 14348/EN 14563 in 60min.
- Active against enveloped viruses* according to EN 14476/ EN 17111 in 15min.

Instructions for use

Ready-to-use solution. Pour Septol™ Rotative into a dip

tank. Do not dilute. Totally immerse the instruments into the solution, cover and leave to soak. Comply with the minimum contact time of 5 minutes. Remove the instruments from the solution. Thoroughly rinse treated medical devices with tap water to remove all traces of product and organic soiling. Properly dry the instruments and prepare them for sterilisation. Replace the solution as soon as it is visibly soiled and at least once per day to maintain the effectiveness of the product.

Scientific dossier (efficacy, compatibility, etc.) available on request.

Septol™ Rotative

268 305

2 liter-bottle

Septol™ Rotative immersion tank

268 326

Class IIb Medical device (GMED) - CE0459 - Manufacturer: Laboratoires Anios - France Distributed by: PRODUITS DENTAIRES PIERRE ROLLAND - ACTEON® Group - France

Available for sale until stock clearence



^{*} dirt conditions

^{*} dirt conditio

Cleaning / Disinfection Hygiene & Disinfection 266 Cleaning / Disinfection Hygiene & Disinfection

septol instruments enzymatic

Cleaning and disinfection of dental instrumentation before sterilisation



Microbiological properties

- Bactericidal* according to EN 13727/EN 14561 in 5min, 0.5%.
- Yeasticidal* according to EN 13624/EN 14562 in 5min, 0.5%.
- Active on enveloped viruses* according to EN 14476/EN 17111 in 15min, 0.5%.

Instructions for use

Concentrated solution. Use for soaking and ultra-sonic bath at a required solution, respecting the minimum contact time. Totally immerse the medical device. Keep the soaking bath covered during the contact time. Brush if visible soiling is present. Thoroughly rinse treated medical devices with tap water to remove all traces of product and organic soiling. Replace the solution as soon as it is visibly soiled and at least once per day to maintain the effectiveness of the product.

Scientific dossier (efficacy, compatibility, etc.) available on request.

Septol™ Instruments Enzymatic

1 liter-bottle with a dosing pump

268 291

Septol™ Instruments Enzymatic immersion tank

268 375

Class IIb Medical device (GMED) - CE0459 - Manufacturer: Laboratoires Anios - France Distributed by: PRODUITS DENTAIRES PIERRE ROLLAND - ACTEON® Group - France

Available for sale until stock clearence

septol empreinte

Concentrate disinfectant liquid for impressions

SEPTOL™ Empreintes is an aldehyde-free concentrated disinfectant with a wide range of action prepared and tested in compliance with new harmonised European disinfection regulations. SEPTOL™ Empreintes has been designed for



267

high-level, rapid disinfection of impressions (addition and condensation), in silicone, alginate, polyether and polysulphur: the impressions remain unaltered, have no significant dimensional change and are compatible with plasters.

Use

Immediately after taking the impression, rince the impression under running water for 30 seconds. Inspect the impression to make sure that all visible contamination has been removed. In case of visible contamination repeat rinsing. Place the impression for 10 minutes in a 1% solution bath of SEPTOL™ Empreintes to be added to every litre of water). Remove the impression from the bath and rinse it thoroughly. Follow recommended immersion times as suggested. Replace the disinfectant solution every day, and in any case never disinfect more than 40 impressions with the same salution, in the day. Replace solutions immediately if there is visible contamination (blood, saliva or organis tissue) and/or if the colour/odour of the disinfectant solution changes, as this may interfere with its disinfectant action. Unused disinfectant solutions will remain stable for 7 days if stored in a sealed plastic container (HDPE, GPPS, ABS, PP and PMMA) away from light and heat.

Range of action

Efficacy (microorganisms)	Reference standard	Concentration	Reaction time (minutes)
Bactericidal (S.aureus, P.aeruginosa, E.hirae)	EN 13727	1%	10
Yeasticidal (C.albicans)	EN 13624	1%	10
Tuberculocidal (M.terrae)	EN 14348	1%	10
Virucidal against enveloped viruses including HIV, HBV, HCV	EN 14476	1%	10

 Septol™ Empreintes
 268 322

 1 liter-bottle
 268 325

 Septol™ Empreintes immersion tank
 268 325

Class IIa medical device (GMED) - CE 0459 - Manufacturer: PRODUITS DENTAIRES PIERRE ROLLAND - ACTEON® Group - France

Available for sale until stock clearence

Cleaning / Disinfection Hygiene & Disinfection 268 Cleaning / Disinfection Hygiene & Disinfection 269

septol

savon doux

septol savon doux

Gentle Hand Wash

Recommended for frequent hand hygiene.

pH neutral formulation enriched with moisturizing glycerine and emollients.

Dermatologically tested. Suitable for sensitive skin.



^{*}Accessories available separately

Available for sale until stock clearence



septol spray

Disinfection of previously cleaned, nonimmersible, non-invasive, alcohol-resistant medical devices

Microbiological properties

Ready to use solution.

- Bactericide in 5min, 20°C (EN 13727, EN 13697).
- Active against MRSA in 5min, 20°C (EN 13727).
- Yeasticide in 5min, 20°C (EN 13624, EN 13697).
- Mycobactericide in 15min, 20°C (EN 14348).
- Fungicide in 15min, 20°C (EN 13624, EN 13697).
- Active in accordance with EN 14476 in 1min, 20°C, against HIV-1, PRV (surrogate of HBV), BVDV (surrogate of HCV), Vaccinia virus, Herpesvirus.

Instructions for use

Ready to-use solution for professional use. Use on previously cleaned medical devices (MD). Spray on the areas to be treated until they are totally moistened. Apply in sufficient quantity (6ml/m², i.e. approx. 10 sprays). Make sure thatthe MD remain damp throughout the period of action. Respect the indicated contact time for the required antimicrobial activity. Thoroughly rinse the treated areas intended to come into contact with skin with tap water. For the frequency of use, refer to the hygiene plan in place. Remarks: Before application, check compatibility of the surfaces treated with alcohol. Electrical devices being disinfected must be switched off. Scientific dossier (efficacy, compatibility, etc.) available on request

Septol™ Spray 750 ml with a foaming spray	268 301
---	---------

Septol™ Spray
5 liter-bottle with tap
268 300

Class IIa Medical device (GMED) - CE0459 - Manufacturer: Laboratoires Anios - France Distributed by: PRODUITS DENTAIRES PIERRE ROLLAND - ACTEON® Group - France Available for sale until stock clearence



This product is covered by the regulation on cosmetics products

PROSTHETICS & RESTORATIVE

EXPASYL™ / EXPASYL™ EXACT	272
CAV-hycal [™]	276
COOLSIN™ plus	276
PR SCELL™ Glass-ionomer	277
PR BOND™	277
PR ETCH™	278
QUICK'N POST™	279
KITE SURF™	280
CHROMALG'X™	284
ORTHOFAST™	284
PRALG'X™	285









expasyl





Enhance your impression accuracy

A TRIPLE ACTION

1 ASTRINGENT EFFECT

Prosthetics & Restorative

helps to completely dry the sulcus with no blood or fluids.

2 OPEN THE SULCUS

effectively with no pain or damage to tissues thanks to the viscosity carefully calculated with our clinical expertise.

3 PRESERVE EPITHELIAL ATTACHMENT*

for a reduced risk of gingival recession and bone resorption.

* Canula must not be inserted into the sulcu

EXPASYL™ PASTE USED BY EXPERTS

97% of Expasyl™ paste users **would recommend** this product to a colleague**

93% of Expasyl™ paste users say that **the sulcular** opening obtained with the product **is ideal** for impression taking**

94, of Expasyl™ paste users find that the application is very easy**

WHY CHOOSE EXPASYL™ RETRACTION PASTE?

Compared to traditional cords, Expasyl™ paste preserves gingival tissues and epithelial attachment.⁽¹⁾

Expasyl™ paste generates pressure 1.7 to 9.2 times greater than other retraction paste available on the market. (2)

ENSURE COMPLETE SUCCESS OF YOUR PROSTHETIC RESTORATIONS



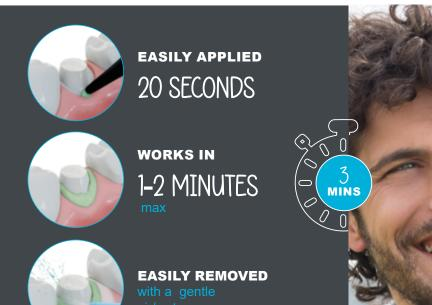




entist - France

Expasyl™ paste allows full access to emergence profile to guarantee the most natural finish

ATRAUMATIC SULCULAR OPENING



⁽¹⁾ Bennani V, Aarts JM, He LH. A comparison of pressure generated by cordless gingival displacement techniques. J Prosthet Dent. 2012 June;107(6):388-92.

⁽²⁾ Klettle T, Schulte C. Force required to displace Pastes and gels for Gingival retraction. 2012 AADR Annual Meeting (Tampa, Florida) – Poster Session ID 1364.

Prosthetics & Restorative 274

expasyl exact

Gingival retraction



Expasyl™ Exact x 50 261 011

Expasyl™ Exact x 20 261 010

Universal applicator gun

260 920

expasyl



Expasyl™ Minikit
with 6 capsules + 12 straight cannulas
+ 1 applicator

294 100



Capsules, strawberry flavour x 20 261 001

Capsules x 20 **261 030**



Pre-bent cannulas x 40 261 045

Pre-bent cannulas x 100 261 015




Straight cannulas x 40 261 040

Straight cannulas x 100 261 005



Manual applicator 260 900



Sealing, Etching, Bonding Prosthetics & Restorative 276 Sealing, Etching, Bonding Prosthetics & Restorative 277

cav-hycal

Light-curing, radiopaque one-component material containing calcium hydroxide

Indications

Indirect pulp capping Lining under all filling materials

Advantages

- Effective protection of the pulp
- Ready-to-use one-component material
- Time-saving light-curing and direct application from the syringe
- · High level of acid-resistance, protection when applying the total-etch technique
- Supports the formation of tertiary dentine

CAV-Hycal™

2 x 2ml syringes and 20 disposable tips

213 876

Class IIa medical device (MEDCERT) - CE 0482 - Manufacturer: MP Medical Product - Germany Distributed by: PRODUITS DENTAIRES PIERRE ROLLAND - ACTEON® Group - France

coolsin plus

Self-cure resin for temporary bridges and crowns

Indication

Temporary crowns and bridges

Properties

- Natural and aesthetic shades
- Flexural strength > 100 MPa
- Very thin oxygen inhibition layer
- Easy finishing & polishing



1 double cartridge of 50ml, 10 single-use mixing tips

201 070

COOLSIN[™] Plus mixing tips x 100

200 073

Class IIa medical device (TUV Rheinland) - CE 0197 - Manufacturer: G-Pharma - France Distributed by: PRODUITS DENTAIRES PIERRE ROLLAND - ACTEON® Group - France



pr scell glass ionomer

Cementation of crowns, bridges and inlays

Properties

- Excellent handling properties
- Low film thickness
- Less moisture sensitivity during the initial setting stage
- Prolonged working time
- · It releases fluoride
- Radiopaque

Complies with ISO 9917-1

"Dentistry - Water-based cements - Part 1: Powder/liquid acid-base cements"

Composition

- Powder: fluoroaluminosilicate glass, excipients
- Liquid: acrylic acid and tricarboxylic acid copolymers, excipients

PR SCELL™ Glass-Ionomer

15g of powder, 8ml of liquid, 1 powder spoon

213 770

Class IIa medical device (GMED) - CE 0459 - Manufacturer: PRODUITS DENTAIRES PIERRE ROLLAND - ACTEON® Group - France Available for sale until stock clearence

pr bond

Light & dual-cure desensitizing bonding system

Properties

- Light & dual cure: Used alone, Part A is a light-cure bonding. When mixed with Part B (activator), the bonding system become dual-curing
- Shear strength: ~ 13 Mpa
- No post-operative sensitivity

PR BOND™

2 bottles of liquid (5ml adhesive + 5ml catalyst)

Class IIa medical device (TUV Rheinland) - CE 0197 - Manufacturer: G-Pharma - France

200 948





Distributed by: PRODUITS DENTAIRES PIERRE ROLLAND - ACTEON® Group - France

Sealing, Etching, Bonding Prosthetics & Restorative 278 Sealing, Etching, Bonding Prosthetics & Restorative 279

pr etch

Etching gel for the surface treatment of enamel and dentin

Properties

- Thixotropic gel: remains in place on the tooth but rinses off easily and quickly, without leaving residues
- Blue color for a good contrast

Composition

38% phosphoric acid


PR ETCH™

4 x 1.5g syringe of gel, 10 disposal needle tips applicators

200 322

pretch

Class IIa medical device (TUV Rheinland) - CE 0197 - Manufacturer: G-Pharma - France Distributed by: PRODUITS DENTAIRES PIERRE ROLLAND - ACTEON® Group - France



quick'n post

Glass fiber endodontic posts and drills

Indication

Posts for dental reconstruction, particularly for teeth with little or no remaining crown tissue

Properties

- Translucent glass fiber
- Conical-cylindrical shape respecting the shape of the root canal
- · Highly resistant: modulus of elasticity similar to dentin
- · Retentive surface: highly adhesion with cements
- Radiopaque
- Biocompatible
- Single use [posts]
- · Easy to identify thanks to its coloured central axis
- Easy to remove, if clinically required, its coloured soft micro-fiber filament permits to guide instruments for drilling it

Composition

- Post: composite reinforced with glass fiber (≈ 70% in vol) in an epoxy resin matrix
- · Drill: stainless steel

QUICK'N POS Kit: 15 posts (S		ize 2 x5, size 3 x5) + 3 drills					251 185
		Posts size 0 x 10 inferior incisors (refill only)					251 189
		Posts size 1 x 10 inferior incisors and first superior premolars				251 186	
		Posts size 2 x 10 inferior incisors and first superi	or premol	ars			251 187
		Posts size 3 x 10 inferior incisors and first superior premolars				251 188	
		Drill size 0 x 1					251 181
(t		Drill size 1 x 1					251 182
		Drill size 2 x 1					251 183
1		Drill size 3 x 1					251 184
	OTHORIN E	2007.0175 ()					I
	QUICK'N F	POST SIZE (mm)	0	1	2	3	
	MAXIMUM	DIAMETER	1.20	1.40	1.60	1.80	
	MINIMUM	DIAMETER	0.70	0.80	0.80	0.90	
	CONICITY	(%)	0.04	0.05	0.066	0.08	



LENGHT



Impression material Prosthetics & Restorative 280 Impression material Prosthetics & Restorative 281

kite surf putty soft

Addition silicone for precision impressions

Indication

Dual mixture impression (1 step), wash technique impression (2 steps) or triple viscosity impression

Properties

- Hvdrophilic
- High viscosity
- Time management (snap-set effect)
- Bubble gum flavour

Kite Surf™ Putty Soft Normal Setting(1)

1 x 300ml jar of base, 1 x 300ml jar of catalyst, 2 spoons

Kite Surf™ Putty Soft Fast Setting(1)

1 x 300ml jar of base, 1 x 300ml jar of catalyst, 2 spoons

281 300



Addition silicone for precision impressions

Indication

Dual mixture impression (1 step), wash technique impression (2 steps) or triple viscosity impression

Properties

- Hydrophilic
- High viscosity
- Time management (snap-set effect)
- Bubble gum flavour
- Cartridges compatible with the most common mixing machines

Kite Surf™ Putty Soft XL Normal Setting(1)

2 x 380ml XL cartridges (base and catalyst); 20 mixing tips and 270 012 2 locking rings

Kite Surf™ Putty Soft XL Fast Setting(1)

2 x 380ml XL cartridges (base and catalyst); 20 mixing tips and 2 locking rings

Kite Surf™ XL mixing tips(2) x 50 281 524





Composition

Polyvinylsiloxane, silica, excipients

281 100

Composition

Polyvinylsiloxane, silica, excipients

270 004

kite surf heavyxL

Addition silicone for precision impressions

Indication

For filling impression trays when using the double-mixing technique **Properties**

- · Heavy bodied consistency, fast setting
- · Cartridges compatible with the most common mixing machines

Kite Surf™ Heavy XL⁽¹⁾

2 x 380ml XL cartridges (base and catalyst); 20 mixing tips and 2 locking rings

Kite Surf™ XL mixing tips(2) x 50



excipients

Composition Polyvinylsiloxane, silica, catalyst,

270 005

281 524

kite surf regular

Addition silicone for precision impressions

Indication

- · Corrective impression in the dual mixture technique (suitable for injection)
- · Single-phase impression with individual impression carrier

Properties

- Medium viscosity
- Total setting time: 5min 30s



Composition Polyvinylsiloxane. silica, catalyst, excipients

Kite Surf [™] Regular Normal Setting ⁽¹⁾ 2 x 50ml cartridges (base and catalyst) and 12 mixing tips	281 380
Kite Surf™ Regular mixing tips ⁽²⁾ x 48	281 542
Kite Surf™ oral tips ⁽²⁾ x 96	281 538
Kite Surf™ applicator ⁽²⁾	281 532

(1) Class I medical devices - CE - Manufacturer: PRODUITS DENTAIRES PIERRE ROLLAND - ACTEON® Group - France (2) Class I medical devices - CE - Manufacturer: PHASE - Italy - Distributed by: PRODUITS DENTAIRES PIERRE ROLLAND - ACTEON® Group - France

Impression material Prosthetics & Restorative 282 Impression material Prosthetics & Restorative 283

kite surf basic light

Addition silicone for high precision impressions

Indication

Dual mixture impression (1 step), wash technique impression (2 steps)

Properties

- High hydrophily
- Low viscosity
- Time management (snap-set effect)
- Bubble gum flavour



Composition

Polyvinylsiloxane, silica, catalyst, excipients

Kite Surf™ Basic Light Normal Setting ⁽¹⁾ 2 x 50ml cartridges (base and catalyst) and 12 mixing tips	281 375
Kite Surf™ Basic Light Fast Setting ⁽¹⁾ 2 x 50ml cartridges (base and catalyst) and 12 mixing tips	281 370
Kite Surf™ mixing tips ⁽²⁾ x 48	281 537
Kite Surf™ oral tips ⁽²⁾ x 96	281 538
Kite Surf™ applicator ⁽²⁾	281 532

⁽¹⁾ Class I medical devices - CE - Manufacturer: PRODUITS DENTAIRES PIERRE ROLLAND - ACTEON® Group - France (2) Class I medical devices - CE - Manufacturer: PHASE - Italy - Distributed by: PRODUITS DENTAIRES PIERRE ROLLAND - ACTEON® Group - France



Addition silicone for high precision impressions

Indication

Dual mixture impression (1 step), wash technique impression (2 steps)

Properties

- High hydrophily
- · Low viscosity very fluid consistency
- Time management (snap-set effect)
- Bubble gum flavour

2422.0 94.11 14.04.	
Kite Surf ™ Light Normal Setting ⁽¹⁾ 2 x 50ml cartridges (base and catalyst) and 12 mixing tips	281 150
Kite Surf™ Light Fast Setting ⁽¹⁾ 2 x 50ml cartridges (base and catalyst) and 12 mixing tips	281 350
Kite Surf™ mixing tips ⁽²⁾ x 48	281 537
Kite Surf™ oral tips ⁽²⁾ x 96	281 538
Kite Surf™ applicator ⁽²⁾	281 532

kite surf occlusion

Bite registration material

Indication

Bite registration material based (addition curing silicone)

Properties

- Colour: yellow
- Fast setting
- High viscosity
- Easy to use (thixotropic)
- · Easy to remove
- High final hardness
- · High dimensional stability

Kite Surf™ Occlusion⁽¹⁾ 2 x 50ml cartridges (base and catalyst), 12 mixing tips and 12 intraoral tips

2 X Oomi Garanagee (Sace and Garanger), 12 mixing ape and 12 midder ape	
Kite Surf™ Regular mixing tips ⁽²⁾ x 48	281 542
Kite Surf™ applicator ⁽²⁾	281 532



Polyvinylsiloxa silica, catalyst, excipients



Composition

Polyvinylsiloxane, silicone dioxide, excipients

281 175

Impression material Prosthetics & Restorative 284 Impression material Prosthetics & Restorative 285

chromolg'x

chromalg'x

Alginate-based impression material

Indication

Dental impressions

Properties

- · Chromatic alginate: its color changes according to the progression of setting reaction
- · Blue color, Raspberry flavour
- · Setting time: 2min 20s to 2min 40s
- Complies with Standard ISO 1563: Alginate-based dental impression

Composition

Alginate salts, Mineral charge, Colouring agents and food flavourings

-	CHROMALG´X™ 1 box containing 2 x 500g bags, powder and water dosing system	263 617
	CHROMALG´X™ ECO 1 box, 12 x 500g bags, powder and water dosing system	263 618
	CHROMALG´X™ CLINIC 24 x 500g bags, powder and water dosing system	263 619

Class I medical devices - CE - Manufacturer: PRODUITS DENTAIRES PIERRE ROLLAND - ACTEON® Group - France

orthofast

Alginate-based impression material

Indication

Dental impressions

Properties

- Very short setting time, specially for orthodontics: 1 min 40s to 2min
- · Orange colour, Apricot flavour
- Complies with Standard ISO 1563: Alginate-based dental impression

Composition

Alginate salts, Mineral charge, Colouring agents and food flavourings

ORTHOFAST™ 1 box containing 2 x 500g bags, powder and water dosing system	263 621
ORTHOFAST [™] ECO 1 box, 12 x 500g bags, powder and water dosing system	263 622
ORTHOFAST™ CLINIC 24 x 500g bags, powder and water dosing system	263 623





Alginate-based impression material

Indication

Dental impressions

Properties


- High resistant alginate
- · Setting time: 2min 10s to 2min 30s
- · Green colour, Mint flavour
- · Complies with Standard ISO 1563: Alginate-based dental impression

Composition

Alginate salts, Mineral charge, Colouring agents and food flavourings

PRALG'X [™] 1 box containing 2 x 500g bags, powder and water dosing system	263 614
PRALG'X™ ECO 1 box, 12 x 500g bags, powder and water dosing system	263 615
PRALG'X™ CLINIC 24 x 500g bags, powder and water dosing system	263 616

Class I medical devices - CE - Manufacturer: PRODUITS DENTAIRES PIERRE ROLLAND - ACTEON® Group - France





PHARMA & SPECIALTY CONSUMABLES 286 PHARMA & SPECIALTY CONSUMABLES 287

PROPHYLAXIS & PERIODONTICS

Curodont Repair	288
AIR-N-GO® Classic powders	290
AIR-N-GO® Perio powder	290
Sitsalicine™	29







288

Reverse the irreversible with Curodont™ Repair

Curodont™ Repair is a unique biomimetic system to arrest and reverse early caries through Guided Enamel Regeneration.

Prophylaxis & Periodontics





EFFICACY

93% arrest and regression



FAST APPLICATION

Application completed within 5-10 mins



SATISFACTION

80% of patients have a good experience*



PRODUCTIVITY

Fast application product to perform more treatments



INNOVATION

Patented biomimetic P11-4 Monomer-Peptide formulation

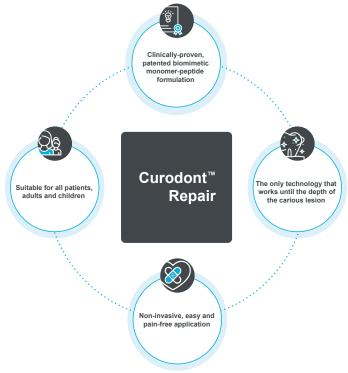


SAFETY

Non-invasive and pain-free treatment

*practitioners feedback

The solution for initial caries



- · Reverses the progression of initial caries
- Regenerates enamel
- Deeply remineralizes
- Only one application per lesion, easy-to-use



Visible Evidence



Curodont™ Repair

1 box of 10 applicators

200 125

Product sold exclusively in France

Class IIa medical device (SQS) - CE 1250 - Manufacturer : Credentis AG - Switzerland. Distributed by: PRODUITS DENTAIRES PIERRE ROLLAND - ACTEON® Group - France Polishing powders Prophylaxis & Periodontics 290

air-n-go classic



Polishing powders - Sodium bicarbonate-based (≈ 76µm)

- Complete range of active supra-gingival powders which meet any patients' preferences
- Scrupulous cleaning giving instant results
- Action of removing coloured stains and bacterial plaque, even in areas that are difficult to access
- · Better patient comfort: gentle and efficient with limited bleeding during treatment
- 5 fresh flavours based on 100% natural aromas or essential oils

AIR-N-GO® "CLASSIC" powder(1) - 4 bottles (250g)

Peppermint	F10250
Lemon	F10251
Raspberry	F10252
Cola	F10253
Neutral	F10254
4 Flavors (Peppermint, Lemon, Rapsberry and Cola)	F10255

air-n-go perio



Polishing powders - Natural glycine-based (≈ 25µm)

- Exclusive use for sub-gingival treatments as a complement to the initial therapy
- Low abrasiveness preserving the treated surfaces (teeth and implants) and the most fragile anatomical areas
- Prevents the progression of the sub-gingival biofilm
- · Multiple advantages with unique properties:
 - Plaque removal: during periodontal maintenance on exposed root surfaces without sacrificing substance
 - Reduction of the bacterial load in the periodontal pockets

AIR-N-GO® "PERIO" powder(2)

3 bottles (160g)

F10270



⁽²⁾ Powder for subgingival treatment of periodontitis and peri-implantitis - Class IIa medical device - (GMED) - CE 0459 - Manufacturer: SATELEC® - ACTEON® Group - France

Polishing paste Prophylaxis & Periodontics 291

sitsalicine

Polishing teeth after scaling

Properties

Sitsalicine™

60g tube

Silica is a mildly abrasive powder which gives the paste its polishing properties, eliminating the micro-roughness that is present after scaling, without damaging the enamel or gums. A flavouring compound gives its pleasant, refreshing taste.



277 803

Class IIa medical device (GMED) - CE 0459 - Manufacturer: PRODUITS DENTAIRES PIERRE ROLLAND - ACTEON® Group - France



PHARMA & SPECIALTY CONSUMABLES 292 PHARMA & SPECIALTY CONSUMABLES 293

ENDODONTICS

IrriFlex®	294
SALVIZOL™ E.D.T.A.	296
MTA* CAPS	297
HYCAL™	297
Cortisomol™ SP kit	298
Eugenol Pur	298
Sealite [™] Regular kit	299
Cimavit [™]	299
Cimavit [™] Photo	300
Desocclusol [™] Orange	300

* Mineral Trioxide Aggregate









Flexibility and Precision. Easy root canal irrigation.

FLEXIBILITY

Unlike conventional metal needles, IrriFlex® is made of a soft polypropylene body which is **dentin friendly** and that can easily adapt to complex root canal anatomy, go as close to the apex and **irrigate areas once impossible to reach**.

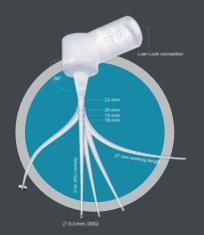
EFFICIENCY

IrriFlex® design encompasses 2-side vents back to back at the tip to deliver **balanced lateral irrigation** and a tapered shape to match root canal preparation and **increase shear stress along the root canal walls**.

The result is **enhanced cleaning and irrigation for an improved removal of residues** such as debris, smear layer and biofilm.

COMFORT

The unique design of IrriFlex® provides an **exceptional glide in the root canal** and improves accessibility. Combining a unique 2-side vent pattern with a tapered shape, that **makes solution delivery remarkably effortless**.



Flexible needle for advanced root canal irrigation

The IrriFlex® flexible needle ensures safe, effective and complete irrigation of the root canal to improve the removal of residues such as debris, smear layer and biofilm in areas that cannot be reached with conventional metal needles.*

¹ Irriflex, une canule de conception innovante pour l'irrigation canalaire avancée. Dental Tribune France. 2019 March

66

294

IrriFlex®

IrriFlex® offers the benefit of being able to be inserted very deeply into the most curved root canals without the risk of extrusion into the periapex. Mounted on a 5 ml Luer-Lock syringe, the orientation of the lateral openings located on the same plane 0.5 mm from its end creates useful shear stress forces to eliminate the smear layer and disorganize bacterial biofilms from the root canal walls.

Prof. Pierre Machtou



IrriFlex®
1 box of 40 flexible needles

21401-001

Irrigation **Endodontics** 296 Root filling **Endodontics** 297

salvizol E.D.T.A

Root canal irrigant

Properties

Thanks to its chelating properties, SALVIZOL™ E.D.T.A. dissolves the mineralizing screen, facilitating removal of the smear layer. It contains a quaternary ammonium salt to efficiently wet the dentin wall and produce a foam, thus avoiding apical sedimentation of debris.


When used in combination with sodium hypochlorite (NaClO), SALVIZOL™ E.D.T.A. makes it possible to obtain clean dentin walls and satisfactory opening of the tubules, so that the canal can then be optimally obturated.

Composition

Edetic acid: 8g/100g under dihemipotassium salt form, excipients

SALVIZOL™ E.D.T.A. 266 115 250ml bottle

Class IIa medical device (GMED) - CE 0459 - Manufacturer: PRODUITS DENTAIRES PIERRE ROLLAND - ACTEON® Group - France



MTA caps

Endodontic repair cement

Indications

- Root end filling (retrograde)
- Repair of root perforations during root canal therapy
- Pulp capping
- Root end filling (orthograde)

Properties

- Biocompatible
- · Barrier impervious to bacteria and fluids
- Radiopaque
- Easy to use
- Delivered under single-use capsules

MTA* CAPS(1)

1 aluminium bag with 2 pre-proportioned 0.3g-capsules

251 170

MTA* Appli caps(2)

213 675

(1) Class IIa medical device (MEDCERT) - CE 0482

(2) Class I medical device - CE

Manufacturer: First Scientific Dental GmbH - Germany

Distributed by: PRODUITS DENTAIRES PIERRE ROLLAND - ACTEON® Group - France

* Mineral Trioxide Aggregate

hycal

Ready-to-use calcium hydroxide paste

Indications

Hycal[™] is a calcium hydroxide paste indicated for application:

- Direct capping when pulp opened or after pulpotomy.
- · Indirect capping for treatment of deep caries.
- · Lining of cavities to prevent exposure to acid media when using cements
- Temporary filling of root-canals.

Properties

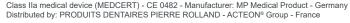
- Product ready to use.
- High pH (>12.5)
- Effective protection of the pulp.
- Formation of tertiary dentin.
- · Radio-opaque.

HYCAL™

259 314







Root filling **Endodontics** 298 Root filling **Endodontics** 299

cortisomol sp

Powder for permanent sealing cement for root canals

Properties

Permanent root canal sealing allows the tooth to remain functional. The presence of prednisolone acetate (steroidal anti-inflammatory) may help to reduce post-operative pain following endodontic treatment..

In addition, Cortisomol™ SP powder is radiopaque and, although without any colouring agent, its colour makes the canal entry easily visible.

The cement produced must be used in combination with pure eugenol and gutta-percha cones.

Composition

Prednisolone acetate 1.1%; Diiodothymol; Zinc oxide; Barium sulphate; Magnesium stearate; zinc acetate; Silica, colloidal anhydrous; s.g. 100g.

Cortisomol™ SP kit

Jar containing 23g of powder⁽¹⁾; 1 spoon⁽²⁾

221 606

cortisomolsp

(1) Class III medical device (GMED) - CE 0459

(2) Class I medical device - CE

Manufacturer: PRODUITS DENTAIRES PIERRE ROLLAND - ACTEON® Group - France

eugenol

Liquid for zinc-oxide based cement

Properties

The eugenol confronted with bivalent metallic ions (Zn2+) forms a chelate: chemopolymerization. To be used with Cortisomol™ SP.

Composition

Eugenol 100%

Eugenol Pur 234 110 60ml bottle

Class IIa medical device (GMED) - CE 0459 - Manufacturer: PRODUITS DENTAIRES PIERRE ROLLAND - ACTEON® Group - France



sealite regular

Powder and liquid for permanent sealing cement for root canals

Properties

Cement allows the tooth to remain functional.

- · Cement that spreads completely into canals
- Very thin film thickness
- Very low disintegration
- · Easy to handle: adequate working time, with a setting time that allows placement of gutta cones regardless of the method used
- Radiopaque
- Homogeneous consistency

In compliance with ISO 6876

Must be used with gutta percha cones.

Composition

- Sealite™ Regular powder: Diiodothymol Zinc oxide Radio-opacifier Excipients
- Sealite™ Liquide: Eugenol Excipients

Sealite[™] Regular kit

25g of Sealite[™] Regular Powder⁽¹⁾, 10ml of Sealite[™] Liquide⁽¹⁾, 1 spoon⁽²⁾, 1 dropper⁽²⁾

Sealite[™] Liquide⁽¹⁾ 266 267

(1) Class IIa medical devices (GMED) - CE 0459

(2) Class I medical devices - CE

Manufacturer: PRODUITS DENTAIRES PIERRE ROLLAND - ACTEON® Group - France

cimavit

Zinc oxide-based temporary filling cement

Properties

10ml (refill)

- Ready-to-use (no mixing)
- Waterproof
- · Very good adherence to dentine
- · Immediate setting time in mouth
- Easy to remove (probe, excavator, ...)
- Pink colour for a good contrast









266 264

213 859

300

cimavit photo



Light-curing filling material for temporary restorations

Indications

- Temporary fillings

Advantages

Class IIa medical device (MEDCERT) - CE 0482 - Manufacturer: MP Medical Product GmbH - Germany

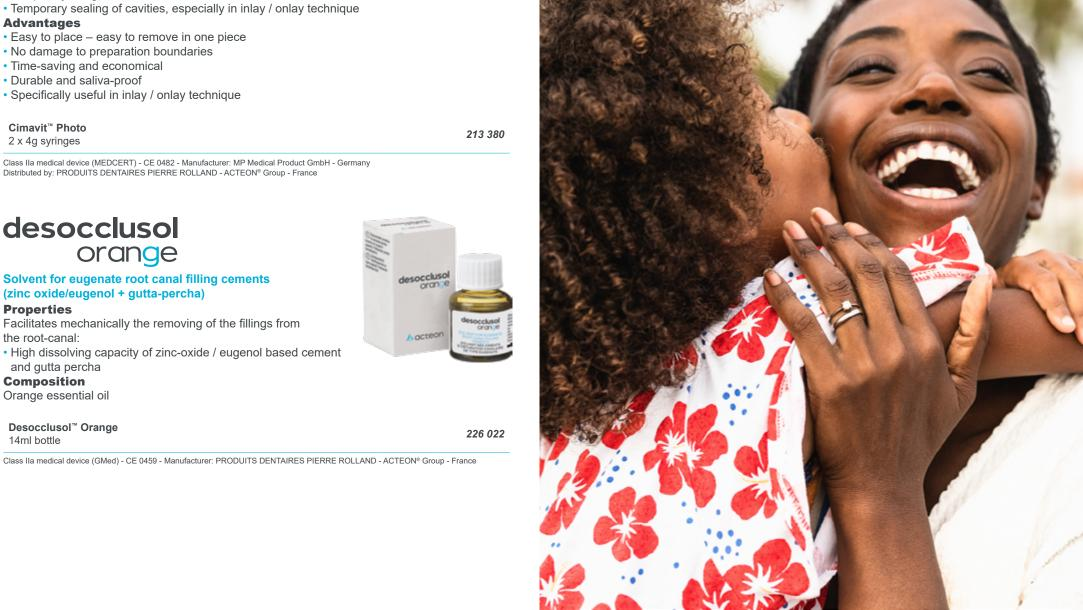
desocclusol

Solvent for eugenate root canal filling cements

the root-canal:

Desocclusol™ Orange





Filling & Retreatment **Endodontics**

ANESTHETICS & SURGERY

Primacaîne™ Adrenaline	304
Xylorolland [™] sans vasoconstricteur	307
Friljet™	307
Etik [™] Collagene	308
HemostasyI™	309
Sterile dental needles	310
Dental silk sutures	311







Efficacy & safety for dental anesthesia

As per literature review over the last 10 years⁽¹⁾, articaine has been researched the most and has the **highest efficacy** of amides used in dental local anesthesia.

(1) Efficacy of dental local anesthetics: A review, Nelly Badr, Johan Aps, J Dent Anesth Pain Med 2018 December; 18(6): 319-332



ARTICAINE HYDROCHLORIDE

- Local anesthetic with an amide function
- Interrupts the nerve impulse along the nerve fiber at the injection site

EPINEPHRINE (ADRENALINE) TARTRATE

- Delays the passage of articaine into the systemic circulation and maintains an active tissue concentration
- Little hemorrhagic operative field
- 2 concentrations of adrenaline are proposed: 1/100 000 or 1/200 000
 Primacaïne™ 1/100 000 is particularly adapted when procedures require a high ischemia



EUROPEAN PHARMACEUTICAL MANUFACTURING

Consistent production and quality process according to international quality standards:

- Raw materials compliant with European Pharmacopoeia
- Constant quality of the finished product
- Long-proven production process compliant to GMP* in force

ASEPTIC MANUFACTURING

- Aseptic filling process
- Undegraded epinephrine (compared to final sterilization process)
- No pH variation for optimal efficiency
- Less potentially degradation products

PRODUCT SAFETY

Rigorous quality testing all along the manufacturing process.

Electronic optical control of all the cartridges:

- Maximum reliability
- Constant quality: 1 million cartridges inspected per day

^{*}Good Manufacturing Practice

Anesthetics Anesthetics & Surgery 306 Anesthetics Anesthetics & Surgery 307

primacaine adrenaline 1/200000

Injectable solution for dental use. Articaine chlorhydrate - Epinephrine (adrenaline) tartrate.

Indication

Local or loco-regional anaesthesia in odonto-stomatological practice.

Its advantages

- Contains 4% Articaine Hydrochloride and 1/200,000 adrenaline
- · Less manufacturing stages: Faster manufacturing procedure making it possible to reduce the potential risks of oxidation of the adrenaline
- Sodium edetate-free
- Low Sulphite* content: 0.85mg sodium metabisulphite per cartridge, i.e. 0.337mg/ml in equivalent SO₂

Primacaïne™ Adrenaline 1/200 000

Box of 50 cartridges

262 220

Summary of product characteristics at the end of the catalogue.

This product is a medicinal product. Available only if registered by the National Competent Autorities.

Not available in UE except France

* vasoconstrictor preservatives with antioxidant properties

primacaine adrenaline 1/100000

Injectable solution for dental use. Articaine chlorhydrate - Epinephrine (adrenaline) tartrate.

Indication

Local or loco-regional anaesthesia in odonto-stomatological practice

This presentation is especially suitable for procedures requiring a high degree of ischaemia

Its advantages

- Contains 4% Articaine Hydrochloride and 1/100,000 adrenaline
- Less manufacturing stages: Faster manufacturing procedure making it possible to reduce the potential risks of oxidation of the adrenaline
- Sodium edetate-free
- Low Sulphite* content: 0.85mg sodium metabisulphite per cartridge, i.e. 0.337mg/ml in equivalent SO₂

Primacaïne™ Adrenaline 1/100 000

Box of 50 cartridges

262 215

Summary of product characteristics at the end of the catalogue.

This product is a medicinal product. Available only if registered by the National Competent Autorities.

Not available in UE except France

* vasoconstrictor preservatives with antioxidant properties

xylorolland sans vasoconstricteur



Lidocaine chlorhydrate.

Indication

- Local or loco-regional anaesthesia in odonto-stomatological practice
- This preparation is particularly used when the use of a vasoconstrictor is not recommended

Its advantages

- · Contains 2% Lidocaine Hydrochloride
- Low sodium metabisulphite content: 0.15%

Xylorolland™ sans Vasoconstricteur

Box of 50 cartridges

291 462

Summary of product characteristics at the end of the catalogue.

This product is a medicinal product. Available only if registered by the National Competent Autorities. Not available in UE except France

friljet

Local cryoanaesthesia - Pulp vitality test (cold sensivity)

Indication

- Local cryoanaesthesia for short procedures: abscess incision, extraction of deciduous teeth, roots, pyorrheic teeth, desensitisation of the injection point
- Pulp vitality test: Lowering of the temperature of the dental enamel causes a stimulation of the dental pulp (slight pain) making it possible to check the vitality of the tooth tested.

Properties

The tetrafluoroethane contained in Friljet™ exerts an anaesthetic action by cooling: its fast evaporation from the surface to which it is applied causes a significant reduction of the temperature of this surface for several dozen of seconds. When the temperature reduction reaches the synaptic transmission threshold, surface anaesthesia occurs.

Friliet™

200g (171.5ml) bottle + cannula

239 803

Class IIa medical device (GMED) - CE 0459 - Manufacturer: PRODUITS DENTAIRES PIERRE ROLLAND - ACTEON® Group - France



This product induces a tissue temperature reduction down to - 25°C, and may cause tissue necrosis if the instructions for use

Routinely use FRILJET™ with the cannula.

Hemostasis Anesthetics & Surgery 308 Hemostasis Anesthetics & Surgery 309

etik collagene



Hemostatic surgical dressing

Properties

Collagen is a fibrillar protein naturally present in all connective tissues.

Lyophilized collagen in cylindrical form displays hemostatic activity due to its adhesive power, liquid absorption and gelification properties.

The collagen cylinder moulds itself into the hemorrhagic surface where it adheres strongly upon mechanical compression, thus promoting the formation and maintenance of a platelet clot (coagulation).

The collagen cylinders are resorbable.

Composition

Native, non-denatured, lyophilized bovine collagen (mainly type I collagen): 100%. This device contains tissues of animal origin under regulation (EU) no. 722/2012.

Dimensions: diameter ≈ 10mm, height ≈ 16mm

Etik™ Collagene

25 unit-packaged sterile cylinders (in blister packs)

281 970

Class III medical device (GMED) - CE 0459 - Manufacturer: PRODUITS DENTAIRES PIERRE ROLLAND - ACTEON® Group - France

hemostasyl

Hemostatic dressing

Indication

To be used in all cases of moderate bleeding occurring in routine dental practice (scaling, etc.)

Properties

- Thixotropic properties
- Good adhesion to the gingival mucosa, without compression
- · Presence of aluminum chloride which reinforces its mechanical hemostatic effect
- Placed directly in the mouth with the single-use angled cannula
- Easily located due to its color
- · Easily removed by gentle water spray without resumption of bleeding
- Painless on a healthy periodontium
- · Contact time: 2 minutes max.

Hemostasyl [™] kit 2 x 2g-syringes ⁽¹⁾ + 40 cannulas ⁽²⁾	246 200
Hemostasyl™ syringes 2 x 2g-syringes ⁽¹⁾	246 050
Hemostasyl™ cannulas ⁽²⁾ x 40	246 100

- (1) Class IIa medical device (GMED) CE 0459
- (2) Class I medical device CE
- Manufacturer: PRODUITS DENTAIRES PIERRE ROLLAND ACTEON® Group France





Surgery Anesthetics & Surgery 310 Surgery Anesthetics & Surgery 311

aiguilles dentaires stériles

Sterile dental needles

Properties

- European thread hub
- Plastic hub
- Silicone coated
- Triple bevel
- Sterile
- Complies with NF EN ISO 7885 standard "Dentistry Sterile injection needles for single use"

RISK OF PUNCTURE: Never recap needles by hand. Use only

accepted dental recapping procedures. Recapping needles by

specific containers intended for this purpose, provided for their

needle sticks. In all cases, used needles must be placed in

hand or recapping bent or broken needles can cause unintended



Class IIa medical devices (BSI) - CE 2797 - Manufacturer: SOFIC - France Distributed by: PRODUITS DENTAIRES PIERRE ROLLAND - ACTEON® Group - France



soie dentaire

Non-resorbable silk strands

Indication

Dental suture in dental surgery and stomatology

Properties

- Soie dentaire 3/0: Needle: length 18mm, radius of curvature 3/8ème, non-traumatising triangular shape.
 Strand: diameter Dec 2, length 45cm.
- Soie dentaire 4/0: Needle: length 12mm, radius of curvature 3/8°, non-traumatising triangular shape. Strand: diameter Dec 1.5, length 45cm.
- Soie Dentaire is non-resorbable silk strands obtained by braiding varying numbers of silk strands depending on the desired thickness. Soie Dentaire is coated with natural wax after braiding. It is black, not very elastic but very flexible. It is easy to handle and improves surgical comfort considerably as it has almost no shape memory.

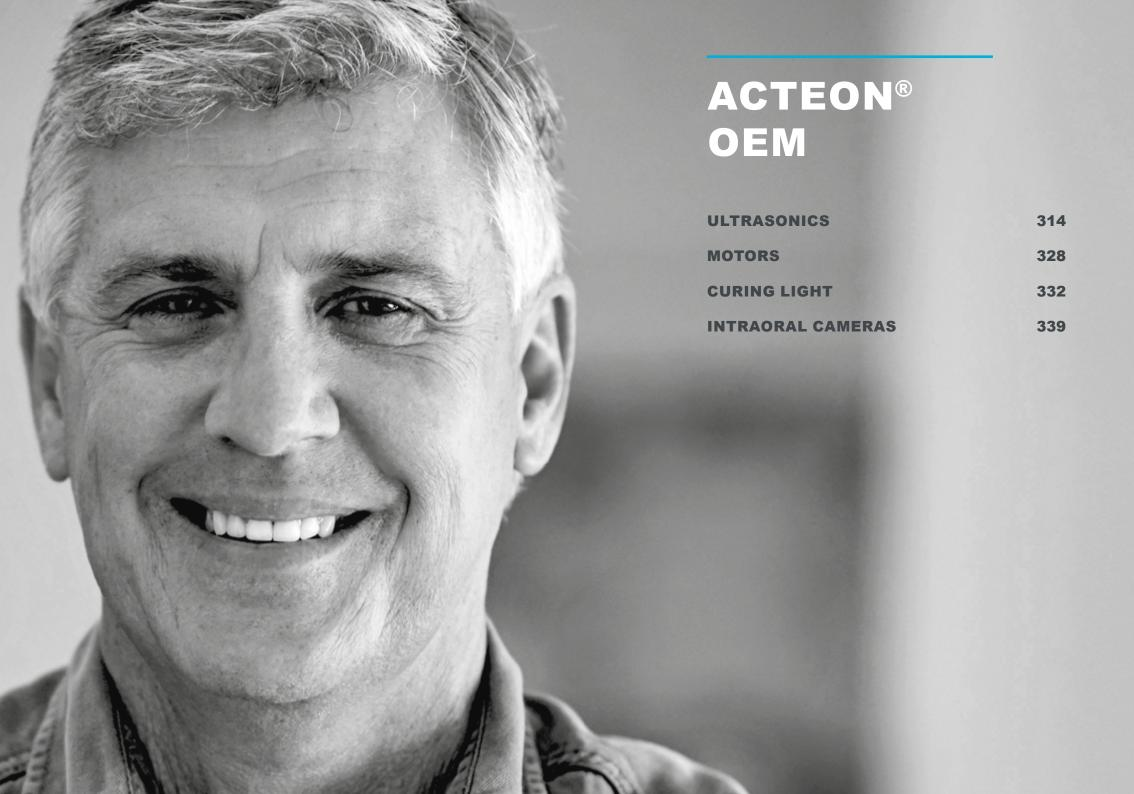
Composition

- Needle: stainless steel
- Strand: silk = proteinic fibre (fibroin) made essentially of repeated amino-acids sequences from the unwinding of silkworm's cocoons

Dental Silk sutures 4/0 DEC 1.5 12-pouch case	280 201
Dental Silk sutures 3/0 DEC 2 12-pouch case	280 101

Class IIb medical devices (MEDCERT) - CE 0482 - Manufacturer: PETERS SURGICAL - France Distributed by: PRODUITS DENTAIRES PIERRE ROLLAND - ACTEON® Group - France





ULTRASONICS

SP NEWTRON®	310
SP NEWTRON® LED	318
SP4055 NEWTRON®	320
Standard cords	322
LED cords	323
Handpieces	324
LED rings	32
Accessories	320



SP Newtron® Ultrasonics 316 SP Newtron® Ultrasonics

sp newtron



60x50x33mm 28-36kHz 0.1 to 12W

Supply Voltage: 24Vac / 30VA; 34Vdc

Settings: analog or digital



Class IIa medical device (GMED) - CE 0459 - Manufacturer: SATELEC $^\circ$ ACTEON $^\circ$ Group - France



Learn more



SP Newtron® kits

SP Newtron® 4K 5V with ligh Cord F00195 Ø4x6 / Length 2070mm	t grey cord Handpiece F12281	Potentiometer F00524	Tips 1, 2, 10P	F55292
SP Newtron® 4K 5V with ligh Cord F00239 Ø6x8 / Length 2070mm	t grey cord a Handpiece F12281	nd connectors Potentiometer F00524	Tips 1, 2, 10P	F55349
SP Newtron® 4K 5V with darl Cord F00426 Ø7x10 / Length 1500mm	grey cord Handpiece F12281	Potentiometer F00524	Tips 1, 2, 10P	F55311
SP Newtron® 4K 5V with darl Cord F00187 Ø4x6 / Length 2300mm	grey cord Handpiece F12281	Tips 1, 2, 10P		F55375
SP Newtron® Slim B.LED har Cord F00426 Ø4.5x5.6 / Length 2080mm	Handpiece F12905	light grey cord Potentiometer F00522	Tips 1, 2, 10P	F56260
SP Newtron® Slim B.LED har Cord F01201 Ø4.5x5.6 / Length 2080mm	ndpiece with Handpiece F12905	medium grey co Potentiometer F00522	rd Tips 1, 2, 10P	F56262
SP Newtron® with light grey Cord F00239 Ø6x8 / Length 2070mm	cord Handpiece F12281	Potentiometer F00524	Tips 1, 2, 10P	F55299
SP Newtron® INTL 81" G3 wir Cord F01154 Ø5x7 / Length 1900mm	th medium co Handpiece F12281	ord Tips 1, 2, 10P		F55383
SP Newtron® INTL 61" G3 wir Cord F011543 Ø5x7 / Length 1400mm	th medium co Handpiece F12281	ord Tips 1, 2, 10P		F55385
SP Newtron® INTL 81" G3 win Cord F01154 Ø5x7 / Length 1900mm	th medium co Handpiece F12281	Potentiometer F00523	Tips 1, 2, 10P	F55453
SP Newtron® with dark grey Cord F00150 Ø4x6 / Length 2300mm	cord Handpiece F12281	Tips 1, 2, 10P		F55372
SP Newtron® INTL 61" with S Cord F00184 Ø5x7 / Length 1400mm	urf 6 grey co Handpiece F12281	rd Tips 1, 2, 10P		F55285
SP Newtron® INTL 81" with S Cord F00188 Ø5x7 / Length 1900mm	urf 6 grey co Handpiece F12281	rd Potentiometer F00525	Tips 1, 2, 10P	F55452

317

SP Newtron® LED Ultrasonics 318

sp newtron led



75x49x33mm 28-36kHz 0.1 to 12W

Supply Voltage: 24Vac / 30VA; 34Vdc

Settings: analog or digital



Class IIa medical device (GMED) - CE 0459 - Manufacturer: SATELEC $^\circ$ ACTEON $^\circ$ Group - France



Learn more



SP Newtron® LED Ultrasonics 319

SP Newtron® LED kits

SP Newtron® LED 4K 5V with Cord F00606 Ø5x7 / Length 2070mm	light grey co Handpiece F12609	Potentiometer F00524	Tips 1, 2, 10P	F55506
SP Newtron® LED 4K 5V with Cord F00614 Ø6x8 / Length 2070mm	light grey co Handpiece F12609	Prd Potentiometer F00524	Tips 1, 2, 10P	F55543
SP Newtron® LED with media Cord F00633 Ø5x7 / Length 2300mm	Im grey cord Handpiece F12609	Potentiometer F00524	Tips 1S, 2, 10P	F55525
SP Newtron® LED with media Cord F00633 Ø7x10 / Length 1900mm	im grey cord Handpiece F12609	Potentiometer F00524	Tips 1, 2, 10P	F55501
SP Newtron® LED INTL 81" h Cord F00633 Ø5x7 / Length 1900mm	andpiece witl Handpiece F12609	n medium grey c Potentiometer F00525	ord Tips 1, 2, 10P	F55454
SP Newtron® LED with dark g Cord F00618 Ø6x8 / Length 2300mm	grey cord Handpiece F12609	Potentiometer F00524	Tips 1, 2, 10P	F55507
SP Newtron® LED with dark of Cord F00616 Ø5x7 / Length 1400mm	grey cord Handpiece F12609	Potentiometer F00524	Tips 1, 10Z, H3	F55510
SP Newtron® LED with dark g Cord F01182 Ø5x7 / Length 2300mm	grey cord Handpiece F12609	Potentiometer F00524	Tips 1, 2, 10P	F55512

SP4055 Newtron® Ultrasonics 320

sp4055 newtron





SP 4055 Newtron® Module F55270

Class IIa medical device (GMED) - CE 0459 - Manufacturer: SATELEC® ACTEON® Group - France

SP 4055 Newtron® LED + dri Cord F00618 Ø6x8 / Length 2300mm	ver with dark Handpiece F12609	grey cord Tips 1, H3, 4x K15/2	.1	F55377
SP 4055 Newtron® with light Cord F00432 Ø7x10 / Length 1900mm	grey cord Handpiece F12281	Potentiometer F00524	Tips 1, 2, 10P	F55240
SP 4055 Newtron® with med Cord F00137 Ø7x10 / Length 2300mm	ium grey cord Handpiece F12281	Potentiometer F00524	Tips 1, 2, 10P	F55410
SP 4055 Newtron® with dark Cord F01157 Ø6x8 / Length 2300mm	grey cord Handpiece F12281	Tips 1, H3, 4x K15/2	1	F56268





Cords Ultrasonics 322 Cords

Standard cords



Cords Ultrasonics 323

LED cords

	Light grey LED cord Ø5x7; L 2070cm	F00606
	Light grey Newtron® LED cord Ø6x8; L 2070cm	F00614
	Medium grey Fedesa cord Ø7x10; L 1900m	F00607
	Medium grey Newtron® LED cord 81" Ø5x7; L 1900cm	F00633
9	Dark grey Newtron® LED cord Ø6x8; L 2300cm	F00618
9	Surf 6 grey LED cord Ø5x7; L 2300m	F01182
	Surf 6 grey LED cord Ø5x7; L 1400m	F00616
	Light grey Newtron® SLIM LED cord Ø4.5x5.6; L 2080cm	F01200
4	Medium grey Newtron® SLIM LED cord Ø4.5x5.6; L 2080cm	F01201
	Dark grey Newtron® SLIM LED cord Ø4.5x5.6; L 2080cm	F01202

Handpieces Ultrasonics 324

Handpieces



Rings Ultrasonics 325

LED rings

() -	LED ring for Newtron [®] LED handpiece	F12605
00	LED ring - Low voltage for low voltage Newtron® LED handpiece	F12606
0	Newtron® SLIM B.LED blue LED ring for low voltage Newtron® Slim B.LED handpiece	F62201
0	Newtron® SLIM B.LED white LED ring for low voltage Newtron® Slim B.LED handpiece	F12915
	Newtron® SLIM B.LED white LED ring 11V - for Newtron® Slim B.LED handpiece	F12932
()	Newtron® SLIM B.LED blue LED ring 11V - for Newtron® Slim B.LED handpiece	F12934

Accessories Ultrasonics 326 Accessories Ultrasonics 327

Accessories



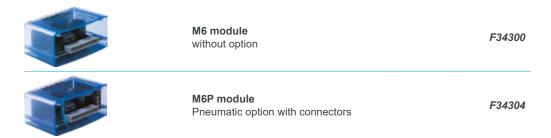
	SteriPump kit without module with 2 autoclavable irrigation lines and 10 perforators	F28653
2112	SteriPump module	F28660
10 m	SteriPump + module Kit with a Steri Pump, Steri Pump module, 2 autoclavable irrigation lines and 10 perforators	F28652
TO THE	Complete SteriPump kit Delivered with a Steri Pump, Steri Pump module, 2 autoclavable irrigation lines and 10 perforators, 5 clips, a 4.7K potentiometer	F28650

MOTORS

Modules	33
Motors	33
Cords	33




Modules



Motors



Cords





CURING LIGHT

MiniLED™ Standard	33
MiniLED™ Supercharged	33
Module	33
Cords	33
Light guides	33
Light shield & caps	33



miniled standard



miniled supercharged



MiniLED™ OEM handpiece F02710

MiniLED™ OEM with module

with a handpiece, a module, a \varnothing 7.5mm opalescent guide, an oval light shield and with:

Surf 6 grey cord	F02505
Medium grey cord	F02719
Dark grey cord	F02720
Gray 3 (Medium grey) cord	F02538

MiniLED™ OEM with module

with a handpiece, a module, a Ø7.5mm opalescent guide, 2 caps and with:

ght grey cord F

MiniLED™ OEM without module

with a handpiece, a Ø7.5mm opalescent guide, an oval light shield and with:

, 3	
Medium grey cord	F02693
Dark grey cord	F02694

MiniLED™ OEM without module

with a handpiece, a module, a \varnothing 7.5mm opalescent guide, an oval light shield and with:

Sulation and a solution	E00744
ight grey cord	F02714

MiniLED™ Supercharged OEM handpiece

F05218

MiniLED™ Supercharged OEM with module

with a handpiece, a module, a \varnothing 7.5mm opalescent guide, an oval light shield and with:

Light grey cord	F05205
Medium grey cord	F05206
Dark grey cord	F05207
Surf 6 grey cord	F05208





Module Curing light 336

Module



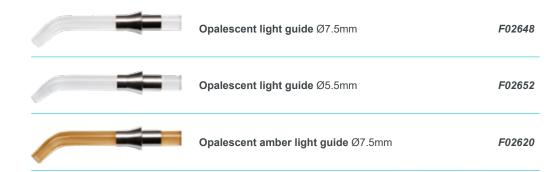
MiniLED™ OEM module F02730

Cords

0	Dark grey cord	F02721
0	Medium grey cord	F02722
0	Light grey cord	F02723
	Surf 6 grey cord	F02326
	Grey 3 (Medium grey) cord	F02327

Accessories Curing light 337

Light guides



Light shield & caps

	Oval light shield for MiniLED™ Supercharged OEM	F05407
0	Oval light shield for MiniLED™ OEM	F02555
	Autoclavable caps Ø7.5mm x5 for MiniLED™ OEM, MiniLED™ Supercharged OEM	F61507
	Autoclavable caps Ø5.5mm x5 for MiniLED™ OEM, MiniLED™ Supercharged OEM	F61505
	Autoclavable caps Ø7.5mm x5 Autoclavable caps Ø5.5mm x5 for MiniLED™ OEM, MiniLED™ Supercharged OEM	F61515

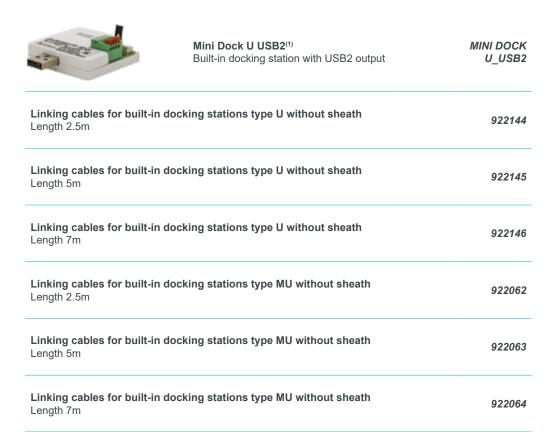
INTRAORAL CAMERAS

Module & linking cables dock U	340
Linking cables dock U	341
Configuration of docks U	343
Linking cables dock MU USB2	344



Dock U Intraoral cameras 340 Dock U Intraoral cameras 341

Module & linking cables dock U



Linking cables dock U

Linking cable light grey instrument holder Length 2.5m	922147
Linking cable light grey instrument holder Length 5m	922148
Linking cable light grey instrument holder Length 7m	922149
Linking cable light grey Cattani Ø21 suction holder Length 5m	922150
Linking cable light grey UK pending cord holder Length 2.5m	922151
Linking cable light grey UK pending cord holder Length 5m	922152
Linking cable light grey UK pending cord holder Length 7m	922153
Linking cable Surf 6 instrument holder Length 2.5m	922154
Linking cable Surf 6 instrument holder Length 5m	922155
Linking cable Surf 6 instrument holder Length 7m	922156
Linking cable Surf 6 Cattani Ø21 suction holder Length 2.5m	922157
Linking cable Surf 6 Cattani Ø21 suction holder Length 5m	922158
Linking cable Surf 6 Cattani Ø21 suction holder Length 7m	922159
Linking cable Surf 6 UK pending cord holder Length 2.5m	922138
Linking cable Surf 6 UK pending cord holder Length 5mWw	922160
Linking cable Surf 6 UK pending cord holder Length 7m	922139

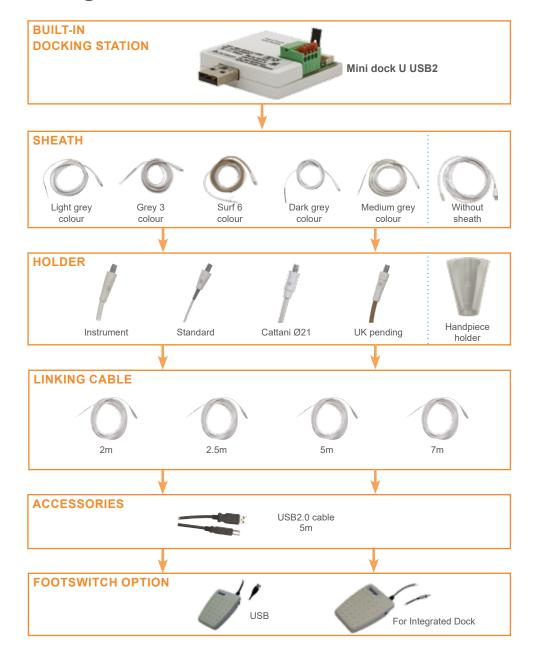
Dock U Intraoral cameras 342

Linking cables dock U

Linking cable grey 3 UK pending cord holder Length 2m	922140
Linking cable grey 3 UK pending cord holder Length 7m	922141
Linking cable dark grey instrument holder Length 2.5m	922161
Linking cable dark grey instrument holder Length 5m	922162
Linking cable dark grey instrument holder Length 7m	922163
Linking cable dark grey Cattani Ø21 suction holder Length 2.5m	922164
Linking cable dark grey Cattani Ø21 suction holder Length 5m	922165
Linking cable dark grey UK pending cord holder Length 7m	922166
Linking cable medium grey instrument holder Length 2.5m	922167
Linking cable medium grey instrument holder Length 5m	922168
Linking cable medium grey instrument holder Length 7m	922143
Linking cable medium grey Cattani Ø21 suction holder Length 5m	922142

Dock U Intraoral cameras 343

Configuration of docks U



Dock MU USB2 Intraoral cameras 344 Dock MU USB2 Intraoral cameras 345

Linking cables dock MU USB2

Linking cable light grey instrument holder Length 2.5m	922065
Linking cable light grey instrument holder Length 5m	922066
Linking cable light grey instrument holder Length 7m	922067
Linking cable light grey Cattani Ø21 suction holder Length 5m	922075
Linking cable light grey UK pending cord holder Length 2.5m	922086
Linking cable light grey UK pending cord holder Length 5m	922087
Linking cable light grey UK pending cord holder Length 7m	922088
Linking cable Surf 6 instrument holder Length 2.5m	922098
Linking cable Surf 6 instrument holder Length 5m	922099
Linking cable Surf 6 instrument holder Length 7m	922100
Linking cable Surf 6 Cattani Ø21 suction holder Length 2.5m	922101
Linking cable Surf 6 Cattani Ø21 suction holder Length 5m	922102
Linking cable Surf 6 Cattani Ø21 suction holder Length 7m	922103
Linking cable Surf 6 UK pending cord holder Length 2.5m	922104
Linking cable Surf 6 UK pending cord holder Length 5mWw	922105
Linking cable Surf 6 UK pending cord holder Length 7m	922106

Linking cable grey 3 UK pending cord holder Length 2m	922126
Linking cable grey 3 UK pending cord holder Length 7m	922127
Linking cable dark grey instrument holder Length 2.5m	922068
Linking cable dark grey instrument holder Length 5m	922069
Linking cable dark grey instrument holder Length 7m	922070
Linking cable dark grey Cattani Ø21 suction holder Length 2.5m	922080
Linking cable dark grey Cattani Ø21 suction holder Length 5m	922081
Linking cable dark grey UK pending cord holder Length 7m	922094
Linking cable medium grey instrument holder Length 2.5m	922071
Linking cable medium grey instrument holder Length 5m	922072
Linking cable medium grey instrument holder Length 7m	922073
Linking cable medium grey Cattani Ø21 suction holder Length 5m	922084



ACTEON® contacts ACTEON® info 348 ACTEON® contacts ACTEON® info 349

ACTEON EQUIPMENT & ACTEON PHARMA - FRANCE

17, av. Gustave Eiffel ■ ZI du Phare ■ 33700 MERIGNAC ■ FRANCE
Tel.: +33 (0) 556 340 607 ■ Fax: +33 (0) 556 349 292 ■ info@acteongroup.com

ACTEON IMAGING - FRANCE

ZAC Athélia IV Navenue des Genévriers 13705 LA CIOTAT cedex FRANCE Tel.: +33 (0) 442 980 101 Fax: +33 (0) 442 717 690 info.sop@acteongroup.com

ACTEON AUSTRALIA / NEW ZEALAND

Suite 1 ■ 13B Narabang Way ■ Belrose, NSW 2085 ■ AUSTRALIA Tel.: +612 9669 2292 ■ acteon.anz.admin@acteongroup.com

ACTEON BRAZIL - MICRO IMAGEM

Alameda Venus 233 • D.I American Park • INDAIATUBA, SAO PAULO • CEP 13347-659 • BRAZIL Tel.: +19 3936 8090 • paulo.brienza@acteongroup.com

ACTEON CHINA

Office 1615 \blacksquare NanYin Building, No 2 \blacksquare North East Third Ring Road \blacksquare Chaoyang District BEIJING 100027 \blacksquare CHINA

Tel.: +86 10 646 57011 info.cn@acteongroup.com

ACTEON GERMANY

Klaus-Bungert-Str. 5 ■ 40468 DÜSSELDORF ■ GERMANY
Tel.: +49 211 169800-0 ■ Fax: +49 211 169800-48 ■ info.de@acteongroup.com

ACTEON IBERICA

Avda Principal n° 11H Poligono Industrial Can Clapers 08181 SENTMENAT (BARCELONE) SPAIN
Tel.: +34 93 715 45 20 Fax: +34 93 715 32 29 info.es@acteongroup.com

Tel.: 134 93 / 13 43 20 11 ax. 134 93 / 13 32 29 11110.es@acteoligioup.com

ACTEON INDIA

B-94, GIDC Electronic Estate Sector 25 GANDHINAGAR 382023 GUJARAT - INDIA Tel.: +91 1147018291 Fax: +91 079-23287473 info@in.acteongroup.com

ACTEON ITALIA

Via Roma 45 21057 OLGIATE OLONA (VARESE) ITALY

Tel.: +39 0331 376 760 Fax: +39 0331 376 763 info.it@acteongroup.com

ACTEON LATIN AMERICA

Puebla MEXICO

Tel.: +34 93 715 45 20 Fax: +34 93 715 32 29 acteon.latam@acteongroup.com

ACTEON MIDDLE EAST

247 Wasfi Al Tal Str. 401 AMMAN JORDANIA

Tel.: +962 6 553 4401 Fax: +962 6 553 7833 info.me@acteongroup.com

ACTEON NORTH AMERICA

124 Gaither Drive Suite 140 MOUNT LAUREL NJ 08054 UNITED STATES Tel.: +1 856 222 9988 Fax: +1 856 222 4726 info.us@acteongroup.com

ACTEON RUSSIA

Gilyarovskogo Str. • 6b1, off 212 • 129090 MOSCOW • RUSSIA
Tel.: +7 926 233 1695 • Fax: +7 495 150 1323 • info.ru@acteongroup.com

ACTEON TAIWAN

Walsin Xinyi Building a 11F, 1 Songzhi Road a TAIPEI 11047 a TAIWAN Tel.: +886 2 8729 2111 a info.tw@acteongroup.com

ACTEON THAILAND

23/65 Sorachai Building ■ 18th Floor ■ Sukumvit 63 Road ■ Klongton Nua ■ Wattana, BANGKOK 10110 ■ THAILAND

Tel.: +66 2 714 3295 Fax: +66 2 714 3296 info.th@acteongroup.com

ACTEON TURKEY

Barbaros Mah. Dereboyu Cad ■ Akzambak Sokak Uphill Towers ■ B Blok K14 D84 Atasehir ISTANBUL 34746 ■ TURKEY

Tel.: +90 532 481 20 57 talha.gonca@acteongroup.com

ACTEON UK

Acteon House Phoenix park Eaton Socon ST NEOTS PE19 8EP ENGLAND Tel.: +44 1480 477 307 Fax: +44 1480 477 381 info.uk@acteongroup.com

A		D		1		N	
ABF - Anti-mist solution for mirrors	179	Dental Silk Sutures	311	I-Surge [™] - Accessories	82	Needle-holders - Implantology instruments	238
Air Max	133	Desocclusol™ Orange	300	I-Surge [™] + - Accessories	82	Needle-holders - Surgery instruments	230
Air Max - Accessories	134	•		Implant Center 2	80	NEWTRON® Booster	102
AIR-N-GO® - Accessories	131	_		Implant Remover kit	242	NEWTRON® P5	101
AIR-N-GO® easy	128	E		Implant Protect tips	105	NEWTRON® P5XS	100
AIR-N-GO® easy - Adapters	130	Elevators - Extraction instruments	213	Impression trays	194	NEWTRON® Range I - Accessories	122
AIR-N-GO® easy - Nozzles	129	Elevators - Implantology instruments	240	Intralift [™] tips	86	NEWTRON® Range II - Accessories	120
AIRHOLY®	253	Elevator - Dr Roos	199	IrriFlex®	294	NEWTRON® Range III - Accessories	118
AIS	30	Elevators - Kopp	214	Irrisafe tips	107	NEWTRON® Range IV - Accessories	116
Alginate mixer	246	Elevators luxators	212	·		· ·	
Amalgam & composite instruments	189	Elevators - Removal blades	212				
Apical Surgery tips	108	EndoCenter - Accessories	152	K		0	
1 3 7 1		Endodontic supports	251	Kite Surf [™] Basic Light	282	Orthodontic instruments	247
_		EndoDual - Accessories	152	Kite Surf [™] Heavy XL	281	ORTHOFAST™	284
В		Endosuccess [™] Apical Surgery tips	109	Kite Surf [™] Light	283	Osteotomes - Angulated concave	235
Bliss® Diagnostic instruments	164	Endosuccess™ Canal Access Prep tips	110	Kite Surf [™] Occlusion	283	Osteotomes - Angulated convex	234
Bliss® Dual Ends instruments	163	Endosuccess™ Retreatment tips	109	Kite Surf™ Putty Soft	280		
Bliss® Endodontic instruments	166	Endosurgery Essential kit	204	Kite Surf [™] Putty Soft XL	280	_	
Bliss® Gracey curettes	162	Endosurgery Instruments	205	Kite Surf [™] Regular	281	P	
Bliss® kits	160	Endosurgery Surgery kit	204	· · · · · · · · · · · · · · · · · · ·		Perfect Margin® Rounded tips	110
Bliss® Mirror handle	167	Endosurgery tips	108			Perio Maintenance tips	106
Bliss® Periodontic instruments	164	Etik™ Collagene	308	M		Perio Precision tips	106
Bliss® Restoration instruments	165	Eugenol Pur	298	Mallet	239	Periodontic tips	105
Bliss® Sickles instruments	162	Examination sets - Diagnostic instruments	182	MiniLED™ - Accessories	143	Periofine tips	104
Bliss® Universal curettes	163	EXPASYL™	274	MiniLED™ Active	139	PerioSoft tips	106
Bone curette	239	EXPASYL™ Exact	274	MiniLED™ - OEM accessories	143	Piezocision [™] tips	90
Bone Surgery tips	84	Extraction tips	87	MiniLED™ - OEM cords	336	PIEZOTOME® - Accessories	82
5 7 1		•		MiniLED™ - OEM module	336	PIEZOTOME® Cube	78
		_		MiniLED™ Ortho 2	141	Pilars instrument	239
C		F		MiniLED™ Standard	142	Pliers - Orthodontic instruments	247
C50	60	Forceps - Adult	216	MiniLED™ Standard - OEM	334	Powders - AIR-N-GO® Classic	135
Cameras - Accessories	68	Forceps - Child	221	MiniLED™ Supercharged	140	Powders - AIR-N-GO® Perio	135
Cameras - Docking stations	66	Forceps - Surgery instruments	229	MiniLED™ Supercharged - OEM	335	PR BOND™	277
Cameras - OEM module	340	Forceps - Syndesmotome	220	Micromirrors CSS	178	PR ETCH™	278
Cameras - OEM linking cables	340	Friljet [™]	307	Micromirrors SS	175	PR SCELL™ Glass Ionomer	277
CAV-Hycal™	276	•		Mirrors - Handles	179	PRALG'X™	285
Cement spatulas	191			Mirrors - Mouth mirrors CSS	178	Primacaïne [™] Adrenaline 1/100 000	306
CHROMALG'X™	284	G		Mirrors - Mouth mirrors SS	172	Primacaïne™ Adrenaline 1/200 000	306
Cimavit™	299	GingiProtect®	190	Mirrors - Photographic & contrastors	176	Probes - Diagnosis instruments	184
Cimavit™ Photo	300	Gingival retraction & burnisher instruments	191	Mirrors - Top range	174	Probes (graduated) - Periodontic instrument	ts 199
Cocoon Hygienist LED - Accessories	149	0		Motors - OEM cords	331	ProphyMax™	132
Conventionnal tips	104			Motors - OEM	330	ProphyMax [™] - Accessories	134
Coolsin™ Plus	276	Н		Motors - OEM Modules	330	Prosthesis instruments	195
Cortisomol™ SP	298	Handpieces - OEM	324	MTA* CAPS™	297	Prosthesis tips	111
Crest Splitting tips	89	HT-Implant - Accessories	92			Protorch 4	253
Crown Extention tips	88	Hemostasyl™	309			PSPIX®2	44
Curettes - Extraction instruments	222	HYCAL™	297			PSPIX®2 - Accessories	45
Curodont™ Repair	288						

Q Quaz - Accessories QUICK'N POST™	150 279
Retractors Retreatment tips Rings - LED - OEM RISKONTROL® Adapters RISKONTROL® Art RISKONTROL® Classic RISKONTROL® Sterile RISKONTROL® Total Protec	237 108 325 262 260 261 261 260
SALVIZOL™ E.D.T.A. Scaler - Periodontic instruments Scaling tips Scalpels Scissors - Surgery instruments Scissors - Implantology instruments Scissors - Goldman Fox Scissors - Metzenbaum Sealite™ Regular SEPTOL™ Aspiration SEPTOL™ Empreinte SEPTOL™ Rotative SEPTOL™ Savon doux SEPTOL™ Savon doux SEPTOL™ Spray SERVOTOME® - Electrodes Sinus Lift tips Sitsalicine™ Surgery tips Softly SOPIX® SOPIX® SOPIX® Plug-in SOPIX® Plug-in SOPRO® 617 SOPROCARE® SP4055 NEWTRON® SP NEWTRON® SP NEWTRON® LED Sterile Dental Needles Sterilization cassettes	296 198 104 231 227 238 226 227 188 299 264 267 266 265 268 269 94 95 85 291 84 148 54 54 54 54 52 53 64 62 320 316 318 310 250
Syndesmotomes - Dr Bernard	211 210

T	
Tip kits	112
Trans'Care - Accessories	149
Trays	251
Tweezers - Diagnostic instruments	183
Tweezers - Implantology instruments	241
Tweezers - Surgery instruments	228
U	
Ultrasonic cleaners	252
U-SENSE	56
U-SENSE HD	56
Ultrasonic files	107
Ultrasonic OEM - Accessories	327
Ultrasonic OEM - Accessories	322
Ultrasonic OEM - Handpieces	324
Ultrasonic OEM - Rings	325
omassine o zim i milgo	020
V	
V	
Vela 170 - Accessories	152
3.0.5	
W	
Wrenches	115
X	
X-MIND® DC	38
X-MIND® DC - Accessories & Spare parts	40
X-MIND® Prime 2 - Spare parts	22
X-MIND® Prime 2 Pan 2D	18
X-MIND® Prime 2 Pan 2D CEPH	19
X-MIND® Prime 2 Pan 3D	20
X-MIND® Prime 2 Pan 3D CEPH	21
X-MIND® Trium - Accessories & Spare parts	28
X-MIND® Trium TLD Pan 3D	26
X-MIND® Trium TLD Pan 3D CEPH	27
X-MIND® Unity	34
X-MIND® Unity - Accessories & Spare parts	36
Xylorolland™ sans vasoconstricteur	307



ACTEON® info Legal information ACTEON® info 354 Legal information 355

PRIMACAÏNE™

adrénaline 1/100 000

1- DENOMINATION OF THE MEDICINAL PRODUCT

PRIMACAINE ADRENALINE 1/100 000, injectable solution for dental

2- QUALITATIVE AND QUANTITATIVE COMPOSITION

Articaïne 60.277 mg in the form of articaine hydrochloride Adrenaline 0.017 mg in the form of adrenaline tartrate for one cartridge of 1.7 ml. Excipient with a known effect: sodium metabisulphite

For the complete list of excipients, see section 6.1.

3- PHARMACEUTICAL FORM Injectable solution for dental use.

4- CLINICAL DATA

4.1 Therapeutic indications

Local or loco-regional anaesthesia in odonto-stomatological practice. This presentation is particularly adapted when procedures require a high ischemia.

4.2 Dose and mode of administration Reserved for adult and child over 4 as this type of anaesthesia is unsuitable before this age.

Dose Adult

The quantity to be injected will be adapted according to the importance of the intervention.

Usually, half to one cartridge for a common procedure.

Do not exceed the dose of 7mg of articaine hydrochloride per kilogram of bodyweight.

Elderly subject

Administer half of the dose indicated for adults.

Pediatric population

Child (over 4)

The quantity to be injected depends on the child's age, weight and the type of procedure performed.

The maximal dose to expect is 5mg of articaine hydrochloride (0.125ml of anaesthetic solution) per kilogram of bodyweight.

The mean dose in mg of articaine hydrochloride that can be administered in a child can be calculated as follow: Child's weight (in kilograms) x 1.33

Mode of administration

LOCAL OR REGIONAL INTRA-ORAL SUBMUCOSAL INJECTION.

Verify the absence of vascular effraction

by repeated aspiration tests, particularly during regional anaesthesia (nerve

The injection rate must not exceed 1ml of solution per minute.

4.3 Contraindications

This medicinal product is contraindicated in the case of hypersensitivity to local anaesthetics or to any of the constituents, and in the following situations:

- · Severe disorders of atrioventricular conduction without a pacemaker.
- Epilepsy not controlled by treatment.
- Porphyria.

This medicine is usually unadvised in association with sibutramine (see section 4.5).

4.4 Special warnings and precautions for use

Special warnings

THIS PRODUCT CONTAINS 1/100 000 ADRENALINE.

Take the risk of local necrosis into account in hypertensive or diabetic

Anaesthesiophagy risks: all kind of bites (lips, cheeks, mucous, tongue); advise patients to avoid the use of chewing gum or eating food as long as the insensibility persists.

Avoid injection into infected and inflamed areas (decreased efficacy of the local anaesthetic).

Sportsmen will be advised that this medicinal product contains an active substance that can cause a positive reaction on anti-doping control tests.

Pediatric population

The use of this product is not recommended in children under the age of 4 years, as this type of anaesthesia is unsuitable before this age.

Precautions for use

The use of this product requires imperatively:

- · to conduct a clinical interview to determine the clinical context, concomitant treatments and the patient's history,
- to perform a test injection of 5 to 10% of the dose in case of allergic risk,
- · to perform the injection slowly and strictly outside of the vessels, verifying by repeated aspirations.
- · to maintain verbal contact with the patient.

Increased surveillance is required in subjects treated with anticoagulants (surveillance of the INR). Due to the presence of adrenaline,

precautions and increased surveillance in case of:

- · all rythm abnormalities, except bradycardia;
- · coronary insufficiency;
- severe arterial hypertension.

The dose of articaine may need to be decreased in case of severe hepatic insufficiency, due to the mainly hepatic metabolism of amide local anaesthetics. The dosage must also be decreased in case of hypoxia, hyperkalaemia or metabolic acidosis.

The simultaneous administration of this anaesthetic with some products (see section 4.5) requires a close monitoring of the patient's clinical and biological

4.5 Interactions with other drugs or other interactions

Association not recommended

Due to the presence of adrenaline: + Sibutramine: Paroxystic hypertension with possibility of rhythm abnormalities (inhibition of the adrenaline or noradrenaline's entrance in the sympathetic

Associations with precautions for

Due to the presence of adrenaline:

+ Halogenated volatile anaesthetics:

Serious ventricular rhythm abnormalities (increase of the cardiac reactivity). Limit the dose, for example; less than 0.1mg of adrenaline in 10 minutes or 0.3mg in one hour in adult.

+ Imipraminic anti-depressors:

Paroxystic hypertension with possibility of rhythm abnormalities (inhibition of the adrenaline or nor-adrenaline's entrance in the sympathetic fibre). Limit the dose, for example: less than 0.1mg of adrenaline in 10 minutes or 0.3mg in one hour in adult.

+ Serotoninergic-noradrenergic anti-depressors (described for minalcipran and venlafaxine):

Paroxystic hypertension with possibility of rhythm abnormalities (inhibition of the adrenaline or nor-adrenaline's entrance in the sympathetic fibre). Limit the dose, for example: less than 0.1mg of adrenaline in 10 minutes or 0.3mg in one hour in adult.

+ Non selective MAOI (iproniazide):

Increase of the adrenaline and noradrenaline's pressive action, more often moderated. Use only under strict medicinal control.

+ "A" Selective MAOI (moclobemide, toloxatone) by extrapolation from the non selective MAOI: Risk of increase of the pressive action. Use only under strict medicinal control.

Associations to take into account

+ Guanethidine: High increase of the blood pressure (hyper reactivity due to the reduction of the sympathetic tonus and/or to the inhibition of the adrenaline or nor-adrenaline's entrance in the sympathetic fibre).

4.6 Fertility, pregnancy and breastfeeding

<u>Pregnancy</u> The studies carried out on animals do

not show any teratogenic effect. Due to the absence of teratogenic effect on animals, a malformative effect on mankind is not expected. Indeed, until today, the substances responsible of malformations on mankind have been

teratogenics on animals during studies carried out on two species. In clinical practice, there are actually not enough relevant facts to estimate

an eventual malformative or foetotoxic effect of the articaine when administered during pregnancy.

Consequently, the use of articaine can be prescribed for odonto-stomatology indications during pregnancy, only if necessary.

Breastfeeding

Like other local anaesthetics, articaine diffuses into breast milk in very small quantities: however, breastfeeding can be continued following the anaesthetic procedure.

4.7 Effects on ability to drive and use machines

PRIMACAINE ADRENALINE

1/100 000 has a moderate influence on the ability to drive and use machines.

4.8 Side effects

Like with all the anaesthetics used in odonto-stomatology, lipothymies can happen.

This product contains sodium metabisulphite, which can involve or worsen anaphylactic reactions and bronchospasms.

In the case of overdose or in certain predisposed patients, the following clinical signs may be observed:

• on the central nervous system: nervousness, agitation, yawning, tremor, apprehension, nystagmus, logorrhoea, headache, nausea, ringing in the ears. In the presence of these warning signs, the patient must be asked to hyperventilate, and attentive surveillance is required to prevent

possible deterioration with seizures followed by CNS depression.

- · on the respiratory system: tachypnoea then bradypnoea, possibly leading to apnoea
- on the cardiovascular system: tachycardia, bradycardia, cardiovascular depression with arterial hypotension, possibly leading to collapse, arrhythmias (premature ventricular complexes, ventricular fibrillation), disorders of conduction (atrioventricular block).

These cardiac manifestations can lead to cardiac arrest.

Reporting of suspected side effects

The reporting of suspected side effects after approval of the medicinal product is important. It allows continuous monitoring of the benefit/risk ratio of the medicinal product.

Health professionals declare any suspected side effects through the national reporting system.

4.9 Overdose

Toxic reactions, reflecting overdose of local anaesthetic, can occur in two situations: either immediately, due to relative overdose resulting from delayed, corresponding to true overdose hydrochloride acid, sodium hydroxide, due to the use of an excessive quantity of anaesthetic.

Action in case of overdose

As soon as warning signs are observed, ask the patient to hyperventilate, place the patient in the supine position, when necessary. In the case of clonic seizures, oxygenation injection of a benzodiazepine.

Treatment may require intubation with assisted ventilation.

5- PHARMACOLOGICAL **PROPERTIES**

5.1 Pharmacodynamic properties Pharmacotherapeutic class: LOCAL ANAESTHETICS.

ATC Code: N01BB58

Mechanism of action

Articaine hydrochloride is an amide local anaesthetic, which blocks propagation of the nerve impulse along the nerve fibre at the site of injection.

The addition of adrenaline (diluted at 1/100 000) to the solution of articaine delays the passage of the articaine into the systemic circulation and maintains an active tissue concentration, allowing to obtain a little hemorrhagic operative

Anaesthesia is obtained within 2 to 3

minutes. The duration of anaesthesia allowing the surgical procedure is about 60 minutes. It is 2 to 3 times shorter for pulpar anaesthesia

5.2 Pharmacokinetic properties **Distribution**

When injected into the oral mucosa, articaine reaches its peak blood concentration about 30 minutes after injection.

Elimination

The mean elimination half-life of articaine hydrochloride is about 110 minutes.

Articaine hydrochloride is mainly metabolised in the liver; 5 to 10% of the dose are eliminated under unchanged form in the urine.

5.3 Preclinical safety data

Studies carried out on animals have demonstrated the good tolerance of articaine.

Like other amide local anaesthetics, high doses of the active substance can induce toxic reactions on the central nervous system and/or on the cardiovascular system (see section 4.8).

6- PHARMACEUTICAL DATA

6.1 List of excipients

accidental intravenous injection, or more Sodium chloride, sodium metabisulphite. water for injections.

6.2 Incompatibilities

In the absence of compatibility studies. this medicinal product should not be mixed with other medicinal products.

6.3 Shelf life

Before opening: 2 years.

After opening: the product must be used immediately.

6.4 Special storage precautions Store at a temperature not exceeding

+ 25°C. Store cartridges in the external

packaging, away from light. 6.5 Nature and content of external

packing

1.7ml in cartridge

(type I colourless glass) with a stopper (bromobutyl) and capsule (aluminium) with joint (bromobutyl). Box of 50.

6.6 Special precautions for disposal and handling

Like for all cartridges, the diaphragm will be disinfected just before use. It will be carefully plugged:

- · either with ethyl alcohol at 70%,
- or with pure isopropyl alcohol at 90% for pharmaceutical use.

The cartridges must never be plunged in

ACTEON® info Legal information ACTEON® info 356 Legal information 357

any solution.

Do not mix the injectable solution with other products in the same syringe. Any opened cartridge of anaesthetic solution must not be re-used.

7- HOLDER OF THE MARKETING **AUTHORIZATION**

PRODUITS DENTAIRES PIERRE **ROLLAND**

ZI du Phare - 17 avenue Gustave Eiffel -33700 MERIGNAC

8- FRENCH REGISTRATION ID NUMBER

CIP 34009 564 696 5 9: 1.7ml in cartridge (glass) with a stopper (bromobutyl); box of 50.

9- DATE OF FIRST AUTHORIZATION/OF RENEWAL OF THE AUTHORIZATION IN

FRANCE Date of first authorization:

24th December 2002 Date of last renewal: 24th December 2012

10- DATE OF TEXT UP-DATING IN FRANCE

24th January 2019

CONDITIONS OF PRESCRIPTION AND DELIVERY IN FRANCE

List I.

Medicinal product reserved for professional use according to article R.5121-80 of the French public health code.

PRIMACAÏNE™

adrénaline 1/200 000

1- DENOMINATION OF THE MEDICINAL PRODUCT

PRIMACAINE ADRENALINE 1/200 000, injectable solution for dental

2- QUALITATIVE AND QUANTITATIVE COMPOSITION

Articaïne 60.277 mg in the form of articaine hydrochloride Adrenaline 0.0085 mg in the form of adrenaline tartrate for one cartridge of 1.7 ml.

Excipient with a known effect: sodium metabisulphite

For the complete list of excipients, see section 6.1.

3- PHARMACEUTICAL FORM Injectable solution for dental use.

4- CLINICAL DATA

4.1 Therapeutic indications

Local or loco-regional anaesthesia in odonto-stomatological practice.

4.2 Dose and mode of administration Reserved for adult and child over 4 as

this type of anaesthesia is unsuitable before this age.

Dose Adult

The quantity to be injected will be adapted according to the importance of the intervention.

Usually, half to one cartridge for a common procedure.

Do not exceed the dose of 7mg of articaine hydrochloride per kilogram of bodyweight.

Elderly subject

Administer half of the dose indicated for adults

Pediatric population Child (over 4)

The quantity to be injected depends on the child's age, weight and the type of procedure performed.

The maximal dose to expect is 5mg of articaine hydrochloride (0.125ml of anaesthetic solution) per kilogram of bodyweight.

The mean dose in mg of articaine hydrochloride that can be administered in a child can be calculated as follow: Child's weight (in kilograms) x 1.33

Mode of administration

LOCAL OR REGIONAL INTRA-ORAL SUBMUCOSAL INJECTION.

Verify the absence of vascular effraction by repeated aspiration tests, particularly during regional anaesthesia (nerve blocks).

The injection rate must not exceed 1ml of solution per minute.

4.3 Contraindications

This medicinal product is contraindicated in the case of hypersensitivity to local anaesthetics or to any of the constituents, and in the following situations:

- · Severe disorders of atrioventricular conduction without a pacemaker.
- Epilepsy not controlled by treatment
- · Porphyria.

This medicine is usually unadvised in association with sibutramine (see section 4.5).

4.4 Special warnings and precautions for use

Special warnings

THIS PRODUCT CONTAINS 1/200 000 ADRENALINE.

Take the risk of local necrosis into account in hypertensive or diabetic subjects.

Anaesthesiophagy risks: all kind of bites (lips, cheeks, mucous, tongue); advise patients to avoid the use of chewing gum or eating food as long as the insensibility persists.

Avoid injection into infected and inflamed areas (decreased efficacy of the local anaesthetic).

Sportsmen will be advised that this medicinal product contains an active substance that can cause a positive reaction on anti-doping control tests.

Pediatric population

The use of this product is not recommended in children under the age of 4 years, as this type of anaesthesia is unsuitable before this age.

Precautions for use

The use of this product requires imperatively:

- · to conduct a clinical interview to determine the clinical context. concomitant treatments and the patient's history,
- to perform a test injection of 5 to 10% of the dose in case of allergic risk.
- · to perform the injection slowly and strictly outside of the vessels, verifying by repeated aspirations,
- · to maintain verbal contact with the patient

Increased surveillance is required in subjects treated with anticoagulants (surveillance of the INR). Due to the presence of adrenaline, precautions and increased surveillance in case of:

· all rythm abnormalities, except

bradvcardia:

- · coronary insufficiency;
- · severe arterial hypertension.

The dose of articaine may need to be decreased in case of severe hepatic insufficiency, due to the mainly hepatic metabolism of amide local anaesthetics. The dosage must also be decreased in case of hypoxia, hyperkalaemia or metabolic acidosis

The simultaneous administration of this anaesthetic with some products (see section 4.5) requires a close monitoring of the patient's clinical and biological

4.5 Interactions with other drugs or other interactions

Associations not recommended Due to the presence of adrenaline:

+ Sibutramine: Paroxystic hypertension with possibility of rhythm abnormalities (inhibition of the adrenaline or noradrenaline's entrance in the sympathetic

Association with precautions for use Due to the presence of adrenaline:

+ Halogenated volatile anaesthetics: Serious ventricular rhythm abnormalities (increase of the cardiac reactivity). Limit the dose, for example; less than 0.1mg of adrenaline in 10 minutes or 0.3mg in

+ Imipraminic anti-depressors:

one hour in adult.

Paroxystic hypertension with possibility of rhythm abnormalities (inhibition of the adrenaline or nor-adrenaline's entrance in the sympathetic fibre).

Limit the dose, for example: less than 0.1mg of adrenaline in 10 minutes or 0.3mg in one hour in adult.

+ Serotoninergic-noradrenergic anti-depressors (described for minalcipran and venlafaxine):

Paroxystic hypertension with possibility of rhythm abnormalities (inhibition of the adrenaline or nor-adrenaline's entrance in the sympathetic fibre). Limit the dose, for example: less than 0.1mg of adrenaline in 10 minutes or 0.3mg in one hour in adult.

- + Non selective MAOI (iproniazide): Increase of the adrenaline and noradrenaline's pressive action, more often moderated. Use only under strict medicinal control.
- + "A" Selective MAOI (moclobemide, toloxatone) by extrapolation from the non selective MAOI: Risk of increase of the pressive action. Use only under strict medicinal control.

Associations to take into account

+ Guanethidine: High increase of the blood pressure (hyper reactivity due to the reduction of the sympathetic tonus and/or to the inhibition of the adrenaline or nor-adrenaline's entrance in the sympathetic fibre).

4.6 Fertility, pregnancy and breastfeeding Pregnancy

The studies carried out on animals do not show any teratogenic effect.

Due to the absence of teratogenic effect on animals, a malformative effect on mankind is not expected. Indeed, until today, the substances responsible of malformations on mankind have been teratogenics on animals during studies carried out on two species.

In clinical practice, there are actually not enough relevant facts to estimate an eventual malformative or foetotoxic effect of the articaine when administered during pregnancy.

Consequently, the use of articaine can be prescribed for odonto-stomatology indications during pregnancy, only if necessary.

Breastfeeding

Like other local anaesthetics, articaine diffuses into breast milk in very small quantities: however, breastfeeding can be continued following the anaesthetic procedure.

4.7 Effects on ability to drive and use machines

PRIMACAINE ADRENALINE 1/200 000 has a moderate influence on the ability to drive and use machines. 4.8 Side effects

Like with all the anaesthetics used in odonto-stomatology, lipothymies can

This product contains sodium metabisulphite, which can involve or worsen anaphylactic reactions and bronchospasms.

In the case of overdose or in certain predisposed patients, the following clinical signs may be observed:

- on the central nervous system: nervousness, agitation, yawning, tremor, apprehension, nystagmus, logorrhoea, headache, nausea, ringing in the ears. In the presence of these warning signs, the patient must be asked to hyperventilate, and attentive surveillance is required to prevent possible deterioration with seizures followed by CNS depression.
- on the respiratory system: tachypnoea, then bradypnoea, possibly leading to

apnoea.

· on the cardiovascular system: tachycardia, bradycardia, cardiovascular depression with arterial hypotension, possibly leading to collapse, arrhythmias (premature ventricular complexes, ventricular fibrillation), disorders of conduction (atrioventricular block).

These cardiac manifestations can lead to cardiac arrest.

Reporting of suspected side effects

The reporting of suspected side effects after approval of the medicinal product is important. It allows continuous monitoring of the benefit/risk ratio of the medicinal product.

Health professionals declare any suspected side effects through the national reporting system.

4.9 Overdose

Toxic reactions, reflecting overdose of local anaesthetic, can occur in two situations: either immediately, due to relative overdose resulting from accidental intravenous injection, or more delayed, corresponding to true overdose due to the use of an excessive quantity of anaesthetic.

Action in case of overdose

As soon as warning signs are observed, ask the patient to hyperventilate, place the patient in the supine position, when necessary. In the case of clonic seizures, oxygenation injection of a benzodiazepine.

Treatment may require intubation with assisted ventilation.

5- PHARMACOLOGICAL **PROPERTIES**

5.1 Pharmacodynamic properties Pharmacotherapeutic class: LOCAL **ANAESTHETICS**

ATC Code: N01BB58

Mechanism of action

Articaine hydrochloride is an amide local anaesthetic, which blocks propagation of the nerve impulse along the nerve fibre at the site of injection.

The addition of adrenaline (diluted at 1/200 000) to the solution of articaine delays the passage of the articaine into the systemic circulation and maintains an active tissue concentration, allowing to obtain a little hemorrhagic operative

ACTEON® info Legal information ACTEON® info 358 Legal information 359

Anaesthesia is obtained within 2 to 3 minutes. The duration of anaesthesia allowing the surgical procedure is about Like for all cartridges, the diaphragm will 60 minutes.

It is 2 to 3 times shorter for pulpar anaesthesia.

5.2 Pharmacokinetic properties Distribution

When injected into the oral mucosa, articaine reaches its peak blood concentration about 30 minutes after injection.

Elimination

The mean elimination half-life of articaine hydrochloride is about 110 minutes.

Articaine hydrochloride is mainly metabolised in the liver; 5 to 10% of the dose are eliminated under unchanged form in the urine.

5.3 Preclinical safety data

Studies carried out on animals have demonstrated the good tolerance of articaine. Like other amide local anaesthetics, high doses of the active substance can induce toxic reactions on the central nervous system and/or on the cardiovascular system (see section

6- PHARMACEUTICAL DATA 6.1 List of excipients

Sodium chloride, sodium metabisulphite, Date of last renewal: hydrochloride acid, sodium hydroxide, water for injections.

6.2 Incompatibilities

In the absence of compatibility studies, this medicinal product should not be mixed with other medicinal products.

6.3 Shelf life

Before opening: 2 years. After opening: the product must be used immediately.

6.4 Special storage precautions

Store at a temperature not exceeding + 25°C.

Store cartridges in the external packaging, away from light.

6.5 Nature and content of external packing

1.7ml in cartridge (type I colourless glass) with a stopper (bromobutyl) and capsule (aluminium) with joint (bromobutyl). Box of 50.

6.6 Special precautions for disposal and handling

be disinfected just before use. It will be carefully plugged:

• either with ethyl alcohol at 70%,

• or with pure isopropyl alcohol at 90% for pharmaceutical use.

The cartridges must never be plunged in any solution.

Do not mix the injectable solution with other products in the same syringe. Any opened cartridge of anaesthetic solution must not be re-used.

7- HOLDER OF THE MARKETING **AUTHORIZATION**

PRODUITS DENTAIRES PIERRE ROLLAND

ZI du Phare - 17 avenue Gustave Eiffel 33700 MERIGNAC

8- FRENCH REGISTRATION ID NUMBER

CIP 34009 564 697 1 0: 1.7ml in cartridge (glass) with a stopper (bromobutyl): box of 50.

9- DATE OF FIRST AUTHORIZATION/OF RENEWAL OF THE AUTHORIZATION IN

FRANCE Date of first authorization: 24th December 2002

24th December 2012

10- DATE OF TEXT UP-DATING IN **FRANCE**

12th February 2019

CONDITIONS OF PRESCRIPTION AND DELIVERY IN FRANCE

Medicinal product reserved for professional use according to article R.5121-80 of the French public health

XYLOROLLAND™

sans vasocontricteur 1- DENOMINATION OF THE MEDICINAL PRODUCT

XYLOROLLAND SANS VASOCONSTRICTEUR, injectable solution for dental use.

2- QUALITATIVE AND QUANTITATIVE COMPOSITION

Lidocaine hydrochloride 36,00000mg

for one cartridge containing 1.8ml. The sodium metabisulphite content. expressed as sulphur anhydride, is 1.8mg per ampoule.

Excipient with a known effect: sodium metabisulphite

For the complete list of excipients, see section 6.1.

3- PHARMACEUTICAL FORM

Injectable solution for dental use.

4- CLINICAL DATA

4.1 Therapeutic indications

Local or loco-regional anaesthesia in odonto-stomatological practice. This preparation is particularly used when the administration of a vasoconstrictor is inadvisable

4.2 Dose and mode of administration

Reserved for adult and child over 4 as this type of anaesthesia is unsuitable before this age.

<u>Dose</u> Adult

The quantity to be injected will be adapted according to the importance of the intervention

Do not exceed the dose of 300mg of lidocaine hydrochloride per session.

Elderly subject

Administer half of the dose indicated for adults.

Pediatric population Child (over 4)

The quantity to be injected depends on the child's age, weight and the type of procedure performed.

The maximum dose to predict is 20 to 30mg of lidocaine hydrochloride per session.

Do not exceed 2.2mg of lidocaine hydrochloride per kilogram of body weiaht.

Mode of administration

LOCAL OR REGIONAL INTRA-ORAL SUBMUCOSAL INJECTION. Verify the absence of vascular effraction by repeated aspiration tests, particularly

during regional anaesthesia (nerve blocks). The injection rate must not exceed 1ml of solution per minute.

4.3 Contraindications

This medicinal product is contraindicated in the case of hypersensitivity to local anaesthetics or to any of the constituents, and in the following situations:

- · Severe disorders of atrioventricular conduction without a pacemaker.
- Epilepsy not controlled by treatment
- · Intermittent acute porphyria.

4.4 Special warnings and precautions for use

Special warnings

Anaesthesiophagy risks: all kind of bites (lips, cheeks, mucous, tongue); advise patients to avoid the use of chewing gum or eating food as long as the insensibility persists.

Avoid injection into infected and inflamed areas (decreased efficacy of the local anaesthetic).

Sportsmen will be advised that this medicinal product contains an active substance that can cause a positive reaction on anti-doping control tests.

Pediatric population

The use of this product is not recommended in children under the age of 4 years, as this type of anaesthesia is unsuitable before this age.

Precautions for use

The use of this product requires imperatively:

- · to conduct a clinical interview to determine the clinical context. concomitant treatments and the patient's history;
- to perform a test injection of 5 to 10% of the dose in case of allergic risk,
- · to perform the injection slowly and strictly outside of the vessels, verifying by repeated aspirations,
- · to maintain verbal contact with the patient.

Increased surveillance is required in subjects treated with anticoagulants (surveillance of the INR).

Doses of lidocaine may need to be decreased in the case of severe hepatic insufficiency, due to the mainly hepatic metabolism of amide local anaesthetics. The dosage must also be decreased in the case of hypoxia, hyperkalaemia or metabolic acidosis.

4.5 Interactions with other drugs or other interactions

Not applicable.

4.6 Fertility, pregnancy and breastfeeding Pregnancy

No reliable animal teratogenesis data are available.

In clinical practice, analysis of a large number of pregnancies exposed to lidocaine did not reveal any particular foetotoxic or malformative effect for lidocaine. However, only epidemiological studies can confirm the absence of risk. Consequently, the use of lidocaine can be prescribed for odonto-stomatology indications during pregnancy, only if necessary.

Breastfeeding

Like other local anaesthetics, lidocaine diffuses into breast milk in very small quantities; however, breastfeeding can be continued following the anaesthetic procedure.

4.7 Effects on ability to drive and use machines

XYLOROLLAND SANS

VASOCONSTRICTEUR has a moderate influence on the ability to drive and use machines

4.8 Side effects

Due to the presence of sodium metabisulphite, risk of allergic reactions, as well as anaphylactic reactions and bronchospasms.

Like with all the anaesthetics used in odonto-stomatology, lipothymies can happen.

In the case of overdose or in certain predisposed patients, the following clinical signs may be observed:

- on the central nervous system: nervousness, agitation, yawning, tremor, apprehension, nystagmus, logorrhoea, headache, nausea, ringing in the ears. In the presence of these warning signs, the patient must be asked to hyperventilate, and attentive surveillance is required to prevent possible deterioration with seizures followed by CNS depression.
- · on the respiratory system: tachypnoea, then bradypnoea, possibly leading to apnoea.
- on the cardiovascular system: tachycardia, bradycardia, cardiovascular depression with arterial hypotension, possibly leading to collapse, arrhythmias (premature ventricular complexes, ventricular fibrillation), disorders of conduction (atrioventricular block).

These cardiac manifestations can lead to cardiac arrest.

Reporting of suspected side effects

The reporting of suspected side effects after approval of the medicinal product

is important. It allows continuous monitoring of the benefit/risk ratio of the medicinal product. Health professionals declare any suspected side effects through the national reporting system.

4.9 Overdose

Toxic reactions, reflecting overdose of local anaesthetic, can occur in two situations: either immediately, due to relative overdose resulting from accidental intravenous injection, or more delayed, corresponding to true overdose due to the use of an excessive quantity of anaesthetic.

Action in case of overdose

As soon as warning signs are observed, ask the patient to hyperventilate, place the patient in the supine position, when necessary. In the case of clonic seizures, oxygenation injection of a benzodiazepine.

Treatment may require intubation with assisted ventilation.

5- PHARMACOLOGICAL **PROPERTIES**

5.1 Pharmacodynamic properties Pharmacotherapeutic class: LOCAL ANAESTHETICS.

ATC Code: N01BB02

Mechanism of action

Lidocaine hydrochloride is an aminoamide local anaesthetic, which blocks propagation of the nerve impulse along the nerve fibre at the site of injection. Anaesthesia is obtained within 2 to 3 minutes. The duration of anaesthesia allowing the surgical procedure is about 90 to 120 minutes and 5 to 10 minutes on the pulp.

5.2 Pharmacokinetic properties Distribution

When injected into the oral mucosa, lidocaine reaches a peak blood concentration about 10 to 15 minutes after injection.

Elimination

The mean elimination half-life of lidocaine hydrochloride is about 90 minutes. Lidocaine hydrochloride is mainly metabolised in the liver; 5 to 10% of the dose are eliminated under unchanged form in the urine.

5.3 Preclinical safety data

Studies carried out on animals have demonstrated the good tolerance of lidocaine. Like other amide local anaesthetics, high doses of the active substance can induce toxic reactions on the central nervous system and/or on the cardiovascular system (see section 4.8).

Legal information ACTEON® info 360

6- PHARMACEUTICAL DATA

6.1 List of excipients

Sodium chloride, sodium metabisulphite, sodium hydroxide, water for injections.

Inertizing gas: nitrogen

6.2 Incompatibilities

In the absence of compatibility studies, this medicinal product should not be mixed with other medicinal products.

6.3 Shelf life

Before opening: 3 years.

After opening: the product must be used immediately.

6.4 Special storage precautions

Store at a temperature

below +25°C and away from light.

6.5 Nature and content of external packing

1.8ml in cartridge (type I colourless glass) with a stopper (bromobutyl) and capsule (aluminium) with joint (bromobutyl). Box of 50.

6.6 Special precautions for disposal and handling

Like for all cartridges, the diaphragm will be disinfected just before use. It will be carefully plugged:

- either with ethyl alcohol at 70%,
- or with pure isopropyl alcohol at 90% for pharmaceutical use.

The cartridges must never be plunged in any solution.

Do not mix the injectable solution with other products in the same syringe. Any opened cartridge of anaesthetic solution must not be re-used.

7- HOLDER OF THE MARKETING AUTHORIZATION

PRODUITS DENTAIRES PIERRE ROLLAND

ZI du Phare - 17 avenue Gustave Eiffel - 33700 MERIGNAC

8- FRENCH REGISTRATION ID NUMBER

CIP 34009 500 219 1 4: 1.8ml in cartridge (glass) with a stopper (bromobutyl); box of 50.

9- DATE OF FIRST AUTHORIZATION/OF RENEWAL OF AUTHORIZATION IN FRANCE

Date of first authorization: 18th September 1997

Date of last renewal:

18th September 2007

10- DATE OF TEXT UP-DATING IN FRANCE

19th February 2019

CONDITIONS OF PRESCRIPTION AND DELIVERY IN FRANCE

List II

Medicinal product reserved for professional use according to article R.5121-80 of the French public health code.





17 avenue Gustave Eiffel ZI du Phare 33700 MERIGNAC France

Tel: +33 (0) 556 340 607 Fax: +33 (0) 556 349 292 info@acteongroup.com

Follow-us



Non contractual document -

Copyright © 2024 ACTEON®. All rights reserved. No information or part of this document may be reproduced or disclosed in any format without the prior authorisation of ACTEON®.

For professional dental use only.

Read the instructions in the notice carefully before use. All information that is essential to ensure correct use of these devices is included in the user manual or the summary of the product characteristics available on www.acteongroup.com.

Updated on: February 2024